

PROPOSED OFFICE PARTITIONING AND REFURBISHMENT WORKS TO CREATEOFFICE SPACE ON 3RD AND 4TH FLOORS AT KWFT CENTRE - NAIROBI

TENDER NO.: NMC/OT/002/2023-2024

TENDER DOCUMENTS

CLIENT

MANAGING DIRECTOR/CEO

NATIONAL MINING CORPORATION (NMC) WORKS BUILDING 2ND FLOOR, NGONG ROAD, NAIROBI P. O. BOX 30009-00100 NAIROBI

PROJECT MANAGER

REGIONAL WORKS OFFICER

STATE DEPARTMENT FOR PUBLIC WORKS, MINISTRY OF LANDS, PUBLIC WORKS, HOUSING & URBAN DEVELOPMENT P.O BOX $42267-00100\,$

NAIROBI

ARCHITECT

REGIONAL ARCHITECT

STATE DEPARTMENT FOR PUBLIC WORKS, MINISTRY OF LANDS, PUBLIC WORKS, HOUSING & URBAN DEVELOPMENT P.O BOX 42267 – 00100

NAIROBI

QUANTITY SURVEYOR

REGIONAL QUANTITY SURVEYOR

STATE DEPARTMENT FOR PUBLIC WORKS, MINISTRY OF LANDS, PUBLIC WORKS, HOUSING & URBAN DEVELOPMENT P.O BOX 42267 – 00100

NAIROBI

ELECTRICAL ENGINEER

REGIONAL ENGINEER (ELECTRICAL) STATE DEPARTMENT FOR PUBLIC WORKS, MINISTRY OF LANDS, PUBLIC WORKS, HOUSING & URBAN DEVELOPMENT P.O BOX 42267 – 00100

NAIROBI

MECHANICAL ENGINEER

REGIONAL ENGINEER (MECHANICAL (BS)) STATE DEPARTMENT FOR PUBLIC WORKS, MINISTRY OF LANDS, PUBLIC WORKS, HOUSING & URBAN DEVELOPMENT P.O BOX 42267 – 00100

NAIROBI

TABLE OF CONTENTS

SECT	TION I - INSTRUCTIONS TO TENDERERS	1
A G	GENERAL PROVISIONS	1
1.0	Scope of tender	
2.0	Fraud and corruption	
3.0	Eligible tenderers	
4.0	Eligible goods, equipment, and services	
5.0	Tenderer's responsibilities	
В. С	CONTENTS OF TENDER DOCUMENTS	4
6.0	Sections of Tender Document	4
7.0	Clarification of Tender Document, Site Visit, Pre-tender Meeting	
8.0	Amendment of Tender Documents	
C. P	REPARATION OF TENDERS	
9.0	Cost of tendering	5
10.0	Language of Tender	
11.0	Documents Comprising the Tender	
12.0	Form of Tender and Schedules.	
13.0	Alternative Tenders	
14.0	Tender Prices and Discounts	
15.0	Currencies of Tender and Payment	
16.0	Documents Comprising the Technical Proposal	
17.0	Documents Establishing the Eligibility and Qualifications of the Tenderer	
18.0	Period of Validity of Tenders	
19.0	Tender Security	
20.0	Format and Signing of Tender	9
D. SU	UBMISSION AND OPENING OF TENDERS	9
21.0	Sealing and Marking of Tenders	9
22.0	Deadline for Submission of Tenders	10
23.0	Late Tenders	10
24.0	Withdrawal, Substitution, and Modification of Tenders	10
25.0	Tender Opening	10
E. E	VALUATION AND COMPARISON OF TENDERS	11
26.0	Confidentiality	
27.0	Clarification of Tenders	
28.0	Deviations, Reservations and Omissions	
29.0	Determination of Responsiveness	
30.0	Non-material Non-conformities	
31.0	Arithmetical Errors	
33.0	Margin of Preference and Reservations	
34.0	Nominated Subcontractors	
35.0	Evaluation of Tenders	13
36.0	Comparison of tenders	
37.0	Abnormally low tenders and abnormally high tenders	14
Ahno	ormally Low Tenders	14

Abnor	mally high tenders	
38.0	Unbalanced and/or front-loaded tenders	15
39.0	Qualifications of the tenderer	15
40.0	Lowest evaluated tender	
41.0	Procuring entity's right to accept any tender, and to reject any or all tenders	
F. AV	VARD OF CONTRACT	16
42.0	Award criteria	16
43.0	Notice of intention to enter into a contract	
44.0	Standstill Period	
44.0	Standstill Period	16
45.0	Debriefing By The Procuring Entity	16
46.0	Letter of Award	
47.0	Signing of Contract	
48.0	Performance Security	
49.0	Publication of Procurement Contract	
50.0	Procurement related Complaint	17
SECT	ION II - TENDER DATA SHEET(TDS)	18
SECT	ION III - EVALUATION AND QUALIFICATION CRITERIA	22
1.	General Provisions	
2.	Preliminary examination for Determination of Responsiveness	22
3.	Tender Evaluation	
4.	Multiple Contracts	22
5.	Alternative Tenders	
6.	Margin of Preference	23
7.	Post qualification and Contract ward	
8.	QUALIFICATION FORM	
SECT	ION IV -TENDERING FORMS	28
1.	FOREIGN TENDERERS40% RULE	
2.	Form EQU: EQUIPMENT	
3.	FORM PER - 1	
4.	FORM PER - 2	
5.	TENDERERS QUALIFICATIONWITHOUTPRE-QUALIFICATION	
ОТП	ER FORMS	
OTH	ER FORMS	43
1.	FORM OF TENDER	43
	a) TENDERER'S ELIGIBILITY- CONFIDENTIALBUSINESS QUESTIONNAIRE	46
	b) CERTIFICATE OF INDEPENDENTTENDERDETERMINATION	
	c) SELF-DECLARATION FORM - SELF DECLARATION OFTHETENDERER	51
	d) APPENDIX 1 - FRAUD AND CORRUPTION	
2.	FORM OF TENDER SECURITY - DEMANDBANKGUARANTEE	56
3.	FORM OF TENDER SECURITY (TENDER BOND)	
3. 4.	FORM OF TENDER SECURING DECLARATION	
5.	APPENDIX TO TENDER	
SECT	ION V – BILLS OF QUANTITIES	60
1.	PREAMBLES	
2.	Bill No. 1 – Preliminary Items	
3	Rill No. 2: Work items	38

4. Bill No. 3: Schedule of Daywork Rates - Labour	69
5. Bill No. 3: Schedule of Daywork Rates - Materials	
6. Bill No. 3: Schedule of Daywork Rates - Contractor's Equipment	
7. Bill No. 3: Daywork Summary	
8. Bill No. 4: Provisional Sums	
9. GRAND SUMMARY	
SECTION VI - SPECIFICATIONS	
SECTION VII - DRAWINGS	
SECTION VIII - GENERAL CONDITIONS OF CONTRACT (GCC)	
1. General Provisions	
The Procuring Entity	
3. The Engineer4. The Contractor	
5. Nominated Subcontractors	
6. Staff and Labor	
7. Plant, Materials and Workmanship	
8. Commencement, Delays and Suspension	
9. Tests on Completion	
10. Procuring Entity's Taking Over	100
11. Defects Liability	102
12. Measurement and Evaluation	104
13. Variations and Adjustments	
14. Contract Price and Payment	
15. Termination by Procuring Entity	
16. Suspension and Termination by Contractor	
17. Risk and Responsibility	
18. Insurance	
19. Force Majeure	
20. Settlement of Claims and Disputes	126
Section IX - Special Conditions of Contract	130
SECTION X - CONTRACT FORMS	132
FORM No. 1 - NOTIFICATION OF INTENTION TOAWARD	133
FORM No. 2 - NOTIFICATION OF AWARD - LETTER OF ACCEPTANCE	135
FORM No. 3 – CONTRACT AGREEMENT	136
FORM No. 4 - PERFORMANCE SECURITY [Option 1 - Unconditional Demand Bank Guarantee	e] 137
FORM No. 5- PERFORMANCE SECURITY [Option 2 – Performance Bond]	138
FORM No. 6 – ADVANCE PAYMENT SECURITY	140
FORM No. 7 – RETENTION MONEY SECURITY	141

INVITATION TO TENDER

PROCURING ENTITY: MANAGING DIRECTOR/CEO

NATIONAL MINING CORPORATION (NMC)

WORKS BUILDING 2ND FLOOR,

NGONG ROAD, NAIROBI P. O. BOX 30009-00100

NAIROBI

CONTRACT NAME AND DESCRIPTION: **PROPOSED OFFICE PARTITIONING AND REFURBISHMENT WORKS TO CREATE OFFICE SPACE ON 3RD AND 4TH FLOORS AT KWFT CENTRE - NAIROBI**

TENDER NO. NMC/OT/002/2023-2024

The National Mining Corporation invites sealed tenders for the: **PROPOSED OFFICE PARTITIONING AND REFURBISHMENT WORKS TO CREATE OFFICE SPACE ON 3RD AND 4TH FLOORS AT KWFT CENTRE - NAIROBI**

- 1. Tendering will be conducted under open competitive method (National) using a standardized tenderdocument. Tendering is open to all qualified and interested Tenderers.
- 2. Qualified and interested tenderers may obtain further information and inspect the Tender Documents duringoffice hours [0800 to 1700 hours] at the address given below.
- 3. A complete set of tender documents may be purchased or obtained by interested tenders upon payment of anon- refundable fees of (KSh.1,000.00) in cash or Banker's Cheque and payable to the address given below. Tender documents may be obtained electronically from the Website(s) http://www.nmckenya.go.ke. And or GoK's public procurement information portal, https://tenders.go.ke as from 28th November 2023. Tender documents obtained electronically will be free of charge.
- 4. Tender documents may be viewed and downloaded for free from the websites (http://www.nmckenya.go.ke, and or GoK's public procurement information portal, https://tenders.go.ke as from 28th November 2023. Tenderers who download the tender document must forward their particulars immediately to tenders@nmckenya.go.ke or md@nmckenya.go.ke for communication of any clarification(s) and addendum (s) during the tendering process.
- 5. Tenders shall be quoted be in Kenya Shillings and shall include all taxes. Tenders shall remain valid for **156days** from the date of opening of tenders.
- 6. A Tender Security (Bid Bond) of KShs. 1,000,000.00 must accompany all Tenders
- 7. The Tenderer shall chronologically serialize all pages of the tender documents submitted.
- **8.** Completed tenders must be delivered to the address below on or before (*As indicated in the advertisement*). Electronic Tenders will not be permitted.
- 9. MANDATORY Pre-tender site visit / conference shall be undertaken on 04th of December, 2023 from 10.00a.m to 12.00 p.m. The venue shall be at KWFT CENTRE 3RD FLOOR WING B OFF KIAMBERE ROAD. Site visit certificate shall be issued to ALL bidders who chose to attend by the Employer's Representative.
- 10. Tenders will be opened immediately after the deadline date and time specified above or any dead line date and time specified later. Tenders will be publicly opened in the presence of the Tenderers' designated representatives who choose to attend at the address below.
- 11. Late tenders will be rejected.

12. The addresses referred to above are:

A. Address for obtaining further information, purchasing tender documents and for hand courier delivery to an office or Tender Box add Physical Address

MANAGING DIRECTOR/CEO
NATIONAL MINING CORPORATION (NMC)
WORKS BUILDING 2ND FLOOR,
NGONG ROAD, NAIROBI
P. O. BOX 30009-00100 NAIROBI

TELEPHONE: 02-3341133/0729355216

E-mail: tenders@nmckenya.go.ke .or. md@nmckenya.go.ke

B. Address for Submission of Tenders.

PHYSICAL ADDRESS
MANAGING DIRECTOR/CEO
NATIONAL MINING CORPORATION (NMC)
WORKS BUILDING 2ND FLOOR,
NGONG ROAD, NAIROBI
P. O. BOX 30009-00100 NAIROBI

TELEPHONE: 02-3341133/0729355216

E-mail: tenders@nmckenya.go.ke .or. md@nmckenya.go.ke

C. Address for Opening of Tenders.

PHYSICAL ADDRESS
MANAGING DIRECTOR/CEO
NATIONAL MINING CORPORATION (NMC)
WORKS BUILDING 2ND FLOOR,
NGONG ROAD, NAIROBI
P. O. BOX 30009-00100 NAIROBI

TELEPHONE: 02-3341133/0729355216

E-mail: tenders@nmckenya.go.ke .or. md@nmckenya.go.ke

K. KUNGU

Designation: Principal Supply Chain Management Officer

FOR: AG. MANAGING DIRECTOR / CEO NATIONAL MINING CPORPORATION (NMC)

Date: 21ST NOVEMBER, 2023



SECTION I - INSTRUCTIONS TO TENDERERS

A GENERAL PROVISIONS

1.0 Scope of tender

1.1 The Procuring Entity as defined in the Appendix to Conditions of Contract invites tenders for Works Contract as described in the tender documents. The name, identification, and number of lots (contracts) of this Tender Document are specified in the TDS.

12 Throughout this tendering document:

- a) The term "in writing" means communicated in written form (e.g. by mail, e-mail, fax, including if specified in the TDS, distributed or received through the electronic-procurement system used by the Procuring Entity) with proof of receipt;
- b) if the context so requires, "singular" means "plural" and vice versa;
- c) "Day" means calendar day, unless otherwise specified as "Business Day". A Business Day is any day that is an official working day of the Procuring Entity. It excludes official public holidays.

2.0 Fraud and corruption

- 21 The Procuring Entity requires compliance with the provisions of the Public Procurement and Asset Disposal Act, 2015, Section 62 "Declaration not to engage in corruption". The tender submitted by a person shall include a declaration that the person shall not engage in any corrupt or fraudulent practice and a declaration that the person or his or her sub-contractors are not debarred from participating in public procurement proceedings.
- 22 The Procuring Entity requires compliance with the provisions of the Competition Act 2010, regarding collusive practices in contracting. Any tenderer found to have engaged in collusive conduct shall be disqualified and criminal and/or civil sanctions may be imposed. To this effect, Tenders shall be required to complete and sign the "Certificate of Independent Tender Determination" annexed to the Form of Tender.
- 23 Tenderers shall permit and shall cause their agents (whether declared or not), subcontractors, sub-consultants, service providers, suppliers, and their personnel, to permit the Procuring Entity to inspect all accounts, records and other documents relating to any initial selection process, pre-qualification process, tender submission, proposal submission, and contract performance (in the case of award), and to have them audited by auditors appointed by the Procuring Entity.
- 24 Unfair Competitive Advantage Fairness and transparency in the tender process require that the firms or their Affiliates competing for a specific assignment do not derive a competitive advantage from having provided consulting services related to this tender. To that end, the Procuring Entity shall indicate in the Data Sheet and make available to all the firms together with this tender document all in formation that would in that respect give such firm any unfair competitive advantage over competing firms.

3.0 Eligible tenderers

- 3.1 A Tenderer may be a firm that is a private entity, a state-owned enterprise or institution subject to ITT 3.8, or an individual or any combination of such entities in the form of a joint venture (JV) under an existing agree mentor with the intent to enter in to such an agreement supported by a letter of intent. In the case of a joint venture, all members shall be jointly and severally liable for the execution of the entire Contract in accordance with the Contract terms. The JV shall nominate a Representative who shall have the authority to conduct all business for and on behalf of any and all the members of the JV during the tendering process and, in the event the JV is awarded the Contract, during contract execution. Members of a joint venture may not also make an individual tender, be a subcontractor in a separate tender or be part of another joint venture for the purposes of the same Tender. The maximum number of JV members shall be specified in the TDS.
- 32 Public Officers of the Procuring Entity, their Spouses, Child, Parent, Brothers or Sister. Child, Parent, Brother or Sister of a Spouse, their business associates or agents and firms/organizations in which they have a substantial or controlling interest shall not be eligible to tender or be awarded a contract. Public Officers are also not allowed to participate in any procurement proceedings.

- **33** A Tenderer shall not have a conflict of interest. Any tenderer found to have a conflict of interest shall be disqualified. A tenderer may be considered to have a conflict of interest for the purpose of this tendering process, if the tenderer:
 - a) Directly or indirectly controls, is controlled by or is under common control with another tenderer;
 - b) Receives or has received any direct or indirect subsidy from another tenderer;
 - c) Has the same legal representative as another tenderer;
 - d) Has a relationship with another tenderer, directly or through common third parties, that puts it in a position to influence the tender of another tenderer, or influence the decisions of the Procuring Entity regarding this tendering process;
 - e) Any of its affiliates participated as a consultant in the preparation of the design or technical specifications of the goods or works that are the subject of the tender;
 - f) Any of its affiliates has been hired (or is proposed to be hired) by the Procuring Entity as a consultant for Contract implementation;
 - g) Would be providing goods, works, or non-consulting services resulting from or directly related to consulting services for the preparation or implementation of the contract specified in this Tender Document;
 - h) Has a close business or personal relationship with senior management or professional staff of the Procuring Entity who has the ability to influence the bidding process and:
 - i) Are directly or indirectly involved in the preparation of the Tender document or specifications of the Contract, and/or the Tender evaluation process of such contract; or
 - ii) May be involved in the implementation or supervision of such Contract unless the conflict stemming from such relationship has been resolved in a manner acceptable to the Procuring Entity throughout the tendering process and execution of the Contract.
- **34** A tenderer shall not be involved in corrupt, coercive, obstructive or fraudulent practice. A tenderer that is proven to have been involved in any of these practices shall be automatically disqualified
- 35 A Tenderer (either individually or as a JV member) shall not participate in more than one Tender, except for permitted alternative tenders. This includes participation as a subcontractor in other Tenders. Such participation shall result in the disqualification of all Tenders in which the firm is involved. Members of a joint venture may not also make an individual tender, be a sub-contractor in a separate tender or be part of another joint venture for the purposes of the same Tender. A firm that is not a tenderer or a JV member may participate as a subcontractor in more than one tender.
- 3.6 A Tenderer may have the nationality of any country, subject to the restrictions pursuant to ITT3.9. A Tenderer shall be deemed to have the nationality of a country if the Tenderer is constituted, incorporated or registered in and operates in conformity with the provisions of the laws of that country, as evidenced by its articles of incorporation (or equivalent documents of constitution or association) and its registration documents, as the case may be. This criterion also shall apply to the determination of the nationality of proposed sub-contractors or sub-consultants for any part of the Contract including related Services.
- 37 A Tenderer that has been debarred from participating in public procurement shall be ineligible to tender or be awarded a contract. The list of debarred firms and individuals is available from the website of PPRA www.ppra.go.ke.
- **38** A Tenderer that is a state-owned enterprise or a public institution in Kenya may be eligible to tender and be awarded Contract(s) only if it is determined by the Procuring Entity to meet the following conditions, i.e. if it is:
 - i) A legal public entity of Government and/or public administration,
 - ii) financially autonomous and not receiving any significant subsidies or budget support from any public entity or Government, and;
 - (iii) Operating under commercial law and vested with legal rights and liabilities similar to any commercial enterprise to enable it compete with firms in the private sector on an equal basis.

- **39** Firms and individuals shall be ineligible if their countries of origin are:
 - (a) As a matter of law or official regulations, Kenya prohibits commercial relations with that country;
 - (b) By an act of compliance with a decision of the United Nations Security Council taken under Chapter VII of the Charter of the United Nations, Kenya prohibits any import of goods or contracting of works or services from that country, or any payments to any country, person, or entity in that country.
 - A tenderer shall provide such documentary evidence of eligibility satisfactory to the Procuring Entity, as the Procuring Entity shall reasonably request.
- 3.10 Foreign tenderers are required to source at least forty (40%) percent of their contract inputs (in supplies, local sub-contracts and labor) from citizen suppliers and contractors. To this end, a foreign tenderer shall provide in its tender documentary evidence that this requirement is met. Foreign tenderers not meeting this criterion will be automatically disqualified. Information required to enable the Procuring Entity determine if this condition is met shall be provided for this purpose in "SECTIONI II EVALUATION AND OUALIFICATION CRITERIA, Item 9".
- 3.11 Pursuant to the eligibility requirements of ITT 3.10, a tender is considered a foreign tenderer, If it is registered in Kenya and has less than 51 percent ownership by nationals of Kenya and if it does not subcontract to foreign firms or individuals more than 10 percent of the contract price, excluding provisional sums. JVs are considered as foreign tenderers if the individual member firms registered in Kenya have less 51 percent ownership by nationals of Kenya. The JV shall not subcontract to foreign firms more than 10 percent of the contract price, excluding provisional sums.
- 3.12 The National Construction Authority Act of Kenya requires that all local and foreign contractors be registered with the National Construction Authority and be issued with a Registration Certificate before they can undertake any construction works in Kenya. Registration shall not be a condition for tender, but it shall be a condition of contract award and signature. A selected tenderer shall be given opportunity to register before such award and signature of contract. Application for registration with National Construction Authority may be accessed from the website www.nca.go.ke.
- 313 The Competition Act of Kenya requires that firms wishing to tender as Joint Venture undertakings which may prevent, distort or lessen competition in provision of services are prohibited unless they are exempt in accordance with the provisions of Section 25 of the Competition Act, 2010. JVs will be required to seek for exemption from the Competition Authority. Exemption shall not be a condition for tender, but it shall be a condition of contract award and signature. A JV tenderer shall be given opportunity to seek such exemption as a condition of award and signature of contract. Application for exemption from the Competition Authority of Kenya may be accessed from the website www.cak.go.ke.
- A Kenyan tenderer shall be eligible to tender if it provides evidence of having fulfilled his/her tax obligations by producing valid tax compliance certificate or tax exemption certificate issued by the Kenya Revenue Authority.

4.0 Eligible goods, equipment, and services

- Goods, equipment and services to be supplied under the Contract may have their origin in any country that is not ineligible under ITT 3.9. At the Procuring Entity's request, Tenderers may be required to provide evidence of the origin of Goods, equipment and services.
- Any goods, works and production processes with characteristics that have been declared by the relevant national environmental protection agency or by other competent authority as harmful to human beings and to the environment shall not be eligible for procurement.

5.0 Tenderer's responsibilities

- 5.1 The tenderer shall bear all costs associated with the preparation and submission of his/her tender, and the Procuring Entity will in no case be responsible or liable for those costs.
- The tenderer, at the tenderer's own responsibility and risk, is encouraged to visit and examine and inspect the Site of the Works and its surroundings and obtain all information that may be necessary for preparing the tender and entering into a contract for construction of the Works. The costs of visiting the Site shall beat the tenderer's own expense.
- The Tenderer and any of its personnel or agents will be granted permission by the Procuring Entity to enter upon its premises and lands for the purpose of such visit. The Tenderer shall indemnify the Procuring Entity again stall liability arising from death or personal injury, loss of or damage to property, and any other losses and expenses incurred as a result of the examination and inspection.

54 The tenderer shall provide in the Form of Tender and Qualification Information, a preliminary description of the proposed work method and schedule, including charts, as necessary or required.

B. CONTENTS OF TENDER DOCUMENTS

60 Sections of Tender Document

61 The tender document consists of Parts 1, 2, and 3, which includes all the sections specified below, and which should be read in conjunction with any Addenda issued in accordance with ITT 10.

PART 1: Tendering Procedures

Section I – Instructions to Tenderers

Section II – Tender Data Sheet (TDS)

Section III- Evaluation and Qualification Criteria Section IV - Tendering Forms

PART 2: Works' Requirements Section V - Bills of Quantities Section VI - Specifications Section VII - Drawings

PART 3: Conditions of Contract and Contract Forms

Section VIII - General Conditions (GCC)

Section IX - Special Conditions of Contract

Section X- Contract Forms

- 62 The Invitation to Tender Notice issued by the Procuring Entity is not part of the Contract documents. Unless obtained directly from the Procuring Entity, the Procuring Entity is not responsible for the completeness of the Tender document, responses to requests for clarification, the minutes of a pre-arranged site visit and those of the pre-Tender meeting (if any), or Addenda to the Tender document in accordance with ITT 10. In case of any contradiction, documents obtained directly from the Procuring Entity shall prevail.
- 63 The Tenderer is expected to examine all instructions, forms, terms, and specifications in the Tender Document and to furnish with its Tender all information and documentation as is required by the Tender document.

70 Clarification of Tender Document, Site Visit, Pre-tender Meeting

- A Tenderer requiring any clarification of the Tender Document shall contact the Procuring Entity in writing at the Procuring Entity's address specified in the **TDS** or raise its enquiries during the pre-Tender meeting if provided for in accordance with ITT 7.2. The Procuring Entity will respond in writing to any request for clarification, provided that such request is received no later than the period specified in the **TDS** prior to the deadline for submission of tenders. The Procuring Entity shall forward copies of its response to all tenderers who have acquired the Tender documents in accordance with IT T 7.4, including a description of the inquiry but without identifying its source. If so specified in the **TDS**, the Procuring Entity shall also promptly publish its response at the web page identified in the **TDS**. Should the clarification result in changes to the essential elements of the Tender Documents, the Procuring Entity shall amend the Tender Documents following the procedure under ITT 8 and ITT 22.2.
- 72 The Tenderer, at the Tenderer's own responsibility and risk, is encouraged to visit and examine and inspect the site(s) of the required contracts and obtain all information that may be necessary for preparing a tender. The costs of visiting the Site shall be at the Tenderer's own expense. The Procuring Entity shall specify in the **TDS** if a pre-arranged Site visit and or a pre-tender meeting will be held, when and where. The Tenderer's designated representative is invited to attend a pre-arranged site visit and a pre-tender meeting, as the case may be. The purpose of the site visit and the pre-tender meeting will be to clarify issues and to answer questions on any matter that may be raised at that stage.
- 73 The Tenderer is requested to submit any questions in writing, to reach the Procuring Entity not later than the period specified in the **TDS** before the meeting.

- 74 Minutes of a pre-arranged site visit and those of the pre-tender meeting, if applicable, including the text of the questions asked by Tenderers and the responses given, together with any responses prepared after the meeting, will be transmitted promptly to all Tenderers who have acquired the Tender Documents. Minutes shall not identify the source of the questions asked.
- 75 The Procuring Entity shall al so promptly publish anonymized (*no names*) Minutes of the pre-arranged site visit and those of the pre-tender meeting at the web page identified in the **TDS**. Any modification to the Tender Documents that may become necessary as a result of the pre-arranged site visit and those of the pretender meeting shall be made by the Procuring Entity exclusively through the issue of an Addendum pursuant to ITT 8 and not through the minutes of the pre-Tender meeting. Non-attendance at the pre-arranged site visit and the pre-tender meeting will not be a cause for disqualification of a Tenderer.

80 Amendment of Tender Documents

- **&1** At any time prior to the deadline for submission of Tenders, the Procuring Entity may amend the Tender Documents by issuing addenda.
- **82** Any addendum issued shall be part of the Tender Documents and shall be communicated in writing to all who have obtained the Tender Documents from the Procuring Entity. The Procuring Entity shall also promptly publish the addendum on the Procuring Entity's website in accordance with ITT 7.5.
- **83** To give Tenderers reasonable time in which to take an addendum into account in preparing their Tenders, the Procuring Entity should extend the dead line for the submission of Tenders, pursuant to ITT 22.2.

C. PREPARATION OF TENDERS

9. Cost of Tendering

The Tenderer shall bear all costs associated with the preparation and submission of its Tender, and the Procuring Entity shall not be responsible or liable for those costs, regardless of the conduct or outcome of the tendering process.

10.0 Language of Tender

The Tender, as well as all correspondence and documents relating to the tender exchanged by the tenderer and the Procuring Entity, shall be written in the English Language. Supporting documents and printed literature that are part of the Tender may be in another language provided they are accompanied by an accurate and notarized translation of the relevant passages into the English Language, in which case, for purposes of interpretation of the Tender, such translation shall govern.

11.0 Documents Comprising the Tender

11.1 The Tender shall comprise the following:

- a) Form of Tender prepared in accordance with ITT 12;
- b) Schedules including priced Bill of Quantities, completed in accordance with ITT 12 and ITT 14;
- c) Tender Security or Tender-Securing Declaration, in accordance with ITT 19.1;
- d) Alternative Tender, if permissible, in accordance with ITT 13;
- e) *Authorization*: written confirmation authorizing the signatory of the Tender to commit the Tenderer, in accordancewithITT20.3;
- f) *Qualifications:* documentary evidence in accordance with ITT 17 establishing the Tenderer's qualifications to perform the Contract if its Tender is accepted;
- g) Conformity: a technical proposal in accordance with ITT 16;
- h) Any other document required in the **TDS**.

112 In addition to the requirements under ITT 11.1, Tenders submitted by a JV shall include a copy of the Joint Venture Agreement entered into by all members. Alternatively, a letter of intent to execute a Joint Venture Agreement in the event of a successful Tender shall be signed by all members and submitted with the Tender, together with a copy of the proposed JV Agreement. Change of membership and conditions of the JV prior to contract signature will render the tender liable for disqualification.

12.0 Form of Tender and Schedules

- 12.1 The Form of Tender and Schedules, including the Bill of Quantities, shall be prepared using the relevant forms furnished in Section IV, Tendering Forms. The forms must be completed without any alterations to the text, and no substitutes shall be accepted except as provided under ITT 20.3. All blank spaces shall be filled in with the information requested. The Tenderer shall chronologically serialize all pages of the tender documents submitted.
- 12.2 The Tenderer shall furnish in the Form of Tender information on commissions and gratuities, if any, paid or to be paid to agents or any other party relating to this Tender.

13. Alternative Tenders

- 13.1 Unless otherwise specified in the TDS, alternative Tenders shall not be considered.
- 132 When alternative times for completion are explicitly invited, a statement to that effect will be included in the **TDS**, and the method of evaluating different alternative times for completion will be described in Section III, Evaluation and Qualification Criteria.
- 133 Except as provided under ITT 13.4 below, Tenderers wishing to offer technical alternatives to the requirements of the Tender Documents must first price the Procuring Entity's design as described in the Tender Documents and shall further provide all information necessary for a complete evaluation of the alternative by the Procuring Entity, including drawings, design calculations, technical specifications, breakdown of prices, and proposed construction methodology and other relevant details. Only the technical alternatives, if any, of the Tenderer with the Winning Tender conforming to the basic technical requirements shall be considered by the Procuring Entity.
- 13.4 When specified in the **TDS**, Tenderers are permitted to submit alternative technical solutions for specified parts of the Works, and such parts will be identified in the **TDS**, as will the method for their evaluating, and described in Section VII, Works' Requirements.

140 Tender Prices and Discounts

- **141** The prices and discounts (including any price reduction) quoted by the Tenderer in the Form of Tender and in the Bill of Quantities shall conform to the requirements specified below.
- 142 The Tenderer shall fill in rates and prices for all items of the Works described in the Bill of Quantities. Items against which no rate or price is entered by the Tenderer shall be deemed covered by the rates for other items in the Bill of Quantities and will not be paid for separately by the Procuring Entity. An item not listed in the priced Bill of Quantities shall be assumed to be not included in the Tender, and provided that the Tender is determined substantially responsive notwithstanding this omission, the average price of the item quoted by substantially responsive Tenderers will be added to the Tender price and the equivalent total cost of the Tender so determined will be used for price comparison.
- **143** The price to be quoted in the Form of Tender, in accordance with ITT 12.1, shall be the total price of the Tender, including any discounts offered.
- **144** The Tenderer shall quote any discounts and the methodology for their application in the Form of Tender, in accordance with ITT 12.1.
- 145 It will be specified in the **TDS** if the rates and prices quoted by the Tenderer are or are not subject to adjustment during the performance of the Contract in accordance with the provisions of the Conditions of Contract, except in cases where the contract is subject to fluctuations and adjustments, not fixed price. In such a case, the Tenderer shall furnish the indices and weightings for the price adjustment formulae in the Schedule of Adjustment Data and the Procuring Entity may require the Tenderer to justify its proposed indices and weightings.

- **146** Where tenders are being invited for individual lots (contracts) or for any combination of lots (packages), tenderers wishing to offer discounts for the award of more than one Contract shall specify in their Tender the price reductions applicable to each package, or alternatively, to individual Contracts within the package. Discounts shall be submitted in accordance with ITT 14.4, provided the Tenders for all lots (contracts) are opened at the same time.
- 147 All duties, taxes, and other levies payable by the Contractor under the Contract, or for any other cause, as of the date 30 days prior to the deadline for submission of Tenders, shall be included in the rates and prices and the total Tender Price submitted by the Tenderer.

150 Currencies of Tender and Payment

- 15.1 The currency(ies) of the Tender and the currency(ies) of payments shall be the same.
- 152 Tenderers shall quote entirely in Kenya Shillings. The unit rates and the prices shall be quoted by the Tenderer in the Bill of Quantities, entirely in Kenya shillings.
 - a) A Tenderer expecting to incur expenditures in other currencies for inputs to the Works supplied from outside Kenya (referred to as "the foreign currency requirements") shall (if so allowed in the TDS) indicate in the Appendix to Tender the percentage(s) of the Tender Price (excluding Provisional Sums), needed by the Tenderer for the payment of such foreign currency requirements, limited to no more than two foreign currencies.
 - b) The rates of exchange to be used by the Tenderer in arriving at the local currency equivalent and the percentage(s) mentioned in (a) above shall be specified by the Tenderer in the Appendix to Tender and shall be based on the exchange rate provided by the Central Bank of Kenya on the date 30 days prior to the actual date of tender opening. Such exchange rate shall apply for all foreign payments under the Contract.
- 153 Tenderers may be required by the Procuring Entity to justify, to the Procuring Entity's satisfaction, their local and foreign currency requirements, and to substantiate that the amounts included in the unit rates and prices and shown in the Schedule of Adjustment Data in the Appendix to Tender are reasonable, in which case a detailed breakdown of the foreign currency requirements shall be provided by Tenderers.

16.0 Documents Comprising the Technical Proposal

The Tenderer shall furnish a technical proposal including a statement of work methods, equipment, personnel, schedule and any other information as stipulated in Section IV, Tender Forms, and insufficient detail to demonstrate the adequacy of the Tenderer's proposal to meet the work's requirements and the completion time

17.0 Documents Establishing the Eligibility and Qualifications of the Tenderer

- **17.1** Tenderers shall complete the Form of Tender, included in Section IV, Tender Forms, to establish Tenderer's eligibility in accordance with ITT 4.
- 172 In accordance with Section III, Evaluation and Qualification Criteria, to establish its qualifications to perform the Contract the Tenderer shall provide the information requested in the corresponding information sheets included in Section IV, Tender Forms.
- 173 If a margin of preference applies as specified in accordance with ITT 33.1, nation al tenderers, individually or in joint ventures, applying for eligibility for national preference shall supply all information required to satisfy the criteria for eligibility specified in accordance with ITT 33.1.
- 17.4 Tenderers shall be asked to provide, as part of the data for qualification, such information, including details of ownership, as shall be required to determine whether, according to the classification established by the Procuring Entity, a particular contractor or group of contractors qualifies for a margin of preference. Further the information will enable the Procuring Entity identify any actual or potential conflict of interest in relation to the procurement and/or contract management processes, or a possibility of collusion between tenderers, and thereby help to prevent any corrupt influence in relation to the procurement process or contract management.
- 175 The purpose of the information described in ITT 17.4 above overrides any claims to confidentiality which a tenderer may have. There can be no circumstances in which it would be justified for a tenderer to keep information relating to its ownership and control confidential where it is tendering to undertake public sector work and receive public sector funds. Thus, confidentiality will not be accepted by the Procuring Entity as a justification for a Tenderer's failure to disclose, or failure to provide required information on its ownership and control.

- 17.6 The Tenderer shall provide further documentary proof, information or authorizations that the Procuring Entity may request in relation to owner ship and control which in formation on any changes to the information which was provided by the tenderer under ITT 6.4. The obligations to require this information shall continue for the duration of the procurement process and contract performance and after completion of the contract, if any change to the information previously provided may reveal a conflict of interest in relation to the award or management of the contract.
- 17.7 All information provided by the tenderer pursuant to these requirements must be complete, current and accurate as at the date of provision to the Procuring Entity. In submitting the information required pursuant to these requirements, the Tenderer shall warrant that the information submitted is complete, current and accurate as at the date of submission to the Procuring Entity.
- 178 If a tenderer fails to submit the information required by these requirements, its tender will be rejected. Similarly, if the Procuring Entity is unable, after taking reasonable steps, to verify to a reasonable degree the information submitted by a tenderer pursuant to these requirements, then the tender will be rejected.
- 179 If information submitted by a tenderer pursuant to these requirements, or obtained by the Procuring Entity (whether through its own enquiries, through notification by the public or otherwise), shows any conflict of interest which could materially and improperly benefit the tenderer in relation to the procurement or contract management process, then:
- i) If the procurement process is still ongoing, the tenderer will bed is qualified from the procurement process,
- ii) if the contract has been awarded to that tenderer, the contract award will be set as if depending the outcome of (iii),
- iii) the tenderer will be referred to the relevant law enforcement authorities for investigation of whether the tenderer or any other person shave committed any criminal offence.
- **17.10** If a tenderer submits information pursuant to these requirements that is in complete, in accurate or out-of-date, or attempts to obstruct the verification process, then the consequences ITT 17.8 will ensue unless the tenderer can show to the reasonable satisfaction of the Procuring Entity that any such act was not material, or was due to genuine error which was not attributable to the intentional act, negligence or recklessness of the tender.

18.0 Period of Validity of Tenders

- 18.1. Tenders shall remain valid for the Tender Validity period specified in the **TDS**. The Tender Validity period starts from the date fixed for the Tender submission deadline (as prescribed by the Procuring Entity in accordance with ITT 22). At ender valid for a shorter period shall be rejected by the Procuring Entity as non-responsive.
- 18.2 In exceptional circumstances, prior to the expiration of the Tender validity period, the Procuring Entity may request Tenderers to extend the period of validity of their Tenders. The request and the responses shall be made in writing. If a Tender Security is requested in accordance with ITT 19, it shall also be extended for thirty (30) days beyond the deadline of the extended validity period. A Tenderer may refuse the request without forfeiting its Tender security. A Tenderer granting the request shall not be required or permitted to modify its Tender.

19.0 Tender Security

- 19.1 The Tenderer shall furnish as part of its Tender, either a Tender-Securing Declaration or a Tender Security as specified in the TDS, in original form and, in the case of a Tender Security, in the amount and currency specified in the TDS. A Tender-Securing Declaration shall use the form included in Section IV, Tender Forms.
- **192** If a Tender Security is specified pursuant to ITT 19.1, the Tender Security shall be a demand guarantee in any of the following forms at the Tenderer's option:
- I) cash;
- ii) a bank guarantee;
- iii) a guarantee by an insurance company registered and licensed by the Insurance Regulatory Authority listed by the Authority;

- (iv) a guarantee issued by a financial institution approved and licensed by the Central Bank of Kenya, from a reputable source, and an eligible country.
- 193 If an unconditional bank guarantee is issued by a bank located outside Kenya, the issuing bank shall have a correspondent bank located in Kenya to make it enforceable. The Tender Security shall be valid for thirty (30) days beyond the original validity period of the Tender, or beyond any period of extension if requested under ITT 18.2.
- **194** If a Tender Security or Tender-Securing Declaration is specified pursuant to ITT 19.1, any Tender not accompanied by a substantially responsive Tender Security or Tender-Securing Declaration shall be rejected by the Procuring Entity as non-responsive.
- 195 If a Tender Security is specified pursuant to ITT 19.1, the Tender Security of unsuccessful Tenderers shall be returned as promptly as possible upon the successful Tenderer's signing the Contract and furnishing the Performance Security and any other documents required in the TDS. The Procuring Entity shall also promptly return the tender security to the tenderers where the procurement proceedings are terminated, all tenders were determined non-responsive or a bidder declines to extend tender validity period.
- 196 The Tender Security of the successful Tenderer shall be returned as promptly as possible once the successful Tenderer has signed the Contract and furnished the required Performance Security, and any other documents required in the TDS.
- **19.7** The Tender Security may be forfeited or the Tender-Securing Declaration executed:
 - a) if a Tenderer withdraws its Tender during the period of Tender validity specified by the Tenderer on the Form of Tender, or any extension there to be provided by the Tenderer; or
 - b) if the successful Tenderer fails to: -
 - i) sign the Contract in accordance with ITT47; or
 - ii) furnish a Performance Security and if required in the TDS, and any other documents required in the TDS.
- **198** Where tender securing declaration is executed, the Procuring Entity shall recommend to the PPRA to debar the Tenderer from participating in public procurement as provided in the law.
- **199** The Tender Security or the Tender-Securing Declaration of a JV shall be in the name of the JV that submits the Tender. If the JV has not been legally constituted into a legally enforceable JV at the time of tendering, the Tender Security or the Tender-Securing Declaration shall be in the names of all future members as named in the letter of intent referred to in ITT 4.1 and ITT 11.2.
- 19.10 A tenderer shall not issue a tender security to guarantee itself.

200 Format and Signing of Tender

- 20.1 The Tenderer shall prepare one original of the documents comprising the Tender as described in ITT 11 and clearly mark it "ORIGINAL." Alternative Tenders, if permitted in accordance with ITT 13, shall be clearly marked "ALTERNATIVE." In addition, the Tenderer shall submit copies of the Tender, in the number specified in the **TDS** and clearly mark them "COPY." In the event of any discrepancy between the original and the copies, the original shall prevail.
- **202** Tenderers shall mark as "CONFIDENTIAL" all information in their Tenders which is confidential to their business. This may include proprietary information, trade secrets, or commercial or financially sensitive information.
- 203 The original and all copies of the Tender shall be typed or written in indelible ink and shall be signed by a person duly authorized to sign on behalf of the Tenderer. This authorization shall consist of a written confirmation as specified in the **TDS** and shall be attached to the Tender. The name and position held by each person signing the authorization must be typed or printed below the signature. All pages of the Tender where entries or amendments have been made shall be signed or initialed by the person signing the Tender.
- **20.4** In case the Tenderer is a JV, the Tender shall be signed by an authorized representative of the JV on behalf of the JV, and so as to be legally binding on all the members as evidenced by a power of attorney signed by their legally authorized representatives.

205 Any inter-lineation, erasures, or overwriting shall be valid only if they are signed or initialed by the person signing the Tender.

D. SUBMISSION AND OPENING OF TENDERS

21.0 Sealing and Marking of Tenders

- **21.1** The Tenderer shall deliver the Tender in a single sealed envelope, or in a single sealed package, or in a single sealed container bearing the name and Reference number of the Tender, addressed to the Procuring Entity and a warning not to open before the time and date for Tender opening date. Within the single envelope, package or container, the Tenderer shall place the following separate, sealed envelopes:
 - a) in an envelope or package or container marked "ORIGINAL", all documents comprising the Tender, as described in ITT 11; and
 - b) in an envelope or package or container marked "COPIES", all required copies of the Tender; and
 - c) if alternative Tenders are permitted in accordance with ITT 13, and if relevant:
 - i) in an envelope or package or container marked "ORIGINAL –ALTERNATIVE TENDER", the alternative Tender; and
 - ii) in the envelope or package or container marked "COPIES- ALTERNATIVE TENDER", all required copies of the alternative Tender.

The inner envelopes or packages or containers shall:

- a) bear the name and address of the Procuring Entity,
- b) bear the name and address of the Tenderer; and
- c) bear the name and Reference number of the Tender.
- 212 If an envelope or package or container is not sealed and marked as required, the *Procuring Entity* will assume no responsibility for the misplacement or premature opening of the Tender. Tenders misplaced or opened prematurely will not be accepted.

2.0 Deadline for Submission of Tenders

- 2.1 Tenders must be received by the Procuring Entity at the address specified in the **TDS** and no later than the date and time also specified in the **TDS**. When so specified in the **TDS**, tenderers shall have the option of submitting their Tenders electronically. Tenderers submitting Tenders electronically shall follow the electronic Tender submission procedures specified in the **TDS**.
- 2.2 The Procuring Entity may, at its discretion, extend the deadline for the submission of Tenders by amending the Tender Documents in accordance with ITT 8, in which case all rights and obligations of the Procuring Entity and Tenderers previously subject to the deadline shall thereafter be subject to the deadline as extended.

23.0 Late Tenders

The Procuring Entity shall not consider any Tender that arrives after the deadline for submission of tenders, in accordance with ITT 22. Any Tender received by the Procuring Entity after the deadline for submission of Tenders shall be declared late, rejected, and returned unopened to the Tenderer.

240 Withdrawal, Substitution, and Modification of Tenders

- **24.1** A Tenderer may withdraw, substitute, or modify its Tender after it has been submitted by sending a written notice, duly signed by an authorized representative, and shall include a copy of the authorization in accordance with ITT 20.3, (except that withdrawal notices do not require copies). The corresponding substitution or modification of the Tender must accompany the respective written notice. All notices must be:
- a) prepared and submitted in accordance with ITT 20 and ITT 21 (except that withdrawals notices do not require copies), and in addition, the respective envelopes shall be clearly marked "WITHDRAWAL," "SUBSTITUTION," "MODIFICATION;" and
- b) Received by the Procuring Entity prior to the deadline prescribed for submission of Tenders, in accordancewith ITT 22.

- **242** Tenders requested to be withdrawn in accordance with ITT 24.1 shall be returned unopened to the Tenderers.
- 243 No Tender may be withdrawn, substituted, or modified in the interval between the deadline for submission of Tenders and the expiration of the period of Tender validity specified by the Tenderer on the Form of Tender or any extension thereof.

25. Tender Opening

- **25.1** Except in the cases specified in ITT 23 and ITT 24.2, the Procuring Entity shall publicly open and read out all Tenders received by the deadline, at the date, time and place specified **in the TDS**, in the presence of Tenderers' designated representatives who chooses to attend. Any specific electronic Tender opening procedures required if electronic Tendering is permitted in accordance with ITT 22.1, shall be as specified in the **TDS**.
- 252 First, envelopes marked "WITHDRAWAL" shall be opened and read out and the envelopes with the corresponding Tender shall not be opened but returned to the Tenderer. No Tender withdrawal shall be permitted unless the corresponding withdrawal notice contains a valid authorization to request the withdrawal and is read out at Tender opening.
- 253 Next, envelopes marked "SUBSTITUTION" shall be opened and read out and exchanged with the corresponding Tender being substituted, and the substituted Tender shall not be opened, but returned to the Tenderer. No Tender substitution shall be permitted unless the corresponding substitution notice contains a valid authorization to request the substitution and is read out at Tender opening.
- 254 Next, envelopes marked "MODIFICATION" shall be opened and read out with the corresponding Tender. No Tender modification shall be permitted unless the corresponding modification notice contains a valid authorization to request the modification and is readout at Tenderopening.
- 255 Next, all remaining envelopes shall be opened one at a time, reading out: the name of the Tenderer and whether there is a modification; the total Tender Price, per lot (contract) if applicable, including any discounts and alternative Tenders; the presence or absence of a Tender Security or Tender-Securing Declaration, if required; and any other details as the Procuring Entity may consider appropriate.
- 256 Only Tenders, alternative Tenders and discounts that are opened and read out at Tender opening shall be considered further for evaluation. The Form of Tender and pages of the Bill of Quantities (to be decided on by the tender opening committee) are to be initialed by the members of the tender opening committee attending the opening.
- 25.7 At the Tender Opening, the Procuring Entity shall neither discuss the merits of any Tender nor reject any Tender (except for late Tenders, in accordance with ITT 23.1).
- 258 The Procuring Entity shall prepare minutes of the Tender Opening that shall include, as a minimum:
 - a) the name of the Tenderer and whether there is a withdrawal, substitution, or modification;
 - b) the Tender Price, per lot (contract) if applicable, including any discounts;
 - c) any alternative Tenders;
 - d) the presence or absence of a Tender Security, if new as required;
 - e) number of pages of each tender document submitted.
- 259 The Tenderers' representatives who are present shall be requested to sign the minutes. The omission of a Tenderer's signature on the minutes shall not invalidate the contents and effect of the minutes. A copy of the tender opening register shall be distributed to all Tenderers.

E. EVALUATION AND COMPARISON OF TENDERS

26. Confidentiality

261 Information relating to the evaluation of Tenders and recommendation of contract award shall not be disclosed to Tenderers or any other persons not officially concerned with the Tender process until information on Intention to Award the Contract is transmitted to all Tenderers in accordance with ITT 43.

- 262 Any effort by a Tenderer to influence the Procuring Entity in the evaluation of the Tenders or Contract award decisions may result in the rejection of its tender.
- 263 Notwithstanding ITT 26.2, from the time of tender opening to the time of contract award, if a tenderer wishes to contact the Procuring Entity on any matter related to the tendering process, it shall do so in writing.

27.0 Clarification of Tenders

- **27.1** To assist in the examination, evaluation, and comparison of the tenders, and qualification of the tenderers, the Procuring Entity may, at its discretion, ask any tenderer for a clarification of its tender, given a reasonable time for a response. Any clarification submitted by a tenderer that is not in response to a request by the Procuring Entity shall not be considered. The Procuring Entity's request for clarification and the response shall be in writing. No change, including any voluntary increase or decrease, in the prices or substance of the tender shall be sought, offered, or permitted, except to confirm the correction of arithmetic errors discovered by the Procuring Entity in the evaluation of the tenders, in accordance with ITT 31.
- **272** If a tenderer does not provide clarifications of its tender by the date and time set in the Procuring Entity's request for clarification, its Tender may be rejected.

28.0 Deviations, Reservations, and Omissions

- 28.1 During the evaluation of tenders, the following definitions apply: -
- a) "Deviation" is a departure from the requirements specified in the tender document;
- b) "Reservation" is the setting of limiting conditions or withholding from complete acceptance of the requirements specified in the tender document; and
- c) "Omission" is the failure to submit part or all of the information or documentation required in the Tender document.

29.0 Determination of Responsiveness

- **29.1** The Procuring Entity's determination of a Tender's responsiveness is to be based on the contents of the tender itself, as defined in ITT 11.
- **29.2** A substantially responsive Tender is one that meets the requirements of the Tender document without material deviation, reservation, or omission. A material deviation, reservation, or omission is one that, if accepted, would:
- a) Affect in any substantial way the scope, quality, or performance of the Works specified in the Contract;
- b) limit in any substantial way, inconsistent with the tender document, the Procuring Entity's rights or the tenderer's obligations under the proposed contract;
- c) if rectified, would unfairly affect the competitive position of other tenderers presenting substantially responsive tenders.
- 293 The Procuring Entity shall examine the technical aspects of the tender submitted in accordance with ITT 16, to confirm that all requirements of Section VII, Works' Requirements have been met without any material deviation, reservation or omission.
- **29.4** If a tender is not substantially responsive to the requirements of the tender document, it shall be rejected by the Procuring Entity and may not subsequently be made responsive by correction of the material deviation, reservation, or omission.

30.0 Non-material Non-conformities

301 Provided that a tender is substantially responsive, the Procuring Entity may waive any non-conformities in the tender.

- **30.2** Provided that a Tender is substantially responsive, the Procuring Entity may request that the tenderer submit the necessary information or documentation, within a reasonable period of time, to rectify non-material non- conformities in the tender related to documentation requirements. Requesting information or documentation on such non-conformities shall not be related to any aspect of the price of the tender. Failure of the tenderer to comply with the request may result in the rejection of its tender.
- **303** Provided that a tender is substantially responsive, the Procuring Entity shall rectify quantifiable non-material non-conformities related to the Tender Price. To this effect, the Tender Price shall be adjusted, for comparison purposes only, to reflect the price of a missing or non-conforming item or component in the manner specified **in the TDS.**

31.0 Arithmetical Errors

- **31.1** The tender sum as submitted and read out during the tender opening shall be absolute and final and shall not be the subject of correction, adjustment or amendment in any way by any person or entity.
- **31.2** Provided that the Tender is substantially responsive, the Procuring Entity shall handle errors on the following basis: -
- a) Any error detected if considered a major deviation that affects the substance of the tender, shall lead to disqualification of the tender as non-responsive.
- b) Any errors in the submitted tender arising from a miscalculation of unit price, quantity, subtotal and total bid price shall be considered as a major deviation that affects the substance of the tender and shall lead to disqualification of the tender as non-responsive. and
- c) if there is a discrepancy between words and figures, the amount in words shall prevail
- 31.3 Tenderers shall be notified of any error detected in their bid during the notification of award.

32.0 Conversion to Single Currency

For evaluation and comparison purposes, the currencies (ies) of the Tender shall be converted in to a single currency as specified in the **TDS**.

33.0 Margin of Preference and Reservations

- **331** A margin of preference may be allowed only when the contract is open to international competitive tendering where foreign contractors are expected to participate in the tendering process and where the contract exceeds the value/threshold specified in the Regulations.
- 332 A margin of preference shall not be allowed unless it is specified so in the TDS.
- **333** Contracts procured on basis of international competitive tendering shall not be subject to reservations exclusive to specific groups as provided in ITT 33.4.
- 334 Where it is intended to reserve a contract to a specific group of businesses (these groups are Small and Medium Enterprises, Women Enterprises, Youth Enterprises and Enterprises of persons living with disability, as the case may be), and who are appropriately registered as such by the authority to be specified in the **TDS**, a procuring entity shall ensure that the invitation to tender specifically indicates that only businesses or firms belonging to the specified group are eligible to tender. No tender shall be reserved to more than one group. If not so stated in the Invitation to Tender and in the Tender documents, the invitation to tender will be open to all interested tenderers.

34.0 Nominated Subcontractors

- **34.1** Unless otherwise stated in the **TDS**, the Procuring Entity does not intend to execute any specific elements of the Works by subcontractors selected/nominated by the Procuring Entity. In case the Procuring Entity nominates a subcontractor, the subcontract agreement shall be signed by the Subcontractor and the Procuring Entity. The main contract shall specify the working arrangements between the main contractor and the nominated subcontractor.
- **34.2** Tenderers may propose sub-contracting up to the percentage of total value of contracts or the volume of works as specified in the **TDS**. Subcontractors proposed by the Tenderer shall be fully qualified for their parts of the Works.

343 Domestic subcontractor's qualifications shall not be used by the Tenderer to qualify for the Works unless their specialized parts of the Works were previously designated so by the Procuring Entity in the **TDS** a scan be met by subcontractors referred to hereafter as 'Specialized Subcontractors', in which case, the qualifications of the Specialized Subcontractors proposed by the Tenderer may be added to the qualifications of the Tenderer.

35. Evaluation of Tenders

- 35.1 The Procuring Entity shall use the criteria and methodologies listed in this ITT and Section III, Evaluation and Qualification Criteria No other evaluation criteria or methodologies shall be permitted. By applying the criteria and methodologies the Procuring Entity shall determine the Lowest Evaluated Tender in accordance with ITT 40.
- 352 To evaluate a Tender, the Procuring Entity shall consider the following:
- a) price adjustment in accordance with ITT 31.1 (iii); excluding provisional sums and contingencies, if any, but including Day work items, where priced competitively;
- b) price adjustment due to discounts offered in accordance with ITT 14.4;
- c) converting the amount resulting from applying (a) and (b) above, if relevant, to a single currency in accordance with ITT 32;
- d) price adjustment due to quantifiable non material non-conformities in accordance with ITT 30.3; and
- e) any additional evaluation factors specified in the TDS and Section III, Evaluation and Qualification Criteria.
- 353 The estimated effect of the price adjustment provisions of the Conditions of Contract, applied over the period of execution of the Contract, shall not be considered in Tender evaluation.
- 35.4 Where the tender involves multiple lots or contracts, the tenderer will be allowed to tender for one or more lots (contracts). Each lot or contract will be evaluated in accordance with ITT 35.2. The methodology to determine the lowest evaluated tenderer or tenderers base done lot (contract) or based on a combination of lots (contracts), will be specified in Section III, Evaluation and Qualification Criteria. In the case of multiple lots or contracts, tenderer will be required to prepare the Eligibility and Qualification Criteria Form for each Lot.

36.0 Comparison of tenders

The Procuring Entity shall compare the evaluated costs of all substantially responsive Tenders established in accordance with ITT 35.2 to determine the Tender that has the lowest evaluated cost.

37.0 Abnormally low tenders and abnormally high tenders

Abnormally Low Tenders

- **37.1** An Abnormally Low Tender is one where the Tender price, in combination with other elements of the Tender, appears so low that it raises material concerns as to the capability of the Tenderer in regards to the Tenderer's ability to perform the Contract for the offered Tender Price or that genuine competition between Tenderers is compromised.
- 372 In the event of identification of a potentially Abnormally Low Tender, the Procuring Entity shall seek written clarifications from the Tenderer, including detailed price analyses of its Tender price in relation to the subject matter of the contract, scope, proposed methodology, schedule, allocation of risks and responsibilities and any other requirements of the Tender document.
- 373 After evaluation of the price analyses, in the event that the Procuring Entity determines that the Tenderer has failed to demonstrate its capability to perform the Contract for the offered Tender Price, the Procuring Entity shall reject the Tender.

Abnormally high tenders

- **37.4** An abnormally high tender price is one where the tender price, in combination with other constituent elements of the Tender, appears unreasonably too high to the extent that the Procuring Entity is concerned that it (the Procuring Entity) may not be getting value for money or it may be paying too high a price for the contract compared with market prices or that genuine competition between Tenderers is compromised.
- 375 In case of a nab normally high price, the Procuring Entity shall make a survey of the market prices, check if the estimated cost of the contract is correct and review the Tender Documents to check if the specifications, scope of work and conditions of contract are contributory to the abnormally high tenders. The Procuring Entity may also seek written clarification from the tenderer on the reason for the high tender price. The Procuring Entity shall proceed as follows:
- i) If the tender price is abnormally high based on wrong estimated cost of the contract, the Procuring Entity may accept or not accept the tender depending on the Procuring Entity's budget considerations.
- ii) If specifications, scope of work and/or conditions of contract are contributory to the abnormally high tender prices, the Procuring Entity shall reject all tenders and may retender for the contract based on revised estimates, specifications, scope of work and conditions of contract, as the case may be.
- 37.6 If the Procuring Entity determines that the Tender Price is abnormally too high because genuine competition between tenderers is compromised (often due to collusion, corruption or other manipulations), the Procuring Entity shall reject all Tenders and shall institute or cause competent Government Agencies to institute an investigation on the cause of the compromise, before retendering.

380 Unbalanced and/ or front-loaded tenders

- **38.1** If in the Procuring Entity's opinion, the Tender that is evaluated as the lowest evaluated price is seriously unbalanced and/or frontloaded, the Procuring Entity may require the Tenderer to provide written clarifications. Clarifications may include detailed price analyses to demonstrate the consistency of the tender prices with the scope of works, proposed methodology, schedule and any other requirements of the Tender document.
- **382** After the evaluation of the information and detailed price analyses presented by the Tenderer, the Procuring Entity may as appropriate:
- a) accept the Tender;
- b) require that the total amount of the Performance Security be increased at the expense of the Tenderer to a level not exceeding a 30% of the Contract Price;
- c) agree on a payment mode that eliminates the inherent risk of the Procuring Entity paying too much for undelivered works;
- d) reject the Tender,

39.0 Qualifications of the tenderer

- **39.1** The Procuring Entity shall determine to its satisfaction whether the eligible Tenderer that is selected as having submitted the lowest evaluated cost and substantially responsive Tender, meets the qualifying criteria specified in Section III, Evaluation and Qualification Criteria.
- **39.2** The determination shall be based upon an examination of the documentary evidence of the Tenderer's qualifications submitted by the Tenderer, pursuant to ITT 17. The determination shall not take into consideration the qualifications of other firms such as the Tenderer's subsidiaries, parent entities, affiliates, subcontractors (other than Specialized Sub-contractors if permitted in the Tender document), or any other firm(s) different from the Tenderer.
- **39.3** An affirmative determination shall be a prerequisite for award of the Contract to the Tenderer. A negative determination shall result in disqualification of the Tender, in which event the Procuring Entity shall proceed to the Tenderer who offers a substantially responsive Tender with the next lowest evaluated price to make a similar determination of that Tenderer's qualifications to perform satisfactorily.

40.0 Lowest evaluated tender

Having compared the evaluated prices of Tenders, the Procuring Entity shall determine the Lowest Evaluated Tender. The Lowest Evaluated Tender is the Tender of the Tenderer that meets the Qualification Criteria and whose Tender has been determined to be:

- a) Most responsive to the Tender document; and
- b) the lowest evaluated price.

41.0 Procuring entity's right to accept any tender, and to reject any or all tenders.

The Procuring Entity reserves the right to accept or reject any Tender and to annul the Tender process and reject all Tenders at any time prior to Contract Award, without there by incurring any liability to Tenderers. In case of annulment, all Tenders submitted and specifically, Tender securities, shall be promptly returned to the Tenderers.

F. AWARD OF CONTRACT

42.0 Award criteria

The Procuring Entity shall award the Contract to the successful tenderer whose tender has been determined to be the Lowest Evaluated Tender.

430 Notice of Intention to Enter into a Contract/Notification of Award

Upon award of the contract and Prior to the expiry of the Tender Validity Period the Procuring Entity shall issue a Notification of Intention to Enter into a Contract/Notification of award to all tenderers which shall contain, at a minimum, the following information:

- a) the name and address of the Tenderer submitting the successful tender;
- b) the Contract price of the successful tender;
- c) a statement of the reason(s) the tender of the unsuccessful tenderer to whom the letter is addressed was unsuccessful, unless the price information in (c) above already reveals the reason;
- d) the expiry date of the Standstill Period; and
- e) instruction son how to request a debriefing and/ or submit a complaint during the stand still period;

44.0 Stand still Period

- **44.1** The Contract shall not be signed earlier than the expiry of a Standstill Period of 14 days to allow any dissatisfied tender to launch a complaint. Where only one Tender is submitted, the Standstill Period shall not apply.
- **44.2** Where a Standstill Period applies, it shall commence when the Procuring Entity has transmitted to each Tenderer the Notification of Intention to Enter into a Contract with the successful Tenderer.

45.0 Debriefing by the Procuring Entity

- **45.1** On receipt of the Procuring Entity's Notification of Intention to Enter into a Contract referred to in ITT 43, an unsuccessful tenderer may make a written request to the Procuring Entity for a debriefing on specific issues or concerns regarding their tender. The Procuring Entity shall provide the debriefing within five days of receipt of the request.
- **452** Debriefings of unsuccessful Tenderers may be done in writing or verbally. The Tenderer shall bear its own costs of attending such a debriefing meeting.

46.0 Letter of Award

Prior to the expiry of the Tender Validity Period and upon expiry of the Standstill Period specified in ITT 42.1, upon addressing a complaint that has been filed with in the Standstill Period, the Procuring Entity shall transmit the Letter of Award to the successful Tenderer. The letter of award shall request the successful tenderer to furnish the Performance Security within 21 days of the date of the letter.

47.0 Signing of Contract

- **47.1** Upon the expiry of the fourteen days of the Notification of Intention to enter in to contract and upon the parties meeting their respective statutory requirements, the Procuring Entity shall send the successful Tenderer the Contract Agreement.
- **472** Within fourteen (14) days of receipt of the Contract Agreement, the successful Tenderer shall sign, date, and return it to the Procuring Entity.
- **47.3** The written contract shall be entered into within the period specified in the notification of award and before expiry of the tender validity period.

48.0 Performance Security

- **48.1** Within twenty-one (21) days of the receipt of the Letter of Award from the Procuring Entity, the successful Tenderer shall furnish the Performance Security and, any other documents required in the **TDS**, in accordance with the General Conditions of Contract, subject to ITT 38.2 (b), using the Performance Security and other Forms included in Section X, Contract Forms, or another form acceptable to the Procuring Entity. A foreign institution providing a bank guarantee shall have a correspondent financial institution located in Kenya, unless the Procuring Entity has agreed in writing that a correspondent bank is not required.
- **48.2** Failure of the successful Tenderer to submit the above-mentioned Performance Security and other documents required in the **TDS** or sign the Contract shall constitute sufficient grounds for the annulment of the award and forfeiture of the Tender Security. In that event the Procuring Entity may award the Contract to the Tenderer offering the next Best Evaluated Tender.
- **48.3** Performance security shall not be required for contracts estimated to cost less than the amount specified in the Regulations.

49.0 Publication of Procurement Contract

Within fourteen days after signing the contract, the Procuring Entity shall publish the awarded contract at its notice boards and websites; and on the Website of the Authority. At the minimum, the notice shall contain the following information:

- a) name and address of the Procuring Entity;
- b) name and reference number of the contract being awarded, a summary of its scope and the selection method used;
- c) the name of the successful Tenderer, the final total contract price, the contract duration;
- d) dates of signature, commencement and completion of contract;
- e) names of all Tenderers that submitted Tenders, and their Tender prices as readout at Tender opening.

50.0 Procurement related Complaint

The procedures for making Procurement-related Complaints are as specified in the TDS.

Section II - Tender Data Sheets (TDS)

The following specific data shall complement, supplement, or amend the provisions in the Instructions to Tenderers (ITT). Whenever there is a conflict, the provisions herein shall prevail over those in ITT

A. General				
ITT1.1	The Name of the Contract is: PROPOSED OFFICE PARTITIONING AND REFURBISHMENT WORKS TO CREATE OFFICE SPACE ON 3RD AND 4TH FLOORS AT KWFT CENTRE - NAIROBI The Reference Number of the Contract is: TENDER NO.: NMC/OT/002/2023-2024			
	The number and identification of lots (contracts) comprising this Tender are; N/A			
ITT2.3	The information made available on competing firms is as follows; N/A • Instructions to Tenderers • Bills of Quantities • Conditions of Contract (PPRA 2021) • Drawings			
ITT2.4	The firms that provided consulting services for the contract being tendered for are:- REGIONAL WORKS OFFICE NAIROBI REGION STATE DEPARTMENT FOR PUBLIC WORKS P. O. BOX 42267-00100, NAIROBI			
ITT 3.1	NO Joint venture shall be allowed			
ITT 3.12	NCA Registration certificate and current NCA annual practicing license are as indicated in tender document's qualification criteria shall be required			
B. Conte	nts of Tender Document			
ITT 7.1	 The Tenderer will submit any request for clarification in writing at the Address: Provided in the detailed Tender Notice 			
	To reach the Procuring Entity not later than five (5) days prior to the deadline of bid submission.			
	<i>ii.</i> The Procuring Entity will publish the response at the Website <u>www.nmckenya.go.ke</u>			
	iii. The Procuring Entity shall publish its response at the website (As indicated inthe tender advertisement)			
ITT 7.2	MANDATORY Pre-tender site visit / conference shall be undertaken on 04th of December, 2023 from 10.00a.m to 12.00 p.m. The venue shall be at KWFT CENTRE 3RD FLOOR WING B OFF KIAMBERE ROAD. Site visit certificate shall be issued to ALL bidders who chose to attend by the Employer's Representative.			
ITT 7.3	The Tenderer will submit any questions in writing, to reach the Procuring Entity not later than 5 days to the submission date. The Procuring Entity will publish its response at the website www.nmckenya.go.ke			

ITT 7.1	For Clarification of Tender purposes, for obtaining further information and for purchasing tender documents, the Procuring Entity's address is:			
	Attention: PRINCIPAL SUPPLY CHAIN MANAGEMENT OFFICER			
	NATIONAL MINING CORPORATION			
	Building: KWFT CENTRE, OFF KIAMBERF ROAD - NAIRORI			
	Building: KWFT CENTRE, OFF KIAMBERE ROAD - NAIROBI Address: P. O. Box 30009-00100, Nairobi Kenya			
	E-Mail Address:			
C Pres	paration of Tenders			
ITT 11.1 (h)	The Tenderer shall submit the following additional documents in its Tender: The list of additional documents should include the following:			
	1. Evidence of Personnel Academic & Professional Qualifications			
	2. Schedule of ongoing projects of similar nature, complexity or magnitude			
	3. Evidence (LPOs, Contracts, letter of award) of completed projects of similar			
	nature, complexity or magnitude in the last three years			
	4. Proof/Evidence of Ownership for all the relevant equipment and transport			
	5. Audited Financial Reports for the last three (3) years (2022, 2021 & 2020)			
	6. Evidence of Financial Resources (Cash in hand, lines of credit, overdraft e.t.c)			
ITT 13.1	Alternative Tenders <u>SHALL NOT BE</u> considered.			
ITT 13.2	Alternative times for completion SHALL NOT BE permitted.			
ITT 13.4	Alternative technical solutions shall be permitted for the following parts of the Works: <u>NONE</u>			
ITT 14.5	The prices quoted by the Tenderer shall be <u>FIXED</u>			
ITT 15.2 (a)	Foreign currency requirements <u>NOT ALLOWED</u>			
ITT 18.1	The Tender validity period shall be <u>One Hundred and Fifty-Six (156)</u> Days.			
ITT 18.4	(a) The Number of days beyond the expiry of the initial tender validity period will be <u>Thirty (30)</u> days.			
	(b) The Tender price shall be adjusted by the following percentages of the tender price:			
	(i) By <u>NIL%</u> the local currency portion of the Contract price adjusted to reflect local inflation during the period of extension, and			
	(ii) By <u>NIL</u> % the foreign currency portion of the Contract price adjusted to reflect the			
	International inflation during the period of extension.			
ITT 19.1	Tenderer shall provide: Tender Security			
ITT 19.2	The type of Tender security shall be Guarantee from Reputable Bank or Financial institution approved and licensed by CBK or Guarantee from Insurance company registered and licensed by IRA in the amount of Kenya Shillings One Million shillings Only (Ksh. 1,000,000.00) valid for 30 days beyond the tender validity as per requirements in the bid document.			
ITT 20.1				
ITT 20.3	The written confirmation of authorization to sign on behalf of the Tenderer shall consist of: <u>Tender Specific Written Power of Attorney</u> Director (s) bidding under different companies for the same tender shall be disqualified.			

D. Subi	D. Submission and Opening of Tenders				
ITT 22.1	(A) For <u>Tender submission purposes</u> only, the Procuring Entity's address is:				
	(1) Name of Procuring Entity; NATIONAL MINING CORPORATION				
	(2) Postal Address: P. O. Box 30009-00100, Nairobi Kenya				
	Physical address for Hand Courier Delivery to an office or Tender Box and Addressed As indicated in Tender Advertisement/Invitation Date and time for submission of Tenders: As Indicated in the Tender Advertisement				
	(3) Tenders shall <i>NOT SUBMIT</i> tenders electronically.				
	The Tender opening shall take place at the time and the address for Opening of Tenders Provided below:				
	 (1) Name of Procuring Entity: As indicated in tender Advertisement/Invitation (2) Physical address for the location: As indicated in the tender Advertisement/Invitation 				
	State date and time of tender opening. As Indicated In The tender Advertisement/ Invitation To Tender				
ITT 21.3	A tender package or container that cannot fit in the tender box shall be received as follows:				
	shall be received at the Supply Chain Management Offices of the location specified in the tender notice.				
ITT 25.1	If Tenderers are allowed to submit Tenders electronically, they shall follow the electronic tender submission procedures specified below. <i>Not Applicable</i>				
ITT25.8 T	The number of representatives of the Procuring Entity to sign is <i>One</i> (1)				
	[Authorized Official (name, designation, signature and date)]				
	Name KUNGU KIRA (Official of the procuring Entity issuing the invitation)				
	Designation: Head Supply Chain Management Services				
E. Eval	uation, and Comparison of Tenders				
ITT 30.3	The adjustment shall be based on the average price of the item or component as quoted in other substantially responsive Tenders. If the price of the item or component cannot be derived from the price of other substantially responsive Tenders, the Procuring Entity shall use its Lowest estimate.				
ITT 31.2	The error shall be considered a major deviation that leads to disqualification of the tender if the percentage of the error (error over the tender price quoted) is: $\pm 0.1\%$				
ITT 33.2	A margin of preference shall apply as provided in PPAD Act 2015 and Regulations 2020				
ITT 33.4	The invitation to tender is extended to all groups and does not qualify for reservations.				
ITT 34.1	At this time, the Procuring Entity <u>Not Applicable</u> [insert "intends" or "does not intend"] to execute certain specific parts of the Works by subcontractors selected in advance				
ITT 34.2	Contractor's may propose subcontracting: Maximum percentage of subcontracting permitted is: 40% of the total contract amount. Tenderers planning to subcontract more than 10% of total volume of work shall specify, in the Form of Tender, the activity (ies) or parts of the Works to be subcontracted along with complete details of the subcontractors and their qualification and				

	experience.		
ITT 34.3	The parts of the Works for which the Procuring Entity permits Tenderers to propose Specialized Subcontractors are designated as follows:		
	1. Electrical Installation Works (With attached specifications)		
	2. Mechanical Installation Works (With attached specifications)		
	For the above-designated parts of the Works that may require Specialized Subcontractors, the relevant qualifications of the proposed Specialized Subcontractors will be added to the qualifications of the		
ITT 35.2	Additional requirements apply. These are detailed in the evaluation criteria in Section III,		
(d)	Evaluation and Qualification Criteria.		
	In addition, the criteria in section III clause 2.0 (a), (b) and (c) shall be used.		
ITT 48.2	Additional requirements are: As detailed in the Qualification Criteria/Form		

	Tenderer for the purpose of evaluation.		
ITT 50.0	Tenderer for the purpose of evaluation. The procedures for making a Procurement-related Complaint are available from the PPRA website info@ppra.go.ke or complaints @ppra.go.ke. If a Tenderer wishes to make a Procurement-related Complaint, the Tenderer should submit its complaint following these procedures, in writing (by the quickest means available, that is either by hand delivery or email to: For the attention: Managing Director/CEO Procuring Entity: National Mining Corporation (NMC) Email address: md@nmckenya.go.ke In summary, a Procurement-related Complaint may challenge any of the following: (i) the terms of the Tender Documents; and (ii) The Procuring Entity's decision to award the contract.		

SECTION III - EVALUATION AND OUALIFICATION CRITERIA

10 GENERAL PROVISIONS

- This section contains the criteria that the Employer shall use to evaluate tender and qualify tenderers. No other factors, methods or criteria shall be used other than specified in this tender document. The Tenderer shall provide all the information requested in the forms included in Section IV, Tendering Forms. The Procuring Entity shall use the Standard Tender Evaluation Document for Goods and Works for evaluating Tenders.
- Wherever a Tenderer is required to state a monetary amount, Tenderers should indicate the Kenya Shilling equivalent using the rate of exchange determined as follows:
 - a) For construction turnover or financial data required for each year Exchange rate prevailing on the last day of the respective calendar year (in which the amounts for that year is to be converted) was originally established.
 - b) Value of single contract Exchange rate prevailing on the date of the contract signature.
 - (c) Exchange rates shall be taken from the publicly available source identified in the ITT 14.3. Any error in determining the exchange rates in the Tender may be corrected by the Procuring Entity.

13 EVALUATION AND CONTRACT AWARD CRITERIA

The Procuring Entity shall use the criteria and methodologies listed in this Section to evaluate tenders and arrive at the Lowest Evaluated Tender. The tender that (i) meets the qualification criteria, (ii) has been determined to be substantially responsive to the Tender Documents, and (iii) is determined to have the Lowest Evaluated Tender price shall be selected for award of contract.

2.0 PRELIMINARY EXAMINATION FOR DETERMINATION OF RESPONSIVENESS

Preliminary examination for Determination of Responsiveness

The Procuring Entity will start by examining all tenders to ensure they meet in all respects the eligibility criteria and other mandatory requirements in the ITT, and that the tender is complete in all aspects in meeting the requirements provided for in the preliminary evaluation criteria outlined below. The Standard Tender Evaluation Report Document for Goods and Works for evaluating Tenders provides very clear guide on how to deal with review of these requirements. Tenders that do not pass the Preliminary Examination will be considered non- responsive and will not be considered further.

3.0 TENDER EVALUATION (ITT 35)

Price	e evaluation: in addition to the criteria listed in ITT 35.2 (a) – (d) the following criteria shall apply:
(i)	Alternative Completion Times, if permitted under ITT13.2, will be evaluated as follows:
(ii)	Alternative Technical Solutions for specified parts of the Works, if permitted under ITT 13.4, will be evaluated as follows
(iii)	Other Criteria; if permitted under ITT 35.2(j):

.....

4.0 MULTIPLE CONTRACTS

Multiple contracts will be permitted in accordance with ITT 35.4. Tenderers are evaluated on basis of Lots and a lowest evaluated tenderer identified for each Lot. The Procuring Entity will select one Option of the two Options listed below for award of Contracts.

OPTION 1

- (i) If a tenderer wins only one Lot, the tenderer will be awarded a contract for that Lot, provided the tenderer meets the Eligibility and Qualification Criteria for that Lot.
- (ii) If a tenderer wins more than one Lot, the tender will be awarded a contract for all won Lots, provided the tenderer meets the aggregate Eligibility and Qualification Criteria for all the won Lots. The tenderer will be awarded only the combinations for which the tenderer qualifies and the others will be considered for award to second lowest the tenderers.

OPTION 2

The Procuring Entity will consider all possible combinations of won Lots [contract(s)] and determine the combination with the lowest evaluated price. Tenders will then be awarded to the Tenderer or Tenderers in the combination provided the tenderer meets the aggregate Eligibility and Qualification Criteria for all the won Lots.

5.0 ALTERNATIVE TENDERS (ITT 13.1)

Alternative Tenders (ITT 13.1)

An alternative if permitted under ITT 3.1, will be evaluated as follows:

The Procuring Entity shall consider Tenders offered for alternatives as specified in Part 2 - Works requirements. Only the technical alternatives, if any, of the Tenderer with the Best Evaluated Tender conforming to the basic technical requirements shall be considered by the Procuring Entity.

60 MARGIN OF PREFERENCE

- 61 If the TDS so specifies, the Procuring Entity will grant a margin of preference of fifteen percent (15%) to be loaded on evaluated prices of the foreign tenderers, where the percentage of shareholding of Kenyan citizens is less than fifty- one percent (51%).
- 62 Contractors shall be asked to provide, as part of the data for qualification, such information, including details of ownership, as shall be required to determine whether, according to the classification established by the Procuring Entity, a particular contractor or group of contractors qualifies for a margin of preference.
- After Tenders have been received and reviewed by the Procuring Entity, responsive Tenders shall be assessed to ascertain their percentage of shareholding of Kenyan citizens. Responsive tenders shall be classified into the following groups:
 - i) *Group A:* tenders offered by Kenyan Contractors and other Tenderers where Kenyan citizens hold shares of over fifty one percent (51%).
 - ii) *Group B*: tenders offered by foreign Contractors and other Tenderers where Kenyan citizens hold shares of less than fifty one percent (51%).
- All evaluated tenders in each group shall, as a first evaluation step, be compared to determine the lowest tender, and the lowest evaluated tender in each group shall be further compared with each other. If, as a result of this comparison, a tender from Group A is the lowest, it shall be selected for the award of contract. If a tender from Group B is the lowest, an amount equal to the percentage indicated in Item 6.1 of the respective tender price, including unconditional discounts and excluding provisional sums and the cost of day works, if any, shall be added to the evaluated price offered in each tender from Group B. All tenders shall then be compared using new prices with added prices to Group B and the lowest evaluated tender from Group A. If the tender from Group A is still the lowest tender, it shall be selected for award. If not, the lowest evaluated tender from Group B based on the first evaluation price shall be selected.

7. Post qualification and Contract ward (ITT 39), more specifically,

a) In case the tender was subject to post-qualification, the contract shall be awarded to the lowest

evaluated tenderer, subject to confirmation of pre-qualification data, if so required.

- b) In case the tender <u>was not subject to post-qualification</u>, the tender that has been determined to be the lowest evaluated tenderer shall be considered for contract award, subject to <u>meeting each of the following conditions</u>.

 - ii) Minimum <u>average</u> annual construction turnover of Kenya Shillings ______ [insert amount], equivalent calculated as total certified payments received for contracts in progress and/or completed within the last ______ [insert of year] years.
- iii) At least _______(insert_number) of contract(s) of a similar nature executed within Kenya, or the East African Community or a broad, that have been satisfactorily and substantially completed as a prime contractor, or joint venture member or sub-contractor each of minimum value Kenya shillings ______ equivalent.
- iv) Contractor's Representative and Key Personnel, which are specified as.....
- v) Contractors key equipment listed on the table "Contractor's Equipment" below and more specifically listed as [specify requirements for each lot as applicable]......
- iv) Other conditions depending on their seriousness.

a) **History of non-performing contracts**:

Tenderer and each member of JV in case the Tenderer is a JV, shall demonstrate that Non-performance of a contract did not occur because of the default of the Tenderer, or the member of a JV in the last <u>(specify years)</u>. The required information shall be furnished in the appropriate form.

b) Pending Litigation

Financial position and prospective long-term profit ability of the Single Tenderer, and in the case the Tenderer is a JV, of each member of the JV, shall remain sound according to criteria established with respect to Financial Capability under Paragraph (i) above if all pending litigation will be resolved against the Tenderer. Tenderer shall provide information on pending litigations in the appropriate form.

c) Litigation History

There shall be no consistent history of court/arbitral award decisions against the Tenderer, in the last

(specify years). All parties to the contract shall furnish the information in the appropriate form about any litigation or arbitration resulting from

contracts completed or on going under its execution over the years specified. A consistent history of awards against the Tenderer or any member of a JV may result in rejection of the tender.

QUALIFICATION FORM*

Note:

After tender opening, the tenders will be evaluated in 4 stages; namely:

- 1. Preliminary evaluation in 2 stages:
 - (a) Stage 1 For Main Contractor
 - (b) Stage 2 For Domestic Sub-Contractors
- 2. Detailed Technical Examination
- 3. Financial Evaluation
- 4. Recommendation for Award

Item No.	Qualification Subject	Qualification Requirement	Documents To be Completed/provided by Tenderer	For Procuring Entity's Use (Qualification met or Not Met)
		A. PRELIMINARY EVALUATION		
1.	Nationality	Nationality in accordance with ITT 3.6	Forms ELI - 1.1, 1.2 and 1.3, with attachments	
2.	Tax Obligations for Kenyan Tenderers	Has produced a current tax clearance certificate or tax exemption certificate issued by the Kenya Revenue Authority in accordance with ITT 4.14.	Provide Valid Tax Compliance Certificate	
3.	Company Registration	Has produced Valid Copy of certificate of incorporation/ Registration from the registrar of companies	Certified copy of Certificate of Incorporation or Registration as thecase may be (Certified by Commissioner of Oaths)	
4.	Current Business Permit	Has produced a Copy of Valid Current Single Business permitfrom the County Government (For the year 2023)	Certified copy of Single Business Permit from the County Government (Certified by Commissioner for Oaths)	
5.	TELECOMMUNICATIONS CONTRACTOR (TEC	Must submit a copy of the Communications Authority of Kenya (CAK) valid License as duly Licensed TELECOMMUNICATIONS CONTRACTOR (TEC) for structured cabling (Shall be Verified Online)	Must submit a copy of the Communications Authority of Kenya (CAK) valid License as duly Licensed TELECOMMUNICATIONS CONTRACTOR (TEC) for structured cabling (Shall be Verified Online)	
6.	Eligibility	Has produced a valid Copy of CR12 from the department of the registrar within the last Six (6) Months and National Identity Card(s) for all Directors including for Sole Proprietorship/Partnership.	Certified copy of CR12 & NationalIdentity Card for the all Directors (Certified by Commissioner for	

		Oaths)	
Declaration of Fair employment laws a practices	nd Bidders shall declare they are not guilty of any serious violation of fair employment laws and practices and will be bound to abide by the industry CBA at minimum	Form CON - 2	
Serialization of the Bid	Bidders shall sequentially serialize all pages of each tender submitted. Any written Pages or document attached or inserted Documents MUST be sequentially serialized.	The Serialization MUST be numerically sequential starting from Numeric 1 to 'n', with 'n' being the last page of the bid document.	
Completeness of tender document	The person or persons signing the bid shall initial all pages of the bid where entries have been made.	All pages with entries (Typed or handwritten) must be initialed. Any alterations made in the tender document must be countersigned.	
Appendix to Form of Bid	Form properly filled & signed	Appendix to Form of Bid in the Prescribed Format	
State- owned Enterprise	Meets conditions of ITT 3.8	Forms ELI - 1.1 and 1.2, with attachments	
PPRA Eligibility	Not having been declared ineligible by the PPRA as described in ITT 3.7	Form of Tender - Form SD 1	
Submitted Tender Document	✓ Tape-Bound Tender Document (The tender document MUST be submitted in full without any alteration)	Tender Document in the PrescribedFormat	
Conflict of Interest	No conflicts of interest in accordance with ITT 3.3	Form of Tender	

7.	National Construction Authority	Valid copy of NCA 1,2,3or 4 registration certificates-and License Builder's Work Valid copy of NCA 1,2,3 or 4 registration certificates and License - Mechanical works Valid copy of NCA 1,2,3 Or 4 registration certificates-Electrical works and License works ICT Authority (ICTA 1) ICT Networking Certificate (Shall be Verified Online)	Valid copy of NCA 1,2,3 or 4 registration certificates-and License Builder's Work Valid copy of NCA 1,2,3 or 4 registration certificates and License -Mechanical works Valid copy of NCA 1,2,3 Or 4 registration certificates-Electrical works and License works ICT Authority (ICTA 1) ICT Networking Certificate (Shall be Verified Online) (Certified by Commissioner for Oaths)
8.	Special Power of Attorney	Has produced Written Special Power of Attorney signed and stamped (Exempt in the case of one of directors signing all the relevant documents)	Written Special Power of Attorney signed and stamped (Certified by Commissioner of Oaths)
9.	Form of Tender	Has produced duly filled, signed and stamped Form of Tender	Duly filled, signed and stamped Form of Tender. MUST be provided in the Bidder's company letter head.
10.	Tenderer's Eligibility	Has produced duly filled, signed and stamped Confidential Business Questionnaire	Duly filled, signed and stamped Confidential Business Questionnaire Filled all required information
11.	Conflict of Interest	No conflicts of interest in accordance with ITT 3.3	Duly filled disclosure of interest Form in the Confidential Business Questionnaire
12.	Public Procurement Regulatory Authority (PPRA) Eligibility	Not having been declared ineligible by the PPRA as described in ITT 3.7	Duly filled and signed self-declaration Form SD 1
13.	Certificate of Independent Tender Determination	Has filled, signed and stamped Certificate of Independent Tender Determination	Duly filled and signed Certificate of Independent Tender Determination
14.	Anti-Corruption Declaration	Not having been involved in corrupt, coercive, obstructive or fraudulent practice in ITT 3.4	Duly filled and signed self- declaration Form SD 2
15.	State-Owned Enterprise	Meets conditions of ITT 3.8	Attach copies of certified documents stated in Forms ELI - 1.1 and 1.2
16.	Goods, equipment and services to be supplied under the contract	To have their origin in any country that is not determined ineligible under ITT 4.1	Forms ELI - 1.1 and 1.2 with attachments

17.	History of Non-Performing Contracts	Non-performance of a contract did not occur as a result of contractor default for the last three (3) years. Non-performance shall be deemed to have occurred by evidence of: Termination Letter Liquidated Damages	Form CON-1 If a bidder fails to disclose, shall be disqualified Reference to be made to procuring Authority's records
18.	Suspension Based on Execution of Tender/Proposal Securing Declaration by the Procuring Entity	Not under suspension based on-execution of a Tender/Proposal Securing Declaration pursuant to ITT 19.9	Form of Tender
19.	Pending Litigation	Tender's financial position and prospective long-term profitability still sound according to criteria established in 3.1 and assuming that all pending litigation will NOT be Resolve against the Tenderer.	Form CON - 2
20.	Proof of ownership	Submission of valid CR12 form showing the list directors /shareholding (issued within the last Six Months) or National Identity Card for Sole Proprietor including the domestic sub-contractors	Submission of valid CR12 form showing the list directors /shareholding (issued within the last Six Months) or National Identity Card for Sole Proprietor including the domestic sub-contractors (Certified by Commissioner for Oaths)
21.	Priced Bill of Quantities	 Fill all rates, and amounts, NO Alterations of the Quantities accepted, All bidders own Corrections must be Countersigned NO Errors noted in the Bills of Quantities. 	Bills of Quantity in the Prescribed Format
22.	NHIF	Provide documentary evidence of being duly registered with the National Hospital Insurance Fund and having a valid NHIF compliance certificate (Shall be Verified)	MUST Provide documentary evidence of being duly registered with the National Hospital Insurance Fund and having a valid NHIF compliance certificate (Shall be Verified)
23.	NSSF	Provide documentary evidence of being duly registered with the National Social Security Fund and having a valid NSSF compliance certificate. (Shall be Verified)	MUST Provide documentary evidence of being duly registered with the National Social Security Fund and having a valid NSSF compliance certificate. (Shall be Verified)

20.	Litigation History	No consistent history of court/arbitral award decisions against the Tenderer for the last three (3) years.	Form CON - 1
	Pending Litigation	Tender's financial position and prospective long-term profitability still sound according to Qualification Criteria 6(d) & 6(e) and assuming that all pending litigation will NOT be resolved against the Tenderer.	Form CON - 1
21.	Bank Reference Letter	Has produced Letter of Authority to seek references from Tenderer's bank	Letter to seek reference from Tenderer's bank duly signed and stamped by Director of the firm
	Declaration of Knowledge of Site /Pre- Bid Conference	Attend Pre-Tender Site Visits as per TDS, ITT 5.2	Form CON - 3
22.	Tender Security	Tender Security document	Form in the Prescribed Format Amount of Kshs 1,000,000 in the form of Guarantee from Reputable Bank or Insurance Company approved by PPOA
24.	Domestic Sub-Contractor's Agreement	Has produced duly filled, signed and stamped Agreement dated within the period of tender for this works between the Main contractor and the: (a) Electrical Installation Works Sub-Contractor (b) Mechanical Installation Works Sub-Contractor Stating that if the main contractor is awarded the contract, they shall work with the firms as their domestic subcontractors. The agreement must be witnessed by an Attorney / Advocate of Law (Not necessary if the main contractor is registered for specialist works)	Duly filled, signed and stamped Agreement with domestic subcontractors Witnessed by an Attorney / Advocate of Law

Note: - Only tenderers who fully meet the preliminary evaluation stage requirements shall proceed to technical evaluation. The rest shall stand disqualified.

- ALL certifications MUST be done by the Commissioner for OATHS in GOOD STANDING WITH LSK AND NOT ADVOCATES.
- Preliminary Evaluation for the proposed specialist works listed under ITT 34.3 to be as contained in this volume as per the section below:
 - Order of Evaluation of works will be as follows:
 - (i) Preliminary Evaluation of Main Works
 - (ii) Preliminary Evaluation of Electrical Works (Includes evaluation of technical specifications)
 - (iii) Preliminary Evaluation of Mechanical Works (Includes evaluation of technical specifications)
 - (iv) Technical Evaluation of Main Works

- (v) Technical Evaluation of Electrical Works
- (vi) Technical Evaluation of Mechanical Works
- Preliminary and Technical Evaluation for the Proposed Electrical Installation Works are listed in the volumes / following sections: ELECTRICAL INSTALLATION WORKS (VOLUME 2 OF 4)
- Preliminary and Technical Evaluation for the Proposed Electrical Installation Works are listed in the volumes / following sections: MECHANICAL INSTALLATION WORKS (VOLUME 3 OF 4)

Item No.	Qualification Subject	Qualification Requirement	Documents To be Completed/provided by Tenderer	For Procuring Entity's Use (Qualification met or Not Met)
		B) TECHNICAL EVALUATION		
1.	Financial Capabilities The Tenderer shall submit the audited balance sheets or, if not required by the laws of the Tenderer's country, other financial statements acceptable to the Procuring Entity, for the last Three (3) years (2022, 2021 & 2020) shall be submitted and must demonstrate the current soundness of the Tenderer's financial position and indicate its prospective long-term profitability.		Form FIN - 3.1, with attachments	0-6 marks
2.	Average Annual Construction Turnover	The Tenderer shall demonstrate that it has a minimum average annual construction turnover of Kenya Shillings 60,000,000.00 , equivalent calculated as total certified payments received for contracts in progress and/or completed within the last 3 years, divided by 3 years		
3.	Financial Resources			0-5 marks
4.	Current Contract Commitments / Works in Progress	Tenderers should provide information on their current commitments on all contracts that have been awarded, or for which a letter of intent or acceptance has been received, or for contracts approaching completion, but for which an unqualified, full completion certificate has yet to be issued. (Tenderer to attach evidence such as copies of letter of award, Signed contract and copies of interim payment)	Form FIN - 3.4 with attachments	0-4 marks

5.	General Construction Experience	A minimum of Five (5) contracts as Experience under		0-5 marks
		construction contracts in the role of prime contractor, JV	Duly filled and signed Form EXP – 4.1	
		member, sub-contractor, or management contractor for at		
		least the last 3 years, starting 1st January 2020		

4.	Specific Construction & Contract Management Experience	A minimum number of Four (4) similar contracts specified below that have been satisfactorily and substantially completed as a prime contractor, joint venture member, management contractor or subcontractor between <i>1st January 2020</i> and tender submission deadline i.e4 (number) contracts, of Minimum value Kenya Shillings 120,000,000.00 equivalent. (CUMULATIVELY)	Duly filled and signed Form EXP 4.2(a) complete with award letters and completion certificates.	0-20 marks
		Bidders shall attach copies of the following: a) Letters of Award or, b) Signed Completion Certificate for the respective projects. Or c) If project is ongoing it must be at least 80% complete Bidder to attach copies of interim payment certificates		
		The similarity shall be based on the physical size, complexity, methods/technology and/or other characteristics described in the Bills of Quantities and Drawings. Summation of number of small value contracts (less than thevalue specified under requirement) to meet the overall requirement will not be accepted. Substantial completion shall be based on 80% or more works		
		completed under the contract. For contracts under which the Bidder participated as a joint venture member or sub-contractor, only the Bidder's share, by value, shall be considered to meet this requirement.		
5.	Work Methodology, safety methodology and Programme of Works.	Submit a brief Work methodology highlighting how the works will be undertaken and Programme of Works indicating timelines for completion.	Provide Work Methodology and Programme of Works that is within the stipulated period for undertaking the works.	0-12 marks (4 marks each)

6.	Contractors Key Equipment	 The tenderer shall: Provide evidence of minimum Six (6) relevant transport machinery and minimum Ten (10) relevant equipment to be used for the works. If the transport machinery is owned, must provide CLEAR copies of logbook or proof of ownership / lease agreements and copies of purchase receipts / invoices for equipment owned by the firm If equipment is hired or leased from a private firm, 	Form EQU: Equipment Equipment owned tipper/pick ups Equipment leased tipper/pick ups	0-10 marks 0-5 marks
		the tenderer to provide a commitment letter from the lessor of the equipment addressed to the CHIEF EXECUTIVE OFFICER – NATIONAL MINING CORPORATION indicating that the lessor shall avail the equipment upon award of the tender and submit a copy of a written agreement to lease between lessee and lessor indicating list of equipment and their corresponding copies of log books or proof of ownership by lessor; (Except if Lease Agreement is from Mechanical Transport Division (MTD) – State Department for Transport) The equipment listed shall be available on site when required	(at least one equipment)	
7.	Contractor's Representative and KeyPersonnel	 a) 1No. Project Manager Minimum qualifications and technical experience Bachelor's degree in Architecture, Quantity Surveying, Construction Management or Civil / Structural Engineering. Registered Professional with the respective registration bodies Engineers Board of Kenya (EBK) or Board of Registration of Architects and Quantity Surveyors (BORAQS) with a valid practicing license - Mandatory General Experience -15 years. Specific experience on Construction of building works - 10 years. 	Form PER-1& Form PER-2	0-6 marks
		b) 1No. Site Supervisor Minimum qualifications and technical experience 1. Bachelor's degree in Architecture, Quantity Surveying, Construction Management or Civil / Structural Engineering.		0-5 marks

	 General Experience –10 years. Specific experience on Building Interior works – 5 years. 	
	 c) 2No. Site Agents Minimum qualifications and technical experience 1. Higher Diploma in Building Construction or equivalent. 2. Specific experience on Construction of building works – 10 years. 	0-6 marks
	 d) 2No. Foremen <u>Minimum qualifications and technical experience</u> 1. Certificate - Building Construction or equivalent 2. Experience - 5 years 	0-6 marks
	e) 4No. Artisans Minimum qualifications and technical experience 1 Trade Test certificate in relevant field 2 Experience-5 years	0-8 marks
	f) 1No. Occupational Health and Safety Personnel Qualifications and technical experience 1. Certificate- Occupational Safety and Health 2. Experience – 5 years	0-2 marks
VP Piddove attaining 000/ from th	Note: Certified copies of certificates to be provided as evidence.	1.0. 1

NB; Bidders attaining 80% from the Technical Evaluation will proceed to Financial Evaluation The rest shall stand disqualified.

C) FINANCIAL EVALUATION:

Upon completion of the technical evaluation, bidders who qualify will be submitted to a detailed financial evaluation involving checking of the consistency of tender rates and any arithmetic errors in the submitted tender as per the criteria listed in **ITT 31.0**, **ITT 37.0**, **ITT 38.0** and its sub paragraphs. Recommendation for award of Contract shall done to the **Lowest Evaluated Tender**, subject to Post Qualification Evaluation.

D) POST QUALIFICATION EVALUATION:

The procuring entity shall conduct due diligence for the purpose of satisfying itself that the information provided in the lowest evaluated tender is accurate.

The lowest evaluated tender shall be rejected if misrepresentation of information or facts is detected during post qualification evaluation.

SECTION IV - TENDERING FORMS

QUALIFICATION FORMS

1. FOREIGN TENDERERS 40%RULE

Pursuant to ITT 3.9, a foreign tenderer must complete this form to demonstrate that the tender fulfils this condition.

ITEM	Description of Work Item	Describe location of Source	COST in K. shillings	Comments, if any
A	Local Labor	Source	it. Sililings	
1				
2				
3				
4				
5				
В	Sub contracts from Local source	es	•	
1				
2				
3				
4				
5				
С				
1				
2				
3				
4				
5				
D				
1				
2				
3				
4				
5				
Е				
1				
2				
3				
4				
5				
6		7.100		
	TOTAL COST LOCAL CONTE		XXXXX	
	PERCENTAGE OF CONTRAC	T PRICE		

2. FORM EQU: EQUIPMENT

The Tenderer shall provide adequate information to demonstrate clearly that it has the capability to meet the requirements for the key equipment listed in Section III, Evaluation and Qualification Criteria. A separate Form shall be prepared for each item of equipment listed, or for alternative equipment proposed by the Tenderer.

T	~#		
Item of equip	ment		
Equipment information	Name of manufacturer	Model and power rating	
	Capacity	Year of manufacture	
	Current location		
	Indicate source of the equipment ☐ Owned ☐ Rented ☐ Lease	d □ Specially manufactured	
Omit the follow	ing information for equipment owned by	the Tenderer.	
Owner	Name of owner		
	Address of owner		
	Telephone	Contact name and title	
	Fax	Telex	
Agreements	Details of rental / lease / manufacture ag	greements specific to the project	

3. <u>FORM PER -1</u>

Contractor's Representative and Key Personnel Schedule

Tenderers should provide the names and details of the suitably qualified Contractor's Re presentative and Key Personnel to perform the Contract. The data on their experience should be supplied using the Form PER-2 below for each candidate.

Contractor' Representative and Key Personnel

1.	Title of position: Contractor's Representative		
	Name of candidate:	1	
	Duration of	[insert the whole period (start and end dates) for which this position	
	appointment:	will be engaged	
	Time	[insert the number of days/week/months/ that has been scheduled for	
	commitment: for	this position]	
	this position:		
	Expected time	[insert the expected time schedule for this position (e.g. attach high	
	schedule for this	level Gantt chart]	
	position:		
2.	Title of position: /	J	
	Name of candidate		
	Duration of	[insert the whole period (start and end dates) for which this position	
	appointment:	will be engaged]	
	Time	[insert the number of days/week/months/ that has been scheduled for	
	commitment: for	this position]	
	this position:		
	Expected time	[insert the expected time schedule for this position (e.g. attach high	
	schedule for this	level Gantt chart]	
	position:		
3.	Title of position: [<u> </u>	
	Name of candidate		
	Duration of	[insert the whole period (start and end dates) for which this position	
	appointment:	will be engaged]	
	Time	[insert the number of days/week/months/ that has been scheduled for	
	commitment: for	this position]	
	this position:		
	Expected time	[insert the expected time schedule for this position (e.g. attach high	
	schedule for this	level Gantt chart]	
4	position:	7	
4.	Title of position: /		
	Duration of	[insert the whole period (start and end dates) for which this position	
	appointment:	will be engaged	
	Time	[insert the number of days/week/months/ that has been scheduled for	
	commitment: for	this position	
	this position:	this position]	
l	Expected time	[insert the expected time schedule for this position (e.g. attach high	
	schedule for this	[level Gantt chart]	
	position:	lever outility	
5.	Title of position: fin	sert title]	
	Name of candidate		
	Duration of	[insert the whole period (start and end dates) for which this position	
	appointment:	will be engaged	
	Time	[insert the number of days/week/months/ that has been scheduled for	
	commitment: for	this position]	
	this position:		
	Expected time	[insert the expected time schedule for this position (e.g. attach high	
	schedule for this	level Gantt chart]	
	position:		

4. **FORM PER - 2:**

Resume and Declaration - Contractor's Representative and Key Personnel.

Name of Tend	arar		
Name of Tend	icici		
n ii Funis			
Position[# I][t	itle of position from Form PER-1]		
Personnel	Name:	Date of birth:	
information			
	Address:	E-mail:	
		D man.	
	Professional qualifications:		
	Academic qualifications:		
	Language proficiency: [language and levels of speaking, reading and writing skills]		
		J 1	
Details	İ		
	Address of Procuring Entity:		
	Telephone:	Contact (manager / personnel officer):	
		commer (manager / personaler emeer).	
	Fax:		
	I dA.		
	Jobtitle:	Years with present Procuring Entity:	

Summarize professional experience in reverse chronological order. Indicate particular technical and managerial experience relevant to the project.

Project	Role	Duration of involvement	Relevant experience
[main project details]	[role and responsibilities on the project]	[time in role]	[describe the experience relevant to this position]

Declaration

I, the undersigned [insert either "Contractor's Representative" or "Key Personnel" as applicable], certify that to the best of my knowledge and belief, the information contained in this Form PER-2 correctly describes myself, my qualifications and my experience.

I confirm that I am available as certified in the following table and throughout the expected time schedule for this position as provided in the Tender:

Commitment	Details
Commitment to duration of contract:	[insert period (start and end dates) for which this Contractor's Representative or Key Personnel is available to work on this contract]
Time commitment:	

I understand that any misrepresentation or omission in this Form may:

- a) be taken into consideration during Tender evaluation;
- b) result in my disqualification from participating in the Tender;
- c) Result in my dismissal from the contract.

-,
Name of Contractor's Representative or Key Personnel: [insert name]
Signature
Date: (day month year):
Counter signature of authorized representative of the Tenderer:
Signature:
Date: (day month year):

5. TENDERERS QUALIFICATION WITHOUT PREQUALIFICATION

To establish its qualifications to perform the contract in accordance with Section III, Evaluation and Qualification Criteria the Tenderer shall provide the information requested in the corresponding Information Sheets included hereunder.

5.1 FORM ELI -1.1 TENDERER INFORMATION FORM Date:__ ITT No. and title: Tenderer's name In case of Joint Venture (JV), name of each member: Tenderer's actual or intended country of registration: [indicate country of Constitution] Tenderer's actual or intended year of incorporation: Tenderer's legal address [in country of registration]: Tenderer's authorized representative information Name: Address: Telephone/Fax numbers: E-mail address: 1. Attached are copies of original documents of ☐ Articles of Incorporation (or equivalent documents of constitution or association), and/or documents of registration of the legal entity named above, in accordance with ITT 3.6 ☐ In case of JV, letter of intent to form JV or JV agreement, in accordance with ITT 3.5 ☐ In case of state-owned enterprise or institution, in accordance with ITT 3.8, documents establishing: Legal and financial autonomy Operation under commercial law Establishing that the Tenderer is not under the supervision of the Procuring Entity 2. Included are the organizational chart, a list of Board of Directors, and the beneficial ownership.

52 FORM ELI -1.2

Tenderer's JV Information Form (to be completed for each member of Tenderer's JV)

Date:
ITT No. and title:
Tenderer's JV name:
JV member's name:
JV member's country of registration:
JV member's year of constitution:
JV member's legal address in country of constitution:
JV member's authorized representative information
Name:Address:
Telephone/Fax numbers:
E-mailaddress:
Attached are copies of original documents of
☐ Articles of Incorporation (or equivalent documents of constitution or association), and/or registration
documents of the legal entity named above, in accordance with ITT 3.6.
☐ In case of a state-owned enterprise or institution, documents establishing legal and financial autonomy, operation in accordance with commercial law, and that they are not under the supervision of the Procuring Entity, in accordance with ITT 3.5.
2. Included are the organizational chart, a list of Board of Directors, and the beneficial ownership.

53 <u>FORM CON –2</u>

Historical Contract Non-Performance, Pending Litigation and Litigation History

Tenderer's	Name:				
Date:					
JV Membe ITT No. ar	r's Name nd title:				
Non-Per	formed Contracts in	n accordance with Section III, Evaluation and Qualification C	Criteria		
Evalu Contr Quali	ation and Qualificated act(s) not performe fication Criteria, reconstruction	nce 1 st January [insert year] specified in Section III, Evaluation	uation and		
Year		Contract Identification	Total Contract Amount (current value, currency, exchange rate and Kenya Shilling equivalent)		
[insert year]					
Pending	Litigation, in accord	lance with Section III, Evaluation and Qualification Criteria	,		
Facto Pendi	r 2.3.	ccordance with Section III, Evaluation and Qualification Cr	•		

Year of dispute (currency)		e Contract Identification	Total Contract Amount (currency), Kenya Shilling Equivalent (exchange rate)	
		Contract Identification: Name of Procuring Entity: Address of Procuring Entity: Matter in dispute: Party who initiated the dispute: Status of dispute:		
		Contract Identification: Name of Procuring Entity: Address of Procuring Entity: Matter in dispute: Party who initiated the dispute: Status of dispute:		
Litigation H	istory in accordance with	Section III, Evaluation and Qualification Criteria	ia	
Factor 2.4	4.	nce with Section III, Evaluation and Qualification with Section III, Evaluation and Qualification Crit		
Year of award	Outcome as percentage of Net Worth	Contract Identification	Total Contract Amount (currency), Kenya Shilling Equivalent (exchange rate)	
[insert year]	[insert percentage]	Contract Identification: [indicate complete contract name, number, and any other identification]	[insert amount]	
		Name of Procuring Entity: [insert full name] Address of Procuring Entity: [insert street/city/country]		
		Matter in dispute: [indicate main issues in dispute]		
		Party who initiated the dispute: [indicate "Procuring Entity" or "Contractor"] Reason(s) for Litigation and award decision [indicate main reason(s)]		

Include details relating to potential bid-rigging practices such as previous occasions where tenders were withdrawn, joint bids with competitors, subcontracting work to unsuccessful tenderers, etc.

54 FORM FIN -3.1.:

Financial Situation and Performance
Tenderer's Name:
Date:
JV Member's Name
ITT No. and title:
5.41 Elemental Data

5.4.1. Financial Data

Type of Financial information in	Historic information for previousyears,				
(currency)	(amount in currency, currency, exchange rate*, USD equivalent)				
	Yearl	Year2	Year 3	Year4	Year 5
Statement of Financial Position (I	nformation f	rom Balance S	heet)		
Total Assets (TA)					
Total Liabilities (TL)					
Total Equity/Net Worth (NW)					
Current Assets (CA)					
Current Liabilities (CL)					
Working Capital (WC)					
Information from Income Statem	Information from Income Statement				
Total Revenue (TR)					
Profits Before Taxes (PBT)					
Cash Flow Information					
Cash Flow from Operating Activities					

^{*}Refer to ITT 15 for the exchange rate

Detailed Financial Situation Evaluation

No.	Description	Auditors Assessment 2020	Auditors Assessment 2021	Auditors Assessment 2022	Evaluation Score Award Criteria
1.	Financial Ratios				Max score=4 Marks
a.	Current Ratio= <u>Current Assets</u> Current Liabilities				Current Ratio more than 1 = 1 marks
b.	Debt to Equity Ratio = Total Liabilities Total Equity				Equity Capital Ratio less than 1 = 1 Marks
c.	Working Capital = Current Assets- Current Liabilities				Positive Working Capital = 1 marks
d.	Operating Cash Flow Ratio = Cash Flow from Operations Current Liabilities				Operating Cash- flow more than 1 = 1 marks
2.	Working Capital in KS	Shs	•••••		Working Capital is equal or more than 10% of bid price = 4 Marks

The above Financial Ratios have to be derived from first Principles from the Audit Statements. The Auditor who has undertaken the analysis has to demonstrate the financial ratios and append his signature and stamp to the Document as below:

The Auditor shall be required to provide his/her workings and demonstrate the source of the workings from the various Audited statements by including the Page Numbers and references of the source of the figures used in the computation of the assigned values.

The Auditor undertaking the above Financial Analysis MUST duly fill the Contact Sheet below in all aspects and attach current annual practising license.

CPA: Name		
ICPAK Number		
Telephone Number		
Email Address		
Postal Address		
Physical Address		
Contact Person		
Mobile Contact of the		
Contact Person		
Signature		
Date		
Personal/Corporate		
Stamp		
Ratios attested by the Compa	ny Directo	tor:
Director's Name		
ID/Passport Number		
Telephone Number		
Email Address		
Postal Address		
Physical Address		
Signature		
Date		
Personal/Corporate		
Stamp		

542 Sources of Finance

Specify sources of finance to meet the cash flow requirements on works currently in progress and for future contract commitments.

No.	Source of finance	Amount (Kenya Shilling equivalent)
1		
2		
3		

543 Financial documents

- a) reflect the financial situation of the Tenderer or in case of JV member, and not an affiliated entity (such as parent company or group member).
- b) Be independently audited or certified in accordance with local legislation.
- c) Be complete, including all notes to the financial statements.
- d) Correspond to accounting periods already completed and audited.

Attached are copies of financial statements for the	years required above; and
complying with the requirements.	

^{&#}x27;If the most recent set of financial statements is for a period earlier than 12 months from the date of Tender, the reason for this should be justified.

55 **FORM FIN – 3.2:**

Average Annual Construction Turnover	
Tenderer's Name:	
Date:	
JV Member's Name	<u> </u>
ITT No. and title:	

Annual Turnover Data (Construction Only)						
Year	Amount Currency	Exchange Rate	Kenya Shilling Equivalent			
2022	[Insert amount and indicate currency]					
2021						
2020						
Average Annual Construction Turnover *						

^{*} See Section III, Evaluation and Qualification Criteria, Sub-Factor 3.2.

5.6 FORMFIN-3.3:

Financial Resources

Specify proposed sources of financing, such as liquid assets, unencumbered real assets, lines of credit, and other financial means, net of current commitments, available to meet the total construction cash flow demands of the subject contractor contracts as specified in Section III, Evaluation and Qualification Criteria.

Fina	Financial Resources										
No.	Source of financing	Amount (Kenya Shilling equivalent)									
1											
2											
3											
4											

5.7 FORMFIN-3.4:

Current Contract Commitments / Works in Progress

Tenderers and each member to a JV should provide information on their current commitments on all contracts that have been awarded, or for which a letter of intent or acceptance has been received, or for contracts approaching completion, but for which an unqualified, full completion certificate has yet to be issued.

Cur	rent Contract Commit	ments			
No.	Name of Contract	Procuring Entity's Contact Address, Tel,	Valueof Outstanding Work [Current Kenya Shilling /month Equivalent]	Estimated Completion Date	Average Monthly Invoicing Over Last Six Months [Kenya Shilling /month)]
1					
2					
3					
4					
5					

58 FORM EXP -4.1

General Construction Experience

Гenderer's Name:		
Date:	-	
IV Member's Name		
ITT No. and Title:		

Page ______of _____Pages

Starting Year	Ending Year	Contract Identification	Role of Tenderer
		Contract name:	
		Contract name: Brief Description of the Works performed by the Tenderer: Amount of contract: Name of Procuring Entity: Address:	
		Contract name: Brief Description of the Works performed by the Tenderer: Amount of contract: Name of Procuring Entity: Address:	

59 FORM EXP - 4.2(a)

Tenderer's Name:				
Date:				
JV Member's Name				
ITT No.and title:				_
Similar Contract No.	Information			
Similar Contract No.	information			
Contract Identification				
Award date				
Completion date				
Role in Contract	Prime Contractor	Member in JV	Management Contractor	Sub- contractor
Total Contract Amount		•	Kenya Shilling	
If member in a JV or sub-contractor, specify participation in total Contract amount				
Procuring Entity's Name:		1		
Address:				
Telephone/fax number E-mail:				

5.10 FORM EXP - 4.2 (a) (cont.)

Specific Construction and Contract Management Experience (cont.)

Similar Contract No.	Information
Description of the similarity in accordance	
with Sub-Factor 4.2(a) of Section III:	
1. Amount	
Physical size of required works	
items	
 Complexity 	
4. Methods/Technology	
Construction rate for key activities	
6. Other Characteristics	

5.10 FORM EXP - 4.2 (b)

Construction Experience in Key Activities

Tenderer's Name: Date:					
Tenderer's JV MemberName:					
All Sub-contractors for key activities must contractors for key activities must controlled and Qualification Criteria, Sub-Figure 1. Key Activity No One:		ormatio	on in this	form as per IT	T 34 and Section
	Informatio	n			
Contract Identification					
Award date					
Completion date					
Role in Contract	Prime Contractor	Member in			Sub-contractor
Total Contract Amount				Kenya Shillir	ıg
Quantity (Volume, number or rate of production, as applicable) performed under the contract per year or part of the year	Total quantithe contract	y in		ercentage articipation	Actual Quantity Performed (i) x (ii)
Yearl					
Year 2					
Year 3					
Year 4					
Procuring Entity's Name:					
Address: Telephone/fax number E-mail:					
Description of the key activities in accordance with Sub-Factor 4.2(b) of Section III:					

 $[\]overline{^{2}_{\it If\, applicable}}$

OTHER FORMS

6. FORM OF TENDER

INSTRUCTIONS TO TENDERERS

- (i) The Tenderer must prepare this Form of Tender on stationery with its letterhead clearly showing the Tenderer's complete name and business address.
- (ii) All italicized text is to help Tenderer in preparing this form.
- (iii) Tenderer must complete and sign and TENDERER'S ELIGIBILITY- CONFIDENTIAL BUSINESS QUESTIONNAIRE, CERTIFICATE OF INDEPENDENT TENDER DETERMINATION and the SELF DECLARATION OF THE TENDERER, all attached to this Form of Tender.
- i) The Form of Tender shall include the following Forms duly completed and signed by the Tenderer.
- A) Tenderer's Eligibility- Confidential Business Questionnaire
- B) Certificate of Independent Tender Determination
- C) Self-Declaration of the Tenderer

FORM OF TENDER

Date of this Tender submission: As indicated in the Tender Notice

Invitation to Tender No.: NMC/OT/002/2023-2024

Alternative No.: [Not Applicable]

To: MANAGING DIRECTOR/CEO

NATIONAL MINING CORPORATION (NMC) WORKS BUILDING 2ND FLOOR, NGONG ROAD, NAIROBI P. O. BOX 30009-00100, NAIROBI.

We, the undersigned, declare that:

- a) *No reservations:* We have examined and have no reservations to the tendering document, including Addenda issued in accordance with Instructions to Tenderers (ITT);
- b) Eligibility: We meet the eligibility requirements and have no conflict of interest in accordance with ITT4;
- c) *Tender-Securing Declaration:* We have not been suspended nor declared ineligible by the Procuring Entity based on execution of a Tender-Securing Declaration or Proposal-Securing Declaration in Kenya in accordance with ITT 4.8.
- d) *Conformity:* We offer to execute in conformity with the tendering document and in accordance with the construction or service schedule the following Works:

PROPOSED OFFICE PARTITIONING AND REFURBISHMENT WORKS TO CREATEOFFICE SPACE ON 3rd AND 4th FLOORS AT KWFT CENTRE - NAIROBI

e)	1 e	nde	er I	ric	ce:	In	ie t	ota	u p	oric	ce	OÏ	Ol	ır	16	enc	lei	18	S [1	naı	me	O	r c	uri	er	су	7] (an	no	un	t ii	ıf	igi	ire	es c	ınc	d v	voi	rds	5).	
																																								• • •	

- f) *Combined Price:* We hereby confirm that our combined price for Rehabilitation Works and Improvement Works does not exceed the threshold given in the TDS ITT 37.5, which is [insert percentage of the total contract price].
- g) *Tender Validity Period*: Our Tender shall be valid for a period specified in TDS 18.1 (or as amended if applicable) from the date fixed for the Tender submission deadline specified in TDS 22.1 (or as amended if applicable), and it shall remain binding upon us and may be accepted at any time before the expiration of that period;
- h) *Performance Security:* If our Tender is accepted, we commit to obtain a Performance Security in accordance with the tendering document;
- i) *One Tender per Tenderer:* We are not submitting any other Tender (s) as an individual Tenderer, and we are not participating in any other Tender(s) as a Joint Venture member or as a subcontractor, and meet the requirements of ITT 4.4, other than alternative Tenders submitted in accordance with ITT 13;
 - a) *Suspension and Debarment:* We, along with any of our subcontractors, suppliers, consultants, manufacturers, or service providers for any part of the contract, are not subject to, and not controlled by any entity or individual that is subject to, a temporary suspension or a debarment imposed by the Procuring Entity. Further, we are not ineligible under Kenya laws or official regulations or pursuant to a decision of the United Nations Security Council;
 - b) *State-owned enterprise or institution:* [select the appropriate option and delete the other] [We are not a state-owned enterprise or institution] / [We are a state-owned enterprise or institution but meet the requirements of ITT 4.7];
 - c) *Commissions, gratuities and fees:* We have paid, or will pay the following commissions, gratuities, or fees with respect to the Tendering process or execution of the Contract: [insert complete name of each Recipient, its full address, the reason for which each commission or gratuity was paid and the amount and currency of each such commission or gratuity].

Name of the recipient	Address	Reason	Amount

(If none has been paid or is to be paid, indicate "none.").

- d) *Binding Contract:* We understand that this Tender, together with your written acceptance thereof included in your Form of Acceptance, shall constitute a binding contract between us, until a formal contract is prepared and executed;
- e) *Not Bound to Accept:* We understand that you are not bound to accept the lowest evaluated cost Tender, the Best Evaluated Tender or any other Tender that you may receive;
- f) *Fraud and Corruption:* We hereby certify that we have taken steps to ensure that no person acting for us or on our behalf engages in any type of Fraud and Corruption;
- g) Collusive practices: We hereby certify and confirm that the tender is genuine, non-collusive and made with the intention of accepting the contract if awarded. To this effect we have signed the "Certificate of Independent Tender Determination" attached below.

- r) We undertake to adhere by the Code of Ethics for Persons Participating in Public Procurement and Asset Disposal, copy available from www.ppra.go.ke during the procurement process and the execution of any resulting contract.
- s) We, the Tenderer, have completed fully and signed the following Forms as part of our Tender:
 - a) Tenderer's Eligibility; Confidential Business Questionnaire to establish we are not in any conflict to interest.
 - b) Certificate of Independent Tender Determination to declare that we completed the tender without colluding with other tenderers.
 - c) Self-Declaration of the Tenderer to declare that we will, if awarded a contract, not engage in any form of fraud and corruption.
 - d) Declaration and commitment to the Code of Ethics for Persons Participating in Public Procurement and Asset Disposal.

Further, we confirm that we have read and understood the full content and scope of fraud and corruption as informed in "Appendix 1- Fraud and Corruption" attached to the Form of Tender.

Name of the Tenderer:			
Name of the person du	ly authorized to sign th	e Tender on behalf of t	
Title of the person sign			
Signature of the person			
Date signed	day of	Year	

(a) TENDERER'S ELIGIBILITY-CONFIDENTIAL BUSINESS QUESTIONNAIRE

Instruction to Tenderer

Tender is instructed to complete the particulars required in this Form, *one form for each entity if Tender is a JV*. Tenderer is further reminded that it is an offence to give false information on this Form.

(a) Tenderer's details

	ITEM	DESCRIPTION
1	Name of the Procuring Entity	
2	Reference Number of the Tender	
3	Date and Time of Tender Opening	
4	Name of the Tenderer	
5	Full Address and Contact Details of the Tenderer.	 Country City Location Building Floor Postal Address Name and email of contact person.
6	Current Trade License Registration Number and Expiring date	
7	Name, country and full address (postal and physical addresses, email, and telephone number) of Registering Body/Agency	
8	Description of Nature of Business	
9	Maximum value of business which the Tenderer handles.	
10	State if Tenders Company is listed in stock exchange, give name and full address (postal and physical addresses, email, and telephone number) of state which stock exchange	

<u>Ger</u>	neral and Specific Details			
(b)	Sole Proprietor, provide the fol	lowing details.		
Nan	ne in full	Age		
Nati	ne in full onality	Country of O	rigin	
Citi	zenship			
(c)	Partnership, provide the follow	ving details.		
	Names of Partners	Nationality	Citizenship	% Shares owned
1		1 (divionality)	Стидополір	, o shares a mice
2				
3				
	ii) State the nominal and iss Nominal Kenya Shillings (Equivalent iii) Give details of Directors Names of Director	valent)		% Shares owned
1	Names of Birector	Nationality	Citizenship	70 Shares Owned
2				
3				
(e)		ons inthis firm? Yes/No	(Name of Procuring En	tity) who has/have an
		Procuring Ent	201 (100)	*
1		- Adding Bill		
2				

(ii) Conflict of interest disclosure

	Type of Conflict	Disclosure YES ORNO	If YES provide details of the relationship with Tenderer
1	Tenderer is directly or indirectly controls, is controlled by or is under common control with another tenderer.		
2	Tenderer receives or has received any direct or indirect subsidy from another tenderer.		
3	Tenderer has the same legal representative as another tenderer		
4	Tender has a relationship with another tenderer, directly or through common third parties, that puts it in a position to influence the tender of another tenderer, or influence the decisions of the Procuring Entity regarding this tendering process.		
5	Any of the Tenderer's affiliates participated as a consultant in the preparation of the design or technical specifications of the works that are the subject of the tender.		
6	Tenderer would be providing goods, works, non-consulting services or consulting services during implementation of the contract Specified in this Tender Document.		
7	Tenderer has a close business or family relationship with a professional staff of the Procuring Entity who are directly or indirectly involved in the preparation of the Tender document or specifications of the Contract, and/or the Tender evaluation process of such contract.		
8	Tenderer has a close business or family relationship with a professional staff of the Procuring Entity who would be involved in the implementation or supervision of the such Contract.		
9	Has the conflict stemming from such relationship stated in item 7 and 8 above been resolved in a manner acceptable to the Procuring Entity throughout the tendering process and execution of the Contract.		

Certification

(Signature)	(Date)
Full NameTitle or Des	ignation
On behalf of the Tenderer, I certify that the information given above of submission.	e is complete, current and accurate as at the da

a) <u>CERTIFICATE OF INDEPENDENT TENDER DETERMINATION</u>

		ndersigned, in submitting the accompanying Letter of Tender to [Name of Procuring Entity]
for	:	
res Ter	pons ndere	
I ce	ertify	, on behalf of [Name of Tenderer] that:
1.	I ha	ave read and I understand the contents of this Certificate;
2.	I understand that the Tender will be disqualified if this Certificate is found not to be true and complete in every respect;	
3.	I am the authorized representative of the Tenderer with authority to sign this Certificate, and to submit the Tender on behalf of the Tenderer;	
4.		the purposes of this Certificate and the Tender, I understand that the word "competitor" shall include any ividual or organization, other than the Tenderer, whether or not affiliated with the Tenderer, who:
	a) b)	Has been requested to submit a Tender in response to this request for tenders; could potentially submit a tender in response to this request for tenders, based on their qualifications, abilities or experience;
5.	Th	e Tenderer discloses that [check one of the following, as applicable]:
	a)	The Tenderer has arrived at the Tender independently from, and without consultation, communication, agreement or arrangement with, any competitor;
	b)	the Tenderer has entered into consultations, communications, agreements or arrangements with one or more competitors regarding this request for tenders, and the Tenderer discloses, in the attached document(s), complete details thereof, including the names of the competitors and the nature of, and reasons for, such consultations, communications, agreements or arrangements;
6.		particular, without limiting the generality of paragraphs (5)(a) or(5)(b) above, there has been no isultation, communication, agreement or arrangement with any competitor regarding:
		prices; methods, factors or formulas used to calculate prices; the intention or decision to submit, or not to submit, a tender; or the submission of a tender which does not meet the specifications of the request for Tenders; except as specifically disclosed pursuant to paragraph (5)(b) above;
7.	In addition, there has been no consultation, communication, agreement or arrangement with any competitor regarding the quality, quantity, specifications or delivery particulars of the works or services to which this request for tenders relates, except as specifically authorized by the procuring authority or as specifically disclosed pursuant to paragraph(5)(b) above;	
8.	ind the par	e terms of the Tender have not been, and will not be, knowingly disclosed by the Tenderer, directly or irectly, to any competitor, prior to the date and time of the official tender opening, or of the awarding of Contract, whichever comes first, unless otherwise required by law or as specifically disclosed pursuant to agraph (5)(b) above.
		Title
519	gnatu	re Date

[Name, title and signature of authorized agent of Tenderer and Date]

(c) SELF- DECLARATION FORMS

FORM SD1

SELF DECLARATION THAT THE PERSON/TENDERER IS NOT DEBARRED IN THE MATTER OF THE PUBLIC PROCUREMENT AND ASSET DISPOSAL ACT 2015.

I,	, of	Post Office Box	being a resident of	
	in the R	depublic of	do hereby make a statement as	
1.	THAT I am the Company Secretary/ C	Chief Executive/Managing Direct	ctor/Principal Officer/Director of	
		(insert name of the Compan	y) who is a Bidder in respect of Tender No.	
	for		(in.	sert
	tender title/description) for		(insert name of the Procuring entity)	and
	duly authorized and competent to make	e this statement.		
2.	THAT the aforesaid Bidder, its Directo procurement proceeding under Part IV		been debarred from participating in	
3.	THAT what is deponed to here in above	e is true to the best of my know	rledge, information and belief.	
	(Title)	(Signature)	(Date)	
	Bidder Official Stamp			

FORM SD2

SELF DECLARATION THAT THE PERSON/TENDERER WILL NOT ENGAGE IN ANY CORRUPT OR FRAUDULENT PRACTICE.

Ι, .			
1.	THAT I am the Chief Executive/Managing Director/Principal Officer/Director of		
2.	(insert name of the Company) who is a Bidder in respect of Tender No for		
	(insert tend		
	title/description) for(insert name of the Procuring entit		
	and duly authorized and competent to make this statement.		
 3. 4. 	THAT the afore said Bidder, its servants and/or agents/subcontractors will not engage in any corrupt or fraudulent practice and has not been requested to pay any inducement to any member of the Board, Management, Staff and/or employees and/or agents of		
5.	THAT the aforesaid Bidder, its servants and/or agents /subcontractors have not offered any inducement to any member of the Board, Management, Staff and/or employees and/or agents of(name of the procuring entity).		
6.	THAT the aforesaid Bidder will not engage /has not engaged in any corrosive practice with other bidders participating in the subject tender		
7.	THAT what is deponed to here in above is true to the best of my knowledge information and belief.		
	(Title) (Signature) (Date)		
	Bidder's Official Stamp		

DECLARATION AND COMMITMENT TO THE CODE OF ETHICS

I
the Public Procurement & Asset Disposal Act, 2015, Regulations and the Code of Ethics for persons participating Public Procurement and Asset Disposal and my responsibilities under the Code.
I do here by commit to abide by the provisions of the Code of Ethics for persons participating in Public Procurement and Asset Disposal.
Name of Authorized signatory
Sign
Position
Office address
Telephone
Email
Name of the Firm/Company
Date
(Company Seal/ Rubber Stamp where applicable)
Witness Name
Sign
Date

(d) APPENDIX 1 - FRAUD AND CORRUPTION

(Appendix 1 shall not be modified)

1. Purpose

1.1 The Government of Kenya's Anti-Corruption and Economic Crime laws and their sanction's policies and procedures, Public Procurement and Asset Disposal Act (no. 33 of 2015) and its Regulation, and any other Kenya's Acts or Regulations related to Fraud and Corruption, and similar offences, shall apply with respect to Public Procurement Processes and Contracts that are governed by the laws of Kenya.

2. Requirements

- The Government of Kenya requires that all parties including Procuring Entities, Tenderers, (applicants/proposers), Consultants, Contractors and Suppliers; any Sub-contractors, Sub-consultants, Service providers or Suppliers; any Agents (whether declared or not); and any of their Personnel, involved and engaged in procurement under Kenya's Laws and Regulation, observe the highest standard of ethics during the procurement process, selection and contract execution of all contracts, and refrain from Fraud and Corruption and fully comply with Kenya's laws and Regulations as per paragraphs 1.1 above.
- Kenya's public procurement and asset disposal act (no. 33 of 2015) under Section 66 describes rules to be followed and actions to be taken in dealing with Corrupt, Coercive, Obstructive, Collusive or Fraudulent practices, and Conflicts of Interest in procurement including consequences for offences committed. A few of the provisions noted below highlight Kenya's policy of no tolerance for such practices and behavior:
 - 1) A person to whom this Act applies shall not be involved in any corrupt, coercive, obstructive, collusive or fraudulent practice; or conflicts of interest in any procurement or as set disposal proceeding;
 - 2) A person referred to under subsection (1) who contravenes the provisions of that sub-section commits an offence;
 - 3) Without limiting the generality of the subsection (1) and (2), the person shall be:
 - a) disqualified from entering into a contract for a procurement or asset disposal proceeding; or
 - b) if a contract has already been entered into with the person, the contract shall be voidable;
 - 4) The voiding of a contract by the procuring entity under subsection (7) does not limit any legal remedy the procuring entity may have;
 - 5) An employee or agent of the procuring entity or a member of the Board or committee of the procuring entity who has a conflict of interest with respect to a procurement:
 - a) Shall not take part in the procurement proceedings;
 - b) shall not, after a procurement contract has been entered in to, take part in any decision relating to the procurement or contract; and
 - shall not be a subcontract or for the tender to whom was awarded contract, or a member of the group of tenderers to whom the contract was awarded, but the subcontractor appointed shall meet all the requirements of this Act.
 - 6) An employee, agent or member described in subsection (1) who refrains from doing anything prohibited under that subsection, but for that subsection, would have been within his or her duties shall disclose the conflict of interest to the procuring entity;
 - 7) If a person contravenes subsection (1) with respect to a conflict of interest described in subsection (5)(a) and the contract is awarded to the person or his relative or to another person in whom one of them had a direct or indirect pecuniary interest, the contract shall be terminated and all costs incurred by the public entity shall be made good by the awarding officer. Etc.
- 3. In compliance with Kenya's laws, regulations and policies mentioned above, the Procuring Entity:

- a) Defines broadly, for the purposes of the above provisions, the terms set forth below as follows:
 - i) "corrupt practice" is the offering, giving, receiving, or soliciting, directly or indirectly, of anything of value to influence improperly the actions of another party;
 - ii) "fraudulent practice" is any act or omission, including is representation, that knowingly or recklessly misleads, or attempts to mislead, a party to obtain financial or other benefit or to avoid an obligation;
 - iii) "collusive practice "is an arrangement between two or more parties designed to achieve an improper purpose, including to influence improperly the actions of another party; "coercive practice" is impairing or harming, or threatening to impair or harm, directly or indirectly, any party or the property of the party to influence improperly the actions of a party; "obstructive practice" is:
 - Deliberately destroying, falsifying, altering, or concealing of evidence material to the investigation or
 making false statements to investigators in order to materially impede investigation by Public
 Procurement Regulatory Authority (PPRA) or any other appropriate authority appointed by
 Government of Kenya into allegations of a corrupt, fraudulent, coercive, or collusive practice; and/or
 threatening, harassing, or intimidating any party to prevent it from disclosing its knowledge of matters
 relevant to the investigation or from pursuing the investigation; or
 - acts intended to materially impede the exercise of the PPRA's or the appointed authority's inspection and audit rights provided for under paragraph 2.3 e. below.
- b) Defines more specifically, in accordance with the above procurement Act provisions set forth for fraudulent and collusive practices as follows:
 - "fraudulent practice" includes a misrepresentation of fact in order to influence a procurement or disposal process or the exercise of a contract to the detriment of the procuring entity or the tenderer or the contractor, and includes collusive practices amongst tenderers prior to or after tender submission designed to establish tender prices at artificial non-competitive levels and to deprive the procuring entity of the benefits of free and open competition.
- c) Rejects a proposal for award¹ of a contract if PPRA determines that the firm or individual recommended for award, any of its personnel, or its agents, or its sub-consultants, sub-contractors, service providers, suppliers and/ or their employees, has, directly or indirectly, engaged in corrupt, fraudulent, collusive, coercive, or obstructive practices in competing for the contract in question;
- d) Pursuant to the Kenya's above stated Acts and Regulations, may recommend to appropriate authority(ies) for sanctioning and debarment of a firm or individual, as applicable under the Acts and Regulations;
- e) Requires that a clause be included in Tender documents and Request for Proposal documents requiring(i) Tenderers (applicants/proposers), Consultants, Contractors, and Suppliers, and their Sub-contractors, Sub-consultants, Service providers, Suppliers, Agents personnel, permit the PPRA or any other appropriate authority appointed by Government of Kenya to inspect² all accounts, records and other documents relating to the procurement process, selection and/or contract execution, and to have them audited by auditors appointed by the PPRA or any other appropriate authority appointed by Government of Kenya; and
- f) Pursuant to Section 62 of the above Act, requires Applicants/Tenderers to submit along with their Applications/Tenders/Proposals a "Self-Declaration Form" as included in the procurement document declaring that they and all parties involved in the procurement process and contract execution have not engaged/will not engage in any corrupt or fraudulent practices.

For the avoidance of doubt, a party's in eligibility to be awarded a contract shall include, without limitation, (i) applying for pre-qualification, expressing interest in a consultancy, and tendering, either directly or as a nominated sub-contractor, nominated consultant, nominated manufacturer or supplier, or nominated service provider, in respect of such contract, and (ii) entering into an addendum or amendment introducing a material modification to any existing contract.

² Inspections in this context usually are investigative (i.e., forensic) in nature. They involve fact-finding activities undertaken by the Investigating Authority or persons appointed by the Procuring Entity to address specific matters related to investigations/audits, suc has evaluating the veracity of an allegation of possible Fraud and Corruption, through the appropriate mechanisms. Such activity includes but is not limited to: accessing and examining a firm's or individual's financial records and information, and making copies thereof as relevant; accessing and examining any other documents, data and information (whether in hard copyor electronic format) deemed relevant for th einvestigation/audit, and making copies there of as relevant; interviewing staff and other relevant individuals; performing physical inspections and site visits; and obtaining third party verification of information.

2. FORM OF TENDER SECURITY-DEMAND BANK GUARANTEE

Be	eneficiary:Request for Tenders
No	o:Date:TENDER
GU	UARANTEE No.:
Gı	uarantor:
1.	We have been informed that(here in after called "the Applicant") has submitted or will submit to the Beneficiary its Tender (here in after called" the Tender") for the execution ofunder Request for Tenders No("the ITT").
2.	Furthermore, we understand that, according to the Beneficiary's conditions, Tenders must be supported by a Tender guarantee.
3.	At the request of the Applicant, we, as Guarantor, hereby irrevocably undertake to pay the Beneficiary any sum or sums not exceeding in total an amount of() upon receipt by us of the Beneficiary's complying demand, supported by the Beneficiary's statement, whether in the demand itself or a separate signed document accompanying or identifying the demand, stating that either the Applicant:
(a)	has withdrawn its Tender during the period of Tender validity set forth in the Applicant's Letter of Tender ("the Tender Validity Period"), or any extension thereto provided by the Applicant; or
b)	having been notified of the acceptance of its Tender by the Beneficiary during the Tender Validity Period or any extension there to provided by the Applicant, (i) has failed to execute the contract agreement, or (ii) has failed to furnish the Performance.
4.	This guarantee will expire: (a) if the Applicant is the successful Tenderer, upon our receipt of copies of the contract agreement signed by the Applicant and the Performance Security and, or (b) if the Applicant is not the successful Tenderer, upon the earlier of (i) our receipt of a copy of the Beneficiary's notification to the Applicant of the results of the Tendering process; or (ii) thirty days after the end of the Tender Validity Period.
5.	Consequently, any demand for payment under this guarantee must be received by us at the office indicated above on or before that date.
	[signature(s)]

4. FORM OF TENDER SECURITY (TENDER BOND)

	[The Surety shall fill in this Tender Bond Form in accordance with the
	instructions indicated.] BOND NO
1.	BY THIS BOND [name of tenderer] as Principal (hereinafter called "the Principal"), and [name, legal title, and address of surety], authorized to transact business in [name of country of Purchaser], as Surety (hereinafter called "the Surety"), are held and firmly bound unto [name of Purchaser] as Obligee (hereinafter called "the Purchaser") in the sum of [amount of Bond][amount in words], for the payment of which sum, well and truly to be made, we, the said Principal and Surety, bind ourselves, our successors and as signs, jointly and severally, firmly by these presents.
2.	WHERE AS the Principal has submitted or will submit a written Tender to the Purchaser dated thedayof, 20, for the supply of [name of Contract] (herein after called the "Tender").
3.	NOW, THEREFORE, THE CONDITION OF THIS OBLIGATION is such that if the Principal:
	a) Has withdrawn its Tender during the period of Tender validity set forth in the Principal's Letter of Tender ("the Tender Validity Period"), or any extension there to provided by the Principal; or
	b) Having been notified of the acceptance of its Tender by the Purchaser during the Tender Validity Period or any extension there to provided by the Principal;(i) failed to execute the Contract agreement; or (ii) has failed to furnish the Performance Security, in accordance with the Instructions to tenderers ("ITT") of the Purchaser's Tendering document.
	then the Surety undertakes to immediately pay to the Purchaser up to the above amount upon receipt of the Purchaser's first written demand, without the Purchaser having to substantiate its demand, provided that in its demand the Purchaser shall state that the demand arises from the occurrence of any of the above events, specifying which event (s) has occurred.
4.	The Surety here by agrees that its obligation will remain in full force and effect up to and including the date 30 days after the date of expiration of the Tender Validity Period set forth in the Principal's Letter of Tender or any extension thereto provided by the Principal.
5.	IN TESTIMONY WHEREOF, the Principal and the Surety have caused these presents to be executed in their respective names this day of20.
	Principal: Surety: Corporate Seal (where appropriate)
	(Signature) (Signature) (Printed name and title) (Printed name and title)

4. FORM OF TENDER - SECURING DECLARATION

[Th	ne Bidder shall complete this Form in accordance with the instructions indicated]
Da	te[insert date (as day, month and year) of Tender Submission]
Teı	nder No[insert number of tendering process]
То	
tha	t:
1.	I/We understand that, according to your conditions, bids must be supported by a Tender-Securing Declaration.
2.	I/We accept that I/we will automatically be suspended from being eligible for tendering in any contract with the Purchaser for the period of time of [insert number of months or years] starting on [insert date], if we are in breach of our obligation(s) under the bid conditions, because we—(a) have withdrawn our tender during the period of tender validity specified by us in the Tendering Data Sheet; or (b) having been notified of the acceptance of our Bid by the Purchaser during the period of bid validity, (i) fail or refuse to execute the Contract, if required, or (ii) fail or refuse to furnish the Performance Security, in accordance with the instructions to tenders.
3.	I/We understand that this Tender Securing Declaration shall expire if we are not the successful Tenderer(s), upon the earlier of: a) Our receipt of a copy of your notification of the name of the successful Tenderer; or b) thirty days after the expiration of our Tender.
4.	I/We understand that if I am /we are/ in a Joint Venture, the Tender Securing Declaration must be in the name of the Joint Venture that submits the bid, and the Joint Venture has not been legally constituted at the time of bidding, the Tender Securing Declaration shall be in the names of all future partners as named in the letter of intent.
Sig	ned
sol	e proprietor, etc.)
Na	me
the	bid for and on behalf of: [insert complete name of Tenderer]
Da	ated on day of [Insert date of signing]
Se	al or stamp

5. Appendix to Tender

Schedule of Currency requirements

Summary of currencies of the Tender for	[insert name of Section of the Works]
Name of currency	Amounts payable
Local currency:	
Foreign currency #1:	
Foreign currency #2:	
Foreign currency #3:	
Provisional sums expressed in local currency	[To be entered by the Procuring Entity]

FORM CON – 2: DECLARATION FORM – FAIR EMPLOYMENT LAW AND PRACTICES

Date:		
To The Managing Director,		
National Mining Corporation (NMC),		
P.O. Box 30009-00100		
<u>NAIROBI</u>		
We (name and address)		
Have not been involved in and will not be involved		
THAT what is declared herein above is true to the	best of my knowledge, in	formation and belief
Name of Bidder's authorized Representative	Signature	Date
(To be signed by authorized representative and offi	cially stamped)	

FORM CON – 3: DECLARATION OF KNOWLEDGE OF SITE

This is to certify that	
[Name/s]	
Being the authorized representative/Agent of [Name of bidder]	
Has familiarized himself/herself with the Site conditions in accordance with the Instruction Tender Notice for purposes of bidding for this office partitioning and refurbishment works	
PROPOSED OFFICE PARTITIONING AND REFURBISHMENT WORKS TO CE SPACE ON 3RD AND 4TH FLOORS AT KWFT CENTRE - NAIROBI	REATE OFFICE
TENDER NO.: NMC/OT/002/2023-2024	
Having studied the tender Documents, and gained knowledge of local conditions on site li works and cost thereof, I certify that I am satisfied with the description of the works and u of works as specified and as implied in this tender.	
(Signed and Stamped by Authorized NMC Agent/ Representative)	(Designation)
(Signed and Stamped by Authorized Bidders Agent/ Representative)	(Designation)

PART II - WORKS REQUIREMENTS

SECTION V - BILLS OF QUANTITIES

A. Notes and Sample Items for Preparing a Bill of Quantities

- 1. These Notes for Preparing a Bill of Quantities are intended only as information for the Procuring Entity or the person drafting the Tender Documents. Priced Bills of Quantities shall be part and parcel of the Contract Documents.
- The objectives and purpose of the Bills of Quantities are to provide sufficient information on the specifications, descriptions and quantities of Works to be performed to enable tenders to be prepared efficiently and accurately and when a contract has been entered into, to provide a priced Bill of Quantities for use in the periodic valuation of Works executed. In order to attain these objectives, Works should be itemized in the Bill of Quantities insufficient detail to distinguish between the different classes of Works, or between Works of the same nature carried out in different locations or in other circumstances which may give rise to different considerations of cost. Consistent with these requirements, the layout and content of the Bill of Quantities should be as simple and clear as possible.
- 3. The Bills of Quantities should be divided generally into the following sections:
 - a) Preambles
 - b) Preliminary items
 - c) Work Items
 - c) Day work Schedule; and
 - d) Provisional items
 - e) Summary.

4. NOTES TO PREPARING PREAMBLES

- 4.1 The Preambles should include only those items that constitute the cost of the works but would not be priced separately as they are expected to be included in the unit prices. Care should be taken to ensure that these items are not are petition of the conditions of contract. The Preambles should indicate the inclusiveness of the unit prices and should state the methods of measurement that have been adopted in the preparation of the Bill of Quantities, that are to be used for the measurement of any part of the Works. The units of measurement and abbreviations should be defined and any mandatory national units defined and described. The methods of and procedure for re- measurement should be described in the Preambles.
- 42 Units of Measurement The following units of measurement and abbreviations shall be used, unless other national units are mandatory in Kenya.

		Abbreviation
m³or cu mt	millimetre	mm
	m ³ or cu mt	m³or cu mt millimetre

- The Bills of Quantities shall be read in conjunction with the Instructions to Tenders, General and Special Conditions of Contract, Technical Specifications, and Drawings.
- 44. The quantities given in the Bills of Quantities are estimated and partly provisional and are given to provide a common basis for tendering. The basis of payment will be the actual quantities of work ordered and carried out, as measured by the Contractor and verified by the Architect and valued at the rates and prices tender in the priced

- Bills of Quantities, where applicable, and otherwise at such rates and prices as the Architect may fix within the terms of the Contract.
- 45. The rates and prices tender in the priced Bills of Quantities shall, except in so far as it is otherwise provided under the Contract, include all Constructional Plant, labour, supervision, materials, erection, maintenance, insurance, profit, taxes, and duties, together with all general risks, liabilities, and obligations set out or implied in the Contract.
- A rate or price shall be entered against each item in the priced Bill of Quantities, whether quantities are stated or not. The cost of Items against which the Contractor has failed to enter a rate or price shall be deemed to be covered by other rates and prices entered in the Bill of Quantities.
- 47. The whole cost of complying with the provisions of the Contract shall be included in the Items provided in the priced Bills of Quantities, and where no Items are provided, the cost shall be deemed to be distributed among the rates and prices entered for the related Items of Work.
- 48 General directions and descriptions of work and materials are not necessarily repeated nor summarized in the Bills of Quantities. References to the relevant sections of the Contract documents shall be made before entering prices against each item in the priced Bills of Quantities.
- 49 Provisional Sums and contingency sums included and so designated in the Bills of Quantities shall be expended in whole or in part at the direction and discretion of the Architect in accordance with Sub-Clause 13.5 and Clause 13.6 of the General Conditions of contract.
- 4.10 In preparing the Bills of Quantities, notes should be removed as they are intended to guide the person preparing the Tender Documents. The Contractor must allow in his rates for any costs associated with and complying with the requirements in the Preambles.
- 4.11 Should a tenderer/contractor not price any item in any section of the Bills of Quantities including Preliminary items, it will be assumed that he/she has spread its cost in other areas that he/she will have priced. Therefore, the item or items will be executed without any additional costs or without being treated like variations.

5. NOTES ON PREPARING BILLS OF QUANTITIES

- 5.1 The <u>Preliminary Items</u> should be limited to tangible items that should be priced by the tenderer, are identifiable and can be priced separately and included in the interim valuations precisely. Such items may include such items as site office, notice boards, and other temporary works, otherwise items such as security for the Works which are primarily part of the Contractor's obligations should be included in the Contractor's rates.
- 52 The work items in the Bills of Quantities should be grouped into sections to distinguish between those parts of the Works which by nature, location, access, timing, or any other special characteristics may give rise to different methods of construction, or phasing of the Works, or considerations of cost. Such groups could be ground excavations, structures, external works, services, etc. General items common to all parts of the Works may be grouped as a separate section in the Bill of Quantities.
- Quantities should be computed net from the Drawings, unless directed otherwise in the Contract, and no allowance should be made for bulking, shrinkage or waste. Quantities should be rounded up where appropriate.
- Where the measured items a redeemed not to be exact because of the likelihood that the scope can change during the execution of the works, such items could be subject to re-measurement, the word "provisional" should be used to identify such cases. Where whole sections of the work items fall in this class, for example foundations, they should be labelled "Provisional Quantities" or "Provisional Items" so that the Tenderer/Contractor is advised up front that such items are subject to re-measurement to done before such work is cover-up.
- All items that have not been measured and therefore not subject to tenders pricing should be listed in the Bills of Quantities as **Provisional Sums** for particular item or class of Work, which may be subject to a nominated subcontract or separate measurements at a later date during the execution of the works. For example, if it is deemed not possible to measure electrical works before going to tender because detail designs are not ready, a provisional sum can be allowed in the Bills of Quantities for "Installation of Electrical Works" to be executed later when actual design details are completed. To the extent not covered

- above, there should be in the Bills of Quantities a general provision for physical and financial contingencies made as a "Provisional Sum for Contingencies" and "Provisional Sum for Fluctuations". The inclusion of such provisional sums often facilitates budgetary approval by avoiding the need to request periodic supplementary approvals as the future need arises.
- Provisional sums to cover specialized works normally carried out by Nominated Sub Contractors should be avoided and instead Bills of Quantities of the specialized Works should be included as a section of the main Bills of Quantities to be priced by the Main Contractor. The Main Contractor should be required to indicate the name(s) of the specialized firms he proposes to engage to carry out the specialized Works as his approved domestic sub-contractors. Only provisional sums to cover specialized Works by statutory authorities should be included in the Bills of Quantities.
- 5.7 A Day work Schedule should be included if the probability of unforeseen work, outside the items included in the Bill of Quantities, is relatively high. To facilitate checking by the Procuring Entity of the realism of rates quoted by the tenderers, the Day work Schedule should normally comprise:
 - i) A list of the various classes of labor, and materials for which basic.
 - ii) Day work rates and prices for various categories of labor are to be inserted by the tenderer, together with a statement of the conditions under which the Contractor will be paid for Work executed on a Day work basis.
 - iii) A percentage to be entered by the tenderer against each basic Day work item.
 - iv) Subtotal amount for labor, materials and plant representing the Contractor's profit, overheads, supervision and other charges.
- The Summary should contain a tabulation of the separate parts of the Bills of Quantities carried forward, with provisional sums for Day work, Provisional sums and Contingencies, and provision for Total Costing. The last line should allow for tenderer to indicate any discounts before arriving at a total cost carried forward to the Form of Tender.

BILLS OF OUANTITIES

(a) Preambles

- 1. The method of measurement of completed work for payment shall be in accordance with *The Standard Method of Measurements for Building Works and Associated Civil Works for Eastern Africa* (2nd edition) of 2008 prepared by The Architectural Association of Kenya (Quantity Surveyors Chapter)
- 2. The Site is situated in KWFT CENTRE. Access to the site shall be OFF KIAMBERE ROAD, NAIROBI CBD
- 3. Which is an existing public road. Any damage caused to the surfaces of this road shall be made good at the Contractor's expense. The Contractor shall visit the site and acquaint itself with its nature and position, the nature of the ground, substrata and other local conditions, positions of existing power, water and other services, access roads or any other limitations that might affect his cost or progress. No claim for extras shall be considered on account of lack of knowledge in this respect.
- 4. The Contractor shall obtain the Architect's approval on the siting of all temporary buildings, spoil heaps, temporary access path, and storage of materials. The Contractor shall also obtain the Architect approval and direction regarding the use of any materials found on the Site.
- 5. The drawings used in the preparation of these Bills of Quantities can be inspected at the offices of the Procuring Entity or Procuring Entity's Representative during normal working hours. Two sets of the Working Drawings shall be provided to the contractor but additional copies shall be provided at a cost to be determined by the Engineer.
- 6. The Contractor shall allow for the payment of all bank charges in connection with the procurement of Bank Guarantees and stamp charges in connection with this contract Agreement.
- 7. The Contractor shall carry out the various sections of the Works in such an order as the Architect May direct. The Procuring Entity reserves the right to occupy the Works by sections on completion provided that such occupation is considered to be both practical and reasonable and will not interfere with the Works. The Contractor shall allow any costs associated with such occupation.
- 8. The main Contractor will be fully responsible for paying his Sub-Contractor but the Procuring Entity reserves the right in very exceptional circumstances to make such payments direct in the interests of the project where the completion thereof might be jeopardized by any dispute or vicariousness between the Contractor and the Sub-Contractor involve.
- 9. The Contractor shall complete and deliver the Works in the period inserted in the Form of Tender as his time for completion of the Works from the date for Possession, to be agreed with the Engineer. The Contract Period is presumed to have been calculated making due allowance for seasonal inclement weather conditions. No claim for extension of time due to the normal inclement weather for this area shall be entertained.
- 10. The Contractor shall, upon receiving instructions to proceed with the Works, draw up a Programme and Progress Chart setting out the order in which the Works are to be carried out, with the appropriate dates thereof. This Chart shall be agreed with the Architect and no deviation from the order set out in it will be permitted without the written consent of the Engineer. The Contractor will be responsible for arranging the above programme with all his sub-Contractors and Specialties. The Contractor shall allow in his rates for carrying out this exercise, and for updating it as required.
- 11. The Contractor shall submit to the Architect on the first day of each week or such longer period as the Architect from time to time direct, a Progress Report and any information for the proceeding period, showing the progress during the period and the up-to-date cumulative progress on all important items of each section or portion of the Works.
- 12. The Contractor shall arrange for photographs of the Site to be taken by a professional photographer approved by the Engineer. The Photographs shall provide a record of the Site and adjacent are as prior to the commencement of the Works and shall cover such portion of the works in progress and completion as the Architect shall direct. All prints shall be full plate size, unmounted, and marked on the reverse side with the date of exposure, identification reference and brief description. The copyright of all photographs shall be vested in the Procuring Entity. The negatives and four prints from each negative shall be delivered to the

Architect within two weeks of exposure.

- 13. Figured dimensions are to be followed in preference to dimensions scaled from the Drawings, but whenever possible dimensions are to be taken on the Site or from the buildings. Before any work is commenced by Sub-Contractors or Specialist Firms, dimensions must be checked on the site comparable dimensions shown on the drawings. The Contractor shall be responsible for the accuracy of such dimensions.
- 14. Prior to commencement of any work the Contractor is to ascertain from the relevant Authorities the exact position, depth and level of all existing electric cables, water pipes or other services in the area and he shall make whatever provisions may be required by the Authorities concerned for the support and protection of such services. Any damage or disturbance caused to any services shall be reported immediately to the Architect and the relevant Authority and shall be made good to their satisfaction at the Contractor's expense. Where appropriate the Contractor shall open up the ground in advance of the main work by hand digging if necessary, to locate precisely the position and details of the services which are likely to affect his operations.
- 15. The Contractor shall include in his prices for the transport of materials, workmen, etc./, to and from the site of the proposed works, at such hours and by such route as are permitted by the Authorities.
- 16. The Contractor will be required to make good, at his own expense and damage he may cause to the present road surface and pavements within or beyond the boundary of the Site, during the period of the works. All existing paths, storm water channels, etc., that may be destroyed or damaged during the progress of the Works shall be reinstated by the Contractor to the satisfaction of the Engineer.
- 17. The Contractor is to allow for complying with all instructions and regulations of the Police Authorities.
- 18. All water shall be fresh, clean and pure, free from earthly, vegetable or organic matter, acid or alkaline substance in solution. The Contractor shall provide at his own risk and cost all water for use in connection with the Works, (including works of sub–contractors). If need be, he shall make arrangements with the Local Water Authority for the installation of a separate meter for all water used by him throughout the Contract and pay all cost and fees in connection therewith. He shall also provide temporary storage tanks and tubing, etc., as may be necessary, and clear away at completion.
- 19. The Contractor shall provide all artificial lighting and power for his own use on the Works, (including Sub Contractor's) including all temporary connections, wiring, fittings, etc., and clearing away on completion. The Contractor shall pay all fees and obtain all permits in connection there with.
- 20. The Contractor shall constantly keep on the Works a Literate English-speaking Agent or Representative, competent and experienced in the kind of work involved, who shall give his whole time to the superintendence of the works. (Including works of sub contractors). Such Agent or Representative shall receive on behalf of the Contractor directions and instruction from the Engineer, and such directions and instructions shall be deemed to be given to the contractor in accordance with the Conditions of Contract. The Agent shall not be replaced without the specific approval of the Engineer.
- 21. The Contractor shall ensure that the safety of his work people and all authorized visitors to the site are protected at all times. In particular, there shall be the proper provision of guard–rails to scaffolding, protection against falling materials, tools on site, dust, nail and other sharp objects. The site shall be kept tidy and clear of dangerous rubbish. The Architect shall be empowered to suspend work on site should it be considered this condition is not being observed and no claim arising from such suspension will be allowed.
- 22. They are as available to the Contractor for work yards, offices and other facilities shall be directed by the Architect and any existing features to remain shall be protected from damage throughout the Contract Period and handed back in good condition when they are vacated at the end of the Contract. If additional areas are required, the contractor shall source then at own cost.
- 23. The Contractor shall give the Architect reasonable notice of the intention to set out or take levels for any part of the Works so that arrangements may be made for checking the work. The accuracy of setting out and leveling shall be within the tolerances specified in the Specifications or on the Drawings. The checking of setting out or leveling by the Architect shall not relieve the Contractor of his duties or responsibilities under the Contract.
- 24. The Contractor must take steps necessary to safe guard and shall beheld fully responsible for any damage caused to existing and adjacent property, including buildings that are not a subject of demolition. He shall make good at his own cost damage to persons and property caused there on, and he shall indemnify the

Procuring Entity against any loss or claim that may arise.

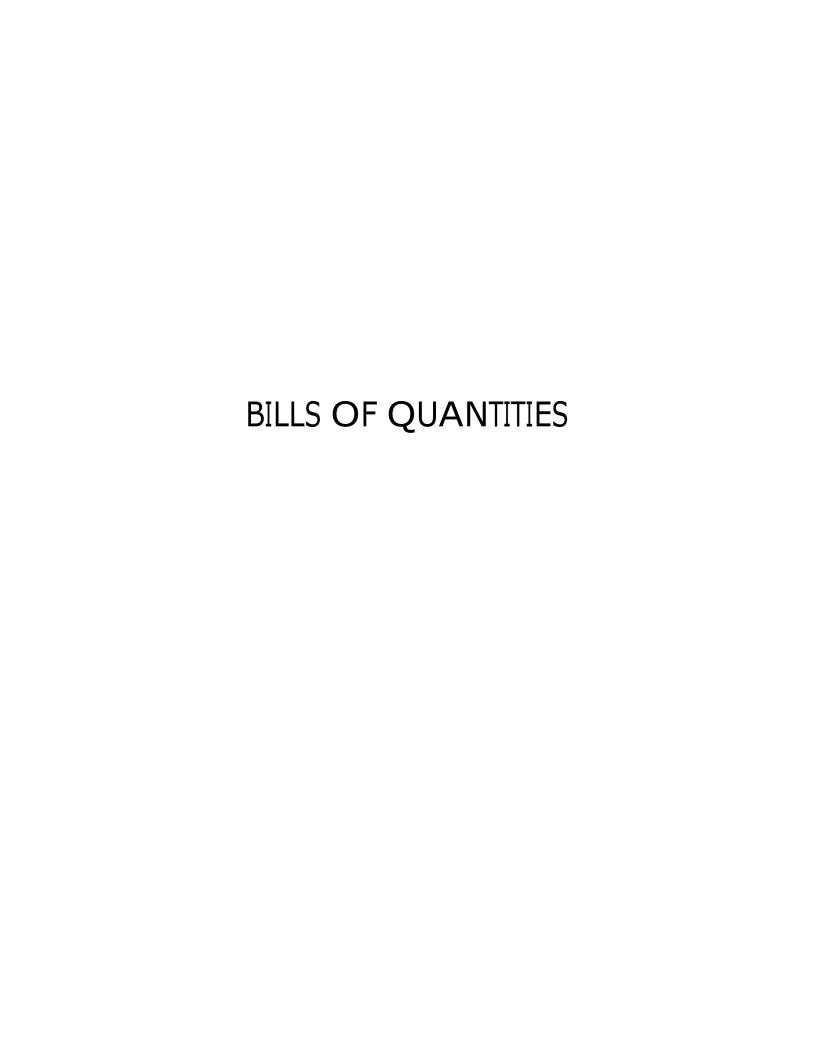
- 25. The Contractor shall take such steps and exercise such care and diligence as to minimize nuisance arising from dust, noise or any other cause to the occupiers of the existing and adjacent property. He must provide such temporary and special screens and tarpaulins or gummy bags, hoarding, barriers, warning signs etc. as he considers necessary and sufficient for the protection of the existing and adjacent property and or prevention of nuisance etc. as directed by Engineer.
- 26. The Contractors attention is drawn to the standards levy order which was amended on 15thOctober 1998.Legal notice No.154 of 1998. The Contractor is required to pay a monthly level of 0.2% of his factory price of construction works with effect from January 1999. Tenderer shall allow for this in the build-upo f his rates.
- 27. The Contractor shall provide temporary sheds, offices mess rooms, sanitary, accommodation and other temporary buildings for the use of the contractor and sub-contractors, including lighting furniture equipment and attendance.
- 28. Contractor shall provide/build labor camp sat areas to be agreed with the Engineer. Labor camps shall be complete with sanitary accommodation and fencing gates.
- 29. The Contractor must provide the necessary toilet facilities to the requirement and satisfaction of the Health Authorities and maintain the same in a thoroughly clean and sanitary condition and pay all conservancy fees during the period of the Works and remove when no longer required.
- 30. The Contractor shall provide at his own risk and cost all watching and lighting as necessary to safeguard the Works, Plant and materials against damage and theft.
- 31. The Contractor shall provide all necessary hoists, tackle, plant, equipment, vehicles, tools and appliances of every description for the due and satisfactory completion of the Works and shall remove the same on completion. All such plant, tools and equipment shall comply with all regulations in force throughout the period of the Contract and shall be altered or adopted during the Contract period as may be necessary to comply with any amendments in or additions to such regulations.
- 32. Provide, erect and maintain all necessary scaffolding, sufficiently strong and efficient for the due performance of the works, including Sub-Contract Works, provide special scaffolding as required by Sub-Contractors, alter and adopt all scaffolding as and when required during the Works, and remove on completion. No scaffolding is measured here in after and the Contractor must allow in his rates for this.
- 33. The Contractor shall take all necessary precautions such as temporary fencing, hoarding fans, planked footways, guard–rails gantries screen, etc., for the safe custody of the Works, materials and public protection and adjacent properties.
- 34. Cover up all and protect from damage, including damage from inclement weather, all finished work and unfixed materials, including that of Sub-Contractors, etc., to the satisfaction of the Architect until the completion of the Contract.
- 35. The Contractor shall, after completion of the works, at his own expense, remove and clear away all surplus excavated demolition materials, plant, rubbish and unused materials and shall leave the whole of the Site and Works in a clean and tidy state to the satisfaction of the Engineer, sheds, camps, etc. Particular care shall be taken to leave clean all floors and windows and tore move all paint and cement all rubbish and dirt as it accumulates. The Contractor is to find his own dump and shall pay all charges in connection there with.
- 36. Concrete test cubes shall be prepared in a set of three, as described including testing fees, labor and materials, making molds, transport, handling, etc. Allow in your rates for making at least four cubes on each occasion, from different batches; the concrete being taken from the point of deposit.
- 37. The Contractors hall furnish at the earliest possible opportunity before work commences, and at his own cost, any samples of materials and workmanship that may be called for by the Architect for the approval or rejection, and any further samples in the case of rejection, until such samples are approved by the Engineer. Such samples, when approved, shall be the minimum standard for the work to which they apply. The procedure for submitting samples of materials for testing or approval and the method of marking for identification shall be as laid down by the Engineer. The Contractor shall allow in his Tender for such samples and tests, including those in connection with his Sub-Contractors work.

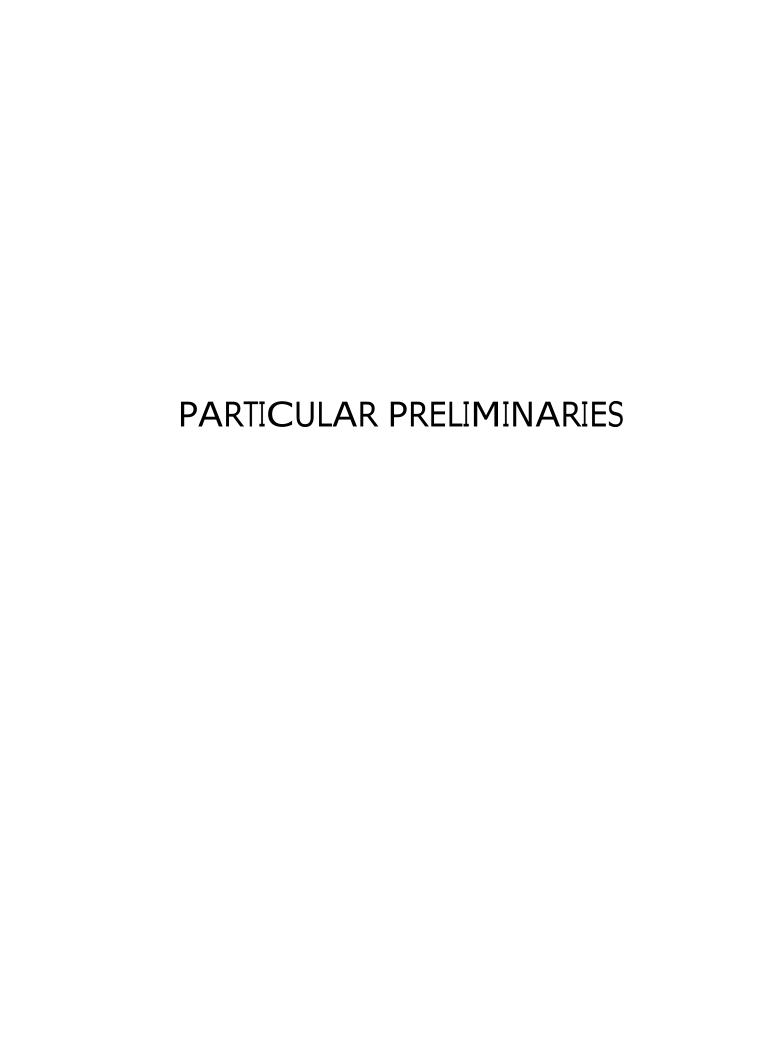
- 38. The Contractors attention is drawn to the Finance Bill of the year 2000/2001 on withholding tax on contractual payment section 35(7)(i)(ii) which became effective on 1st July 2000. A 3% withholding tax will be applicable to all interim payments exceeding Kshsfor work done in respect of building or civil works. The contractor shall allow for any costs arising resulting there from in the build-up of rates.
- 39. Blasting will only be allowed with the express permission of the Architect in writing. All blasting operations shall be carried out at the Contractor's sole risk and cost, in accordance with any Government regulations in force for the time being, and any special regulations laid down by the Architect governing the use and storage of explosives.
- 40. The National Construction Authority is a state corporation established under the national construction authority Act No.14 of 2011. The broad Mandate of the Authority is to oversee the construction industry and coordinate its development. The National Construction Authority Regulations 2014 with an effective date of 6thJune 2014, regulation 25, Allow 0.5% of the tender sum/contract sum for construction levy.
- 41. The Contractor attention is drawn to Finance Bill of 1993 where VAT was introduced in all contracts for construction services. The tenderer is also drawn to VAT Act Cap 476 clause 19(9). The tenderer must allow for VAT1.19 as instructed elsewhere.
- 42. The contractor shall allow and pay for all insurance to cover risks and indemnities required Items 17 and 18 of the Conditions of contract and also specified in the Special Conditions of Contract.

Statement of Compliance

- a) I confirm compliance of all clauses of the General Conditions, General Specifications and Particular Specifications in this tender.
- b) I confirm I have not made and will not make any payment to any person, who can be perceived as an inducement to win this tender.

Signed	for and on behalf of the Tenderer
Date:	
Official Rubber Stamp:	





ITEM	DESCRIPTION	K.SHS
	PARTICULAR PRELIMINARIES	
A	PRICING ITEMS OF PRELIMINARIES Prices SHALL BE INSERTED against items of "preliminaries" in the tenderer's priced Bills of Quantities. The contractor is advised to read and understand all preliminary items.	
В	DESCRIPTION OF THE WORKS The PROPOSED works to be carried out under this contract involves; demolition & alteration works; painting & decoration works to existing plastered surfaces; office partitioning to create new office spaces using aluminum frames and 10mm thick laminated glass; new floor finishes; new ceiling finishes; frameless glass doors; horizontal venetian window blinds and in-built front reception counter; associated electrical and mechanical installations as Proposed Office Partitioning and Refurbishment Works to create office space on 3rd and 4th Floors at KWFT Centre - Nairobi	
С	MEASUREMENTS In the event of any discrepancies arising between the Bills of Quantities and the actual works, the site measurements shall generally take precedence. However, such discrepancies between any contract documents shall immediately be referred to the PROJECT MANAGER in accordance with Clause 22 of the Conditions of Contract. The discrepancies shall then be treated as a variation and be dealt with in accordance with Clause 22 of the said Conditions.	
D	LOCATION OF SITE The site of the proposed works is located at KWFT Centre - Off Kiambere Road, Nairobi. The Contractor is advised to visit the site, to familiarize with the nature and position of the site. No claims arising from the Contractor's failure to do so will be entertained.	
E	SIGNING OF THE TENDER DOCUMENTS The bidder shall append his / her signature and / or company 's rubberstamp on the tender document.	
	Carried to collection	

The Contractor is to allow for all temporary protection required during the works including ordinary and special dust screens, hoardings, barriers, warning signs, etc as directed by the Project Manager and as necessary for the adequate propping and protection of existing property, finishes, workmen employed on the site, employer's agents and the public. Any damage or loss incurred due to the insufficiency of such protection must be made good by the Contractor. All protective devices are to be removed on completion of the works and any necessary making good consequent upon this is to be excecuted to the satisfaction of the Project Manager The works shall be propped, strutted and supported as necessary before any alteration or demolition work commences. Prices shall include for all cleaning and preparatory work to structure and finishes and for making good to all finishes on completion whether or not specifically described. Unless described as set aside for re-use all arising debris and surplus materials shall be carefully removed from building and carted away from site. The Contractor shall be entirely responsible for any breakage or damage which may occur to materials required for re-use during their removal unless it is certified by the Project Manager that such damage or breakage was inevitable as a result of the condition of theitem concerned B CLEARING AWAY The Contractor shall remove all temporary works, rubbish, debris and surplus materials from the site as they accumulate and upon completion of the works, remove and clear away all plant, equipment, rubbish, unused materials and stains and leave in a clean and tidy state to the reasonable satisfaction of the Project Manager. The whole of the works shall be delivered up clean, complete and in perfect condition in every respect to the satisfaction of the Project Manager. C CLAIMS It shall be a condition of this contract that upon it becoming reasonably apparent to the Contractor that he has incurred losses and / or expenses due to any of the contrac	ITEM	DESCRIPTION	K.SHS
the works including ordinary and special dust screens, hoardings, barries, warning signs, et ca s directed by the Project Manager and as necessary for the adequate propping and protection of existing property, finishes, workmen employed on the site, employer's agents and the public. Any damage or loss incurred due to the insufficiency of such protection must be made good by the Contractor. All protective devices are to be removed on completion of the works and any necessary making good consequent upon this is to be excecuted to the satisfaction of the Project Manager The works shall be propped, strutted and supported as necessary before any alteration or demolition work commences. Prices shall include for all cleaning and preparatory work to structure and finishes and for making good to all finishes on completion whether or not specifically described. Unless described as set aside for re-use all arising debris and surplus materials shall be carefully removed from building and carted away from site. The Contractor shall be entirely responsible for any breakage or damage which may occur to materials required for re-use during their removal unless it is certified by the Project Manager that such damage or breakage was inevitable as a result of the condition of theitem concerned B CLEARING AWAY The Contractor shall remove all temporary works, rubbish, debris and surplus materials from the site as they accumulate and upon completion of the works, remove and clear away all plant, equipment, rubbish, unused materials and stains and leave in a clean and tidy state to the reasonable satisfaction of the Project Manager. The whole of the works shall be delivered up clean, complete and in perfect condition in every respect to the satisfaction of the Project Manager. C CLAIMS It shall be a condition of this contract that upon it becoming reasonably apparent to the Contractor that he has incurred losses and / or expenses due to any of the contract conditions, or by any other reason whatsoever, he shall present such a			
before any alteration or demolition work commences. Prices shall include for all cleaning and preparatory work to structure and finishes and for making good to all finishes on completion whether or not specifically described. Unless described as set aside for re-use all arising debris and surplus materials shall be carefully removed from building and carted away from site. The Contractor shall be entirely responsible for any breakage or damage which may occur to materials required for re-use during their removal unless it is certified by the Project Manager that such damage or breakage was inevitable as a result of the condition of theitem concerned B CLEARING AWAY The Contractor shall remove all temporary works, rubbish, debris and surplus materials from the site as they accumulate and upon completion of the works, remove and clear away all plant, equipment, rubbish, unused materials and stains and leave in a clean and tidy state to the reasonable satisfaction of the Project Manager. The whole of the works shall be delivered up clean, complete and in perfect condition in every respect to the satisfaction of the Project Manager. C CLAIMS It shall be a condition of this contract that upon it becoming reasonably apparent to the Contractor that he has incurred losses and / or expenses due to any of the contract conditions, or by any other reason whatsoever, he shall present such a claim or intent to claim notice to the PROJECT MANAGER within the contract period.		the works including ordinary and special dust screens, hoardings, barriers, warning signs, etc as directed by the Project Manager and as necessary for the adequate propping and protection of existing property, finishes, workmen employed on the site, employer's agents and the public. Any damage or loss incurred due to the insufficiency of such protection must be made good by the Contractor. All protective devices are to be removed on completion of the works and any necessary making good consequent upon this is to be	
materials shall be carefully removed from building and carted away from site. The Contractor shall be entirely responsible for any breakage or damage which may occur to materials required for re-use during their removal unless it is certified by the Project Manager that such damage or breakage was inevitable as a result of the condition of theitem concerned B CLEARING AWAY The Contractor shall remove all temporary works, rubbish, debris and surplus materials from the site as they accumulate and upon completion of the works, remove and clear away all plant, equipment, rubbish, unused materials and stains and leave in a clean and tidy state to the reasonable satisfaction of the Project Manager. The whole of the works shall be delivered up clean, complete and in perfect condition in every respect to the satisfaction of the Project Manager. C CLAIMS It shall be a condition of this contract that upon it becoming reasonably apparent to the Contractor that he has incurred losses and / or expenses due to any of the contract conditions, or by any other reason whatsoever, he shall present such a claim or intent to claim notice to the PROJECT MANAGER within the contract period. No claim shall be entertained upon the expiry of the said contract period.		before any alteration or demolition work commences. Prices shall include for all cleaning and preparatory work to structure and finishes and for making good to all finishes on completion whether or not	
damage which may occur to materials required for re-use during their removal unless it is certified by the Project Manager that such damage or breakage was inevitable as a result of the condition of theitem concerned B CLEARING AWAY The Contractor shall remove all temporary works, rubbish, debris and surplus materials from the site as they accumulate and upon completion of the works, remove and clear away all plant, equipment, rubbish, unused materials and stains and leave in a clean and tidy state to the reasonable satisfaction of the Project Manager. The whole of the works shall be delivered up clean, complete and in perfect condition in every respect to the satisfaction of the Project Manager. C CLAIMS It shall be a condition of this contract that upon it becoming reasonably apparent to the Contractor that he has incurred losses and / or expenses due to any of the contract conditions, or by any other reason whatsoever, he shall present such a claim or intent to claim notice to the PROJECT MANAGER within the contract period. No claim shall be entertained upon the expiry of the said contract period.		materials shall be carefully removed from building and carted away	
The Contractor shall remove all temporary works, rubbish, debris and surplus materials from the site as they accumulate and upon completion of the works, remove and clear away all plant, equipment, rubbish, unused materials and stains and leave in a clean and tidy state to the reasonable satisfaction of the Project Manager. The whole of the works shall be delivered up clean, complete and in perfect condition in every respect to the satisfaction of the Project Manager. C CLAIMS It shall be a condition of this contract that upon it becoming reasonably apparent to the Contractor that he has incurred losses and / or expenses due to any of the contract conditions, or by any other reason whatsoever, he shall present such a claim or intent to claim notice to the PROJECT MANAGER within the contract period. No claim shall be entertained upon the expiry of the said contract period.		damage which may occur to materials required for re-use during their removal unless it is certified by the Project Manager that such damage or breakage was inevitable as a result of the condition of theitem	
surplus materials from the site as they accumulate and upon completion of the works, remove and clear away all plant, equipment, rubbish, unused materials and stains and leave in a clean and tidy state to the reasonable satisfaction of the Project Manager. The whole of the works shall be delivered up clean, complete and in perfect condition in every respect to the satisfaction of the Project Manager. C CLAIMS It shall be a condition of this contract that upon it becoming reasonably apparent to the Contractor that he has incurred losses and / or expenses due to any of the contract conditions, or by any other reason whatsoever, he shall present such a claim or intent to claim notice to the PROJECT MANAGER within the contract period. No claim shall be entertained upon the expiry of the said contract period.	В	CLEARING AWAY	
perfect condition in every respect to the satisfaction of the Project Manager. C CLAIMS It shall be a condition of this contract that upon it becoming reasonably apparent to the Contractor that he has incurred losses and / or expenses due to any of the contract conditions, or by any other reason whatsoever, he shall present such a claim or intent to claim notice to the PROJECT MANAGER within the contract period. No claim shall be entertained upon the expiry of the said contract period.		surplus materials from the site as they accumulate and upon completion of the works, remove and clear away all plant, equipment, rubbish, unused materials and stains and leave in a clean	
It shall be a condition of this contract that upon it becoming reasonably apparent to the Contractor that he has incurred losses and / or expenses due to any of the contract conditions, or by any other reason whatsoever, he shall present such a claim or intent to claim notice to the PROJECT MANAGER within the contract period. No claim shall be entertained upon the expiry of the said contract period.		perfect condition in every respect to the satisfaction of the Project	
	С	It shall be a condition of this contract that upon it becoming reasonably apparent to the Contractor that he has incurred losses and / or expenses due to any of the contract conditions, or by any other reason whatsoever, he shall present such a claim or intent to claim notice to the PROJECT MANAGER within the contract period. No	
LATTIER TO COLLECTION		Carried to collection	

ITEM	DESCRIPTION	K.SHS
A	PAYMENTS The tenderer's attention is drawn to the fact that the GOVERNMENT DOES NOT MAKE ADVANCE PAYMENTS but pays for work done and materials delivered to sit: all in accordance with Clause 23 of the Conditions of Contract Agreement. In order to facilitate this, a list of the general component elements for the works is given at the summary page of these specifications and the tenderer is requested to break down his tender sum commensurate to the said elements	
В	PREVENTION OF ACCIDENT, DAMAGE OR LOSS	
	The Contractor is notified that these works are to be carried out on a restricted site where the client is going on with other nomal activities. The Contractor is thus instructed to take reasonable care in the execution of the works as to prevent accidents, damage or loss and disruoption of activities beeing carried out by the Client. The Contractor shall allow in his rates any expense he deemed necessary by taking such care within the site.	
С	WORKING CONDITIONS	
	The Contractor shall allow in his rates for any interferance that he may encounter in the course of the works for the Client may in some cases ask the Contractor not to proceed with the works until some activities within the site are completed, as the facility will be operating as usual during the course of the contract.	
D	SIGNBOARD	
	Allow for providing, erecting, maintaining throughout the course of the Contract and afterwards clearing away a signboard as designed, specified and approved by the Project Manager.	
E	LABOUR CAMPS	
	The Contractor shall not be allowed to house labour on site. Allow for transporting workers to and from the site during the tenure of the contract.	
F	MATERIALS FROM DEMOLITIONS	
	Any materials arising from demolitions and not re-used shall become the property of the Employer. The Contractor shall allow in his rates the cost of transporting the demolished materials to the Employer,	
	Carried to collection	

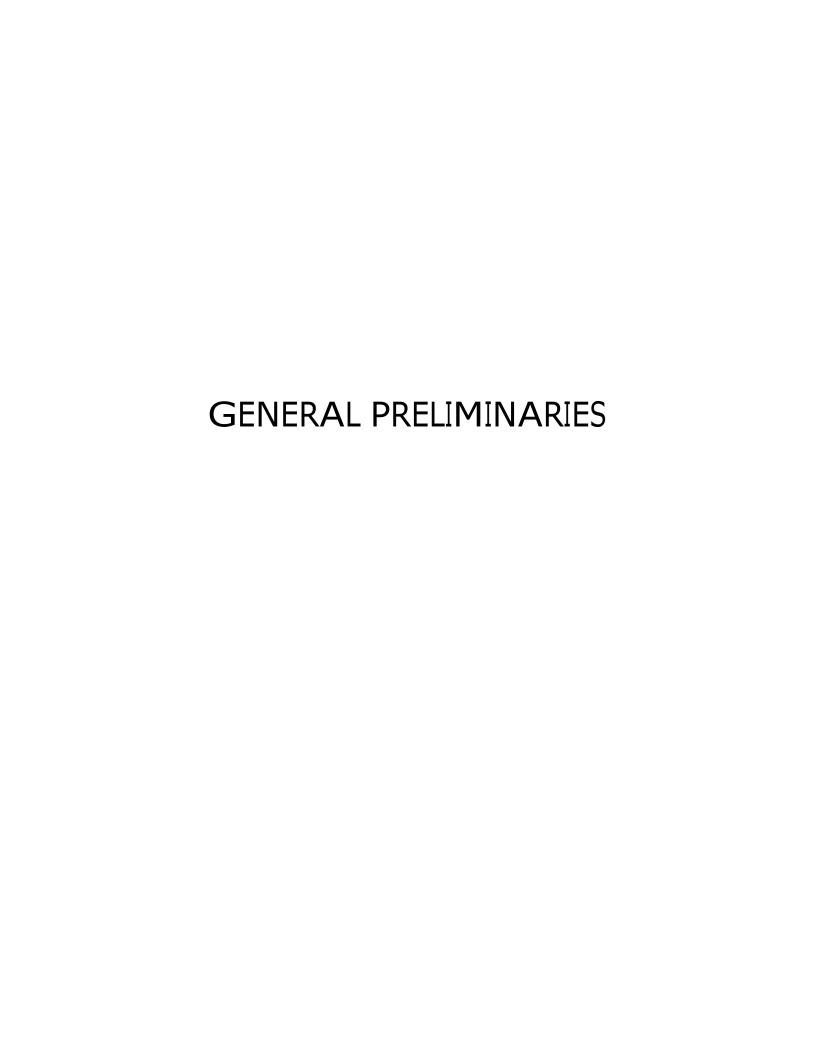
ITEM	DESCRIPTION	K.SHS
A	PRICING RATES The tenderer shall include for all costs in executing the whole of the works, including transport, replacing damaged items, fixing, all to comply with the said Conditions of Contract.	
В	SECURITY The Contractor shall allow for providing adequate security for the works and the workers in the course of execution of this contract. No claim will be entertained from the Contractor for not maintaining adequate security for both the works and workers.	
C	URGENCY OF THE WORKS The Contractor is notified that these "works are urgent" and should be completed within the period stated in these Particular Preliminaries.	
	The Contractor shall allow in his rates for any costs he/ she deems that he/she may incur by having to complete these works within the stipulated contract period.	
D	PAYMENT FOR MATERIALS ON SITE All materials for incorporation in the works must be stored on site before payment is effected, unless specifically exempted by the Project Manager. This is to include materials of the Contractor, nominated sub-Contractors and nominated suppliers.	
E	EXISTING SERVICES Prior to the commencement of any work, the Contractor is to ascertain from the relevant authority the exact position, depth and level of all existing services in the area and he/she shall make whatever provisions may be required by the authorities concerned for the support, maintenance and protection of such services.	
F	BID SECURITY The Bidder shall furnish, as part of his bid, a security as specified in the tender advertisement.	
	The bid security shall, at the bidder's option, be in the form of a certified cheque, bank draft, standby letter of credit or guarantee from a reputable bank located in Kenya or foreign bank which has been determined by the bidder to be acceptable to the Government. The format of the bank guarantee shall be in accordance with the sample forms of bid security included in the post qualification forms, other formats may be permitted, subject to the prior approval of the Government. Letters of credit, bank guarantees issued as surety for the bid shall be valid for a period of One Hundred and Fifty-Six (156) days from the date of Tender Opening.	
	Carried to collection	

ITEM	DESCRIPTION	K.SHS
A	PERFORMANCE BOND	
	A bond of 5% of the contract sum will be required in accordance with clause 6.00 (as amended) on award of contract of the Instructions to Tenderer's. No payment on account for the works executed will be made to the contractor until he has submitted the Performance Bond to the Project Manager duly signed, sealed and stamped from an approved Bank.	
В	TENDER DOCUMENTS	
	Tender documents are as listed in Clause 2.1 of the Instruction to Tenderer's Page STD/8	
C	DELIVERY OF TENDER	
	Tenders and all documents in connection therewith, as specified above must be delivered in the addressed envelope which should be properly sealed and deposited at the offices as specified in the letter accompanying these documents or as indicated in the advertisement.	
	Tenders will be opened at the time specified in the letter accompanying these Tender Documents or as indicated in the advertisement. Tenders delivered/received later than the above time will not be opened.	
D	VALUE ADDED TAX The Contractor's attention is drawn to the Legal Notice in the Finance Act part 3 Section 21(b) operative from 1 st September, 1993 which requires payment of VAT on all contracts. The Contractor should therefore include allowance in his rates and prices for prices for VAT and any other Government taxes currently in force.	
	The tenderer is advised that in accordance with Government public notice No. 35 & 36 Dated 11 th September 2003 operational from 1 st October 2003, VAT will be deducted against the contract sum at the prevailing rate by the Employer and remitted directly to the Commissioner of VAT through all interim certificates. It should however be noted that this is not additional tax but a new mode of payment for VAT, any excess payment will be refundable once the Contractor has submitted monthly returns to the Commissioner of VAT who will do the refunds when satisfied that the VAT regulations have been complied with.	
	NB: VAT SHALL be added at the Grand summary page (GS/1)	
	Carried to collection	

ITEM	DESCRIPTION	K.SHS
	SPECIAL PRELIMINARIES	
	PROJECT MANAGEMENT EXPENSES	
	Provide a provisional sum of Kenya Shillings Four Hundred and Eighty Thousand(Kshs 480,000.00) only for provision of lunch subsistence allowances and mobile phone airtime to be expended by the SDPW Officers asdirected	480,000.00
В	Allow for Contractor's profit and overheads (%)	
	Provide a provisional sum of Kenya Shillings Five Hundred thousand (Kshs 500,000.00) only for provision of necessary P.M's stationery and associated expenses to be expended as directed	500,000.00
D	Allow for Contractor's profit and overheads (%)	
	Provide a provisional sum of Kenya Shillings Two Hundred and Forty Thousand (Kshs 240,000.00) only for Clerk of works allowances	240,000.00
F	Allow for Contractor's profit and overheads (%)	
G	Transport	
	The Contractor shall provide for transportation during site trips i.e. from the SDPW - Nairobi Regional Office to the Site and Back to the SDPW - Nairobi Regional Office. Reimbursement to the Contractor for providing the transport services will be based per trip to the site and back during the currency of the contract at the rate as here below to be inserted.	
	Carried to collection	

ITEM	DESCRIPTION	K.SHS
A	PARTICULARS OF INSERTIONS TO BE MADE IN APPENDIX TO CONTRACT AGREEMENT	
	The following are the insertions to be made in the appendix to the Contract Agreement: -	
	Period of Final Measurement 3 Months From Practical completion	
	Defects Liability Period 6 Months from Practical completion	
	Date for Possession To be agreed with the Project Manager	
	Date for Completion24 Weeks from date of Possession	
	Liquidated and Ascertained At the rate of Kshs 35,000 per week or part thereof	
	Prime cost sums for which The Contractor desires to tender	
	Period of Interim Certificates Monthly	
	Period of Honouring Certificates 30 days	
	Percentage of Certified Value Retained 10%	
	Limit of Retention Fund 5%	
	Carried to collection	
	Carried to concensis	

ITEM	DESCRIPTION	K.SHS
	COLLECTION	
	Brought forward from page PP/1	
	Brought forward from page PP/2	
	Brought forward from page PP/3	
	Brought forward from page PP/4	
	Brought forward from page PP/5	
	Brought forward from page PP/6	
	Brought forward from page PP/7	
	TOTAL FOR PARTICULAR PRELIMINARIES CARRIED TO GRAND SUMMARY	
	PAGE	



ITEM		DESCRIPTION	K.SHS
	GENERAL PR	RELIMINARIES	
A.	PRICING ITE	MS OF PRELIMINARIES AND PREAMBLES	
		e inserted against items of Preliminaries in the Contractor's of Quantities and Specification.	
	for the various involved in	ctor shall be deemed to have included in his prices or rates ous items in the Bills of Quantities or Specification for all costs complying with all the requirements for the proper execution e of the works in the Contract.	
В.	ABBREVIA ⁻	TIONS	
	and shall be	these Bills, units of measurement and terms are abbreviated e all the requirements for the proper execution of the whole is in the Contract.	
	C.M.	Shall mean cubic metre	
	S.M.	Shall mean square metre	
	L.M.	Shall mean linear metre	
	ММ	Shall mean Millimetre	
	Kg.	Shall mean Kilogramme	
	No.	Shall mean Number	
	Prs.	Shall mean Pairs	
		mean the British Standard Specification Published by the dards Institution, 2 Park Street, London W.I., England.	
		all mean the whole of the preceding description except as the description in which it occurs.	
	m.s.	Shall mean measured separately.	
	a.b.d	Shall mean as before described.	
		Carried to collection	

ITEM	DESCRIPTION	K.SHS
A.	EXCEPTION TO THE STANDARD METHOD OF MEASUREMENT	
	Attendance; Clause B19(a) of the Standard Method of Measurement is deleted and the following clause is substituted:-	
	Attendance on nominated Sub-Contractors shall be given as an item in each case shall be deemed to include: allowing use of standing scaffolding, mess rooms, sanitary accommodation and welfare facilities; provision of special scaffolding where necessary; providing space for office accommodation and for storage of plant and materials; providing light and water for their work: clearing away rubbish; unloading checking and hoisting: providing electric power and removing and replacing duct covers, pipe casings and the like necessary for the execution and testing of Sub- Contractors' work and being responsible for the accuracy of the same.	
	Fix Only:-	
	"Fix Only" shall mean take delivery at nearest railway station (Unless otherwise stated), pay all demurrage charges, load and transport to site where necessary, unload, store, unpack, assemble as necessary, distribute to position, hoist and fix only.	
В.	EMPLOYER	
	The "Employer" is: The Managing Director, National Mining Corporation - Nairobi, Kenya	
	The term "Employer" and "Government" wherever used in the contract document shall be synonymous	
C.	PROJECT MANAGER	
	The term "P.M." wherever used in these Bills of Quantities shall be deemed to imply the Project Manager as defined in Condition 1 of the Conditions of Contract or such person or persons as may be duly authorised to represent him on behalf of the Government.	
D.	ARCHITECT	
	The term "Architect" shall be deemed to mean "The P.M." as defined above whose address unless otherwise notified is Regional Works Officer, Nairobi Region - State Department of Public Works, P.O. Box 42267, NAIROBI.	
	Carried to collection	
	ı	

ITEM	DESCRIPTION	K.SHS
A	QUANTITY SURVEYOR	
	The term "Quantity Surveyor" shall be deemed to mean "The P.M." as defined above whose address unless otherwise notified is Regional Works Officer, Nairobi Region - State Department of Public Works, P.O. Box 42267, NAIROBI.	
В	ELECTRICAL ENGINEER	
	The term "Electrical Engineer" shall be deemed to mean "The P.M." as defined above whose address unless otherwise notified is Regional Works Officer, Nairobi Region - State Department of Public Works, P.O. Box 42267, NAIROBI.	
С	MECHANICAL ENGINEER	
	The term "Mechanical Engineer" shall be deemed to mean "The P.M." as defined above whose address unless otherwise notified is Regional Works Officer, Nairobi Region - State Department of Public Works, P.O. Box 42267, NAIROBI.	
D	STRUCTURAL ENGINEER	
	The term "Structural Engineer" shall be deemed to mean "The P.M." as defined above whose address unless otherwise notified is Regional Works Officer, Nairobi Region - State Department of Public Works, P.O. Box 42267, NAIROBI.	
E	FORM OF CONTRACT	
	The Form of Contract shall be as stipulated in the Republic of Kenya's Standard Tender Document for Procurement of Building Works(2000 Edition) included herein	
	The Conditions of Contract are also included herein	
	Conditions of Contract	
	These are numbered from 1 to 37 as set out in pages 18 to 38 of these tender documents.	
	Particulars of insertions to be made in the Appendix to the Contract Agreement will be found in the Particular Preliminaries part of these Bills of Quantities	
	Carried to collection	
	<u> </u>	

ITEM	DESCRIPTION	K.SHS
A	BOND	
	The Contractor shall find and submit on the Form of Tender an approved bank who will be willing to be bound to the Government in an amount equal to five per cent (5) of the Contract amount for the due performances of the Contract up to the date of completion as certified by the PROJECT MANAGER and who will, when and if called upon, sign a Bond to that effect on the relevant standard form included herein. (without the addition of any limitations) on the same day as the Contract Agreement is signed, by the Government, the Contractor shall furnish within seven days another Surety to the approval of the Government.	
В	PLANT, TOOLS AND VEHICLES	
	Allow for providing all scaffolding, plant, tools and vehicles required for the works except in so far as may be stated otherwise herein and except for such items specificallyand only required for the use of nominated Sub-Contractors as described herein. No timber used for scaffolding, formwork or temporary works of any kind shall be used afterwards in the permanent work.	
С	TRANSPORT.	
	Allow for transport of workmen, materials, etc., to and from the site at such hours and by such routes as may be permitted by the competent authorities.	
D	MATERIALS AND WORKMANSHIP.	
	All materials and workmanship used in the execution of the work shall be of the best quality and description unless otherwise stated. The Contractor shall order all materials to be obtained from overseas immediately after the Contract is signed and shall also ensure they are onsite when required for use in the works. The Bills of Quantities shall not be used for the purpose of ordering materials.	
E	SIGN FOR MATERIALS SUPPLIED.	
	The Contractor will be required to sign a receipt for all articles and materials supplied by the PROJECT MANAGER at the time of taking deliver thereof, as having received them in good order and condition, and will thereafter be responsible for any loss or damage and for replacements of any such loss or damage with articles and/or materials which will be supplied by the PROJECT MANAGER at the current market prices including Customs Duty and V.A.T., all at the Contractor's own cost and expense, to the satisfaction of the PROJECT MANAGER	
	Carried to collection	

ITEM	DESCRIPTION	K.SHS
Α	STORAGE OF MATERIALS	
	The Contractor shall provide at his own risk and cost where directed on the site weather proof lock-up sheds and make good damaged or disturbed surfaces upon completion to the satisfaction of the PROJECT MANAGER Nominated Sub-Contractors are to be made liable for the cost of any storage accommodation provided especially for their use.	
В	SAMPLES	
	The Contractor shall furnish at his own cost any samples of materials or workmanship including concrete test cubes required for the works that may be called for by the PROJECT MANAGER for his approval until such samples are approved by the PROJECT MANAGER and the PROJECT MANAGER, may reject any materials or workmanship not in his opinion to be up to approved samples. The PROJECT MANAGER shall arrange for the testing of such materials as he may at his discretion deem desirable, but the testing shall be made at the expense of the Contractor and not at the expense of the PROJECT MANAGER. The Contractor shall pay for the testing in accordance with the current scale of testing charges laid down by the Ministry of Roads, Housing and Public Works.	
	The procedure for submitting samples of materials for testing and the method of marking for identification shall be as laid down by the PROJECT MANAGER The Contractor shall allow in his tender for such samples and tests except those in connection with nominated subcontractors' work.	
С	GOVERNMENT ACTS REGARDING WORKPEOPLE ETC.	
	Allow for complying with all Government Acts, Orders and Regulations in connection with the employment of Labour and other matters related to the execution of the works. In particular the Contractor's attention is drawn to the provisions of the Factory Act 1950 and his tender must include for all costs arising or resulting from compliance with any Act, Order or Regulation relating to Insurances, pensions and holidays for workpeople or so the safety, health and welfare of the workpeople.	
	The Contractor must make himself fully acquainted with current Acts and Regulations, including Police Regulations regarding the movement, housing, security and control of labour, labour camps, passes for transport, etc. It is most important that the Contractor, before tendering, shall obtain from the relevant Authority the fullest information regarding all such regulations and/or restrictions which may affect the organisation of the works, supply and control of labour, etc., and allow accordingly in his tender. No claim in respect of want of knowledge in this connection will be entertained.	
	Carried to collection	

ITEM	DESCRIPTION	K.SHS
Α	SECURITY OF WORKS ETC.	
	The Contractor shall be entirely responsible for the security of all the works stores, materials, plant, personnel, etc., both his own and subcontractors' and must provide all necessary watching, lighting and other precautions as necessary to ensure security against theft, loss or damage and the protection of the public.	
В	PUBLIC AND PRIVATE ROADS.	
	Maintain as required throughout the execution of the works and make good any damage to public or private roads arising from or consequent upon the execution of the works to the satisfaction of the local and other competent authority and the PROJECT MANAGER	
С	EXISTING PROPERTY.	
	The Contractor shall take every precaution to avoid damage to all existing property including roads, cables, drains and other services and he will be held responsible for and shall make good all such damage arising from the execution of this contract at his own expense to the satisfaction of the PROJECT MANAGER	
D	VISIT SITE AND EXAMINE DRAWINGS.	
	The Contractor is recommended to examine the drawings and visit the site the location of which is described in the Particular Preliminaries hereof. He shall be deemed to have acquainted himself therewith as to its nature, position, means of access or any other matter which, may affect his tender. No claim arising from his failure to comply with this recommendation will be considered.	
E	ACCESS TO SITE AND TEMPORARY ROADS.	
	Means of access to the Site shall be agreed with the PROJECT MANAGER prior to commencement of the work and Contractor must allow for building any necessary temporary access roads for the transport of the materials, plant and workmen as may be required for the complete execution of the works including the provision of temporary culverts, crossings, bridges, or any other means of gaining access to the Site. Upon completion of the works, the Contractor shall remove such temporary access roads; temporary culverts, bridges, etc., and make good and reinstate all works and surfaces disturbed to the satisfaction of the PROJECT MANAGER	
	Carried to collection	

ITEM	DESCRIPTION	K.SHS
Α	AREA TO BE OCCUPIED BY THE CONTRACTOR	
В	The area of the site which may be occupied by the Contractor for use of storage and for the purpose of erecting workshops, etc., shall be defined on site by the PROJECT MANAGER OFFICE ETC. FOR THE PROJECT MANAGER (NOT APPLICABLE) The Contractor shall provide, erect and maintain where directed on site and afterwards dismantle the site office of the standard type, complete	
	with furniture. He shall also provide a strong metal trunk complete with strong hasp and staple fastening and two keys. He shall provide, erect and maintain a lock-up type water or bucket closet for the sole use of the PROJECT MANAGER including making temporary connections to the drain where applicable to the satisfaction of Government and Medical Officer of Health and shall provide services of cleaner and pay all conservancy charges and keep both office and closet in a clean and sanitary condition from commencement to the completion of the works and dismantle and make good disturbed surfaces. The office and closet shall be completed before the Contractor is permitted to commence the works. The Contractor shall make available on the Site as and when required by the "PROJECT MANAGER" a modern and accurate level together with levelling staff, ranging rods and 50 metre metallic or linen	
С	WATER AND ELECTRICITY SUPPLY FOR THE WORKS	
	The Contractor shall provide at his own risk and cost all necessary water, electric light and power required for use in the works. The Contractor must make his own arrangements for connection to the nearest suitable water main and for metering the water used. He must also provide temporary tanks and meters as required at his own cost and clear away when no longer required and make good on completion to the entire satisfaction of the PROJECT MANAGER . The Contractor shall pay all charges in connection herewith. No guarantee is given or implied that sufficient water will be available from mains and the Contractor must make his own arrangements for augmenting this supply at his own cost. Nominated Subcontractors are to be made liable for the cost of any water or electric current used and for any installation provided especially for their own use.	
D	SANITATION OF THE WORKS	
	The Sanitation of the works shall be arranged and maintained by the Contractor to the satisfaction of the Government and/or Local Authorities, Labour Department and the PROJECT MANAGER	
	Carried to collection	

ITEM	DESCRIPTION	K.SHS
Α	SUPERVISION AND WORKING HOURS	
	The works shall be executed under the direction and to the entire satisfaction in all respects of the PROJECT MANAGER who shall at all times during normal working hours have access to the works and to the yards and workshops of the Contractor and sub-Contractors or other places where work is being prepared for the contract.	
В	PROVISIONAL SUMS.	
	The term "Provisional Sum" wherever used in these Bills of Quantities shall have the meaning stated in Section A item A7(i) of the Standard Method of Measurement. Such sums are net and no addition shall be made to them for profit.	
С	PRIME COST (OR P.C.) SUMS.	
	The term "Prime Cost Sum" or "P.C. Sum" wherever used in these Bills of Quantities shall have the meaning stated in Section A item A7 (ii) of the Standard Method of Measurement. Persons or firms nominated by the PROJECT MANAGER to execute work or to provide and fix materials or goods are described herein as Nominated Sub-Contractors. Persons or firms so nominated to supply goods or materials are described herein as Nominated Suppliers.	
D	PROGRESS CHART.	
	The Contractor shall provide within two weeks of Possession of Site and in agreement with the PROJECT MANAGER a Progress Chart for the whole of the works including the works of Nominated Sub-Contractors; one copy to be handed to the PROJECT MANAGER and a further copy to be retained on Site. Progress to be recorded and chart to be amended as necessary as the work proceeds.	
C.	ADJUSTMENT OF P.C. SUMS.	
	In the final account all P.C. Sums shall be deducted and the amount properly expended upon the PROJECT MANAGER'S order in respect of each of them added to the Contract sum. The Contractor shall produce to the PROJECT MANAGER such quotations, invoices or bills, properly receipted, as may be necessary to show the actual details of the sums paid by the Contractor. Items of profit upon P.C. Sums shall be adjusted in the final account pro-rata to the amount paid. Items of "attendance"	
	Carried to collection	

ITEM	DESCRIPTION	K.SHS					
A	ADJUSTMENT OF P.C. SUMS. Ctd						
	Should the Contractor be permitted to tender and his tender be accepted of any work for which a P.C. Sum is included in these Bill of Quantities profit and attendance will be allowed at the same rate as it would be if the work were executed by a Nominated Sub-Contractor.						
В	ADJUSTMENT OF PROVISIONAL SUMS.						
	In the final account all Provisional Sums shall be deducted and the value of the work properly executed in respect of them upon the PROJECT MANAGER's order added to the Contract Sum. Such work shall be valued as described for Variations, but should any part of the work be executed by a Nominated Sub-Contractor, the value of such work or articles for the work to be supplied by a Nominated Supplier, the value of such work or articles shall be treated as a P.C. Sum and profit and attendance comparable to that contained in the priced Bills of Quantities for similar items added.						
С	NOMINATED SUB-CONTRACTORS						
	When any work is ordered by the PROJECT MANAGER to be executed by nominated sub-contractors, the Contractor shall enter into sub-contracts and shall thereafter be responsible for such sub-contractors in every respect. Unless otherwise described the Contractor is to provide for such Sub-Contractors any or all of the facilities described in these Preliminaries. The Contractor should price for these with the nominated Sub-contract Contractor's work concerned in the P.C. Sums under the description "add for Attendance".						
D	DIRECT CONTRACTS						
	Notwithstanding the foregoing conditions, the Government reserves the right to place a "Direct Contract" for any goods or services required in the works which are covered by a P.C. Sum in the Bills of Quantities and to pay for the same direct. In any such instances, profit relative to the P.C. Sum the priced Bills of Quantities will be adjusted as described for P.C. Sums and allowed.						
	Carried to collection						

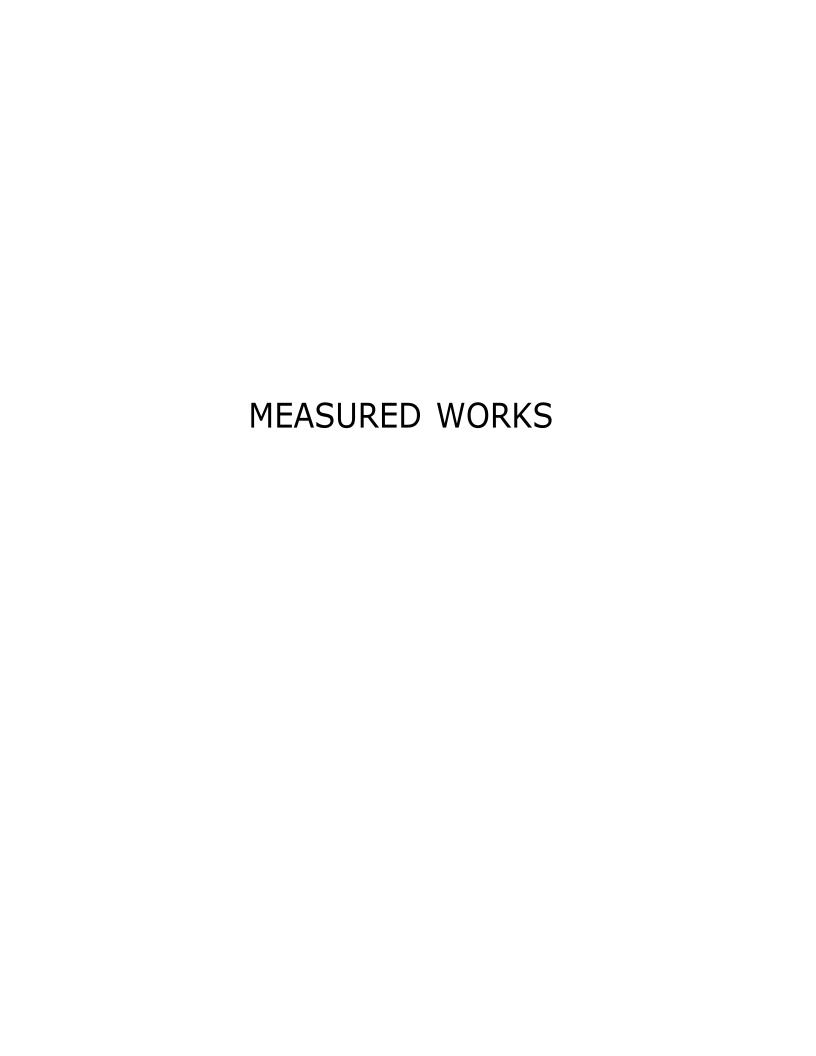
ITEM	DESCRIPTION	K.SHS			
Α	ATTENDANCE UPON OTHER TRADESMEN, ETC.				
	The Contractor shall allow for the attendance of trade upon trade and shall afford any tradesmen or other persons employed for the execution of any work not included in this Contract every facility for carrying out their work and also for use of his ordinary scaffolding. The Contractor, however, shall not be required to erect any special scaffolding for them. The Contractor shall perform such cutting away for and making good after the work of such tradesmen or persons as may be ordered by the PROJECT MANAGER and the work will be measured and paid for to the extent executed at rates provided in these Bills.				
В	INSURANCE The Contractor shall insure as required in Clause 30 of the Conditions of Contract. No payment on account of the work executed will be made to the Contractor until he has satisfied the PROJECT MANAGER either by production of an Insurance Policy or and Insurance Certificate that the provision of the foregoing Insurance Clauses have been complied with in all respects. Thereafter the PROJECT MANAGER shall from time to time ascertain that premiums are duly paid up by the Contractor who shall if called upon to do so, produce the receipted premium renewals for the PROJECT MANAGER's inspection.				
С	PROVISIONAL WORK				
	All work described as "Provisional" in these Bills of Quantities is subject to remeasurement in order to ascertain the actual quantity executed for which payment will be made. All "Provisional" and other work liable to adjustment under this Contract shall left uncovered for a reasonable time to allow all measurements needed for such adjustment to be taken by the PROJECT MANAGER Immediately the work is ready for measuring, the Contractor shall give notice to the PROJECT MANAGER. If the Contractor makes default in these respects he shall if the PROJECT MANAGER so directs uncover the work to enable all measurements to be taken and afterwards reinstate at his own expense.				
D	ALTERATIONS TO BILLS, PRICING, ETC. Any unauthorised alteration or qualification made to the text of the Bills of Quantities may cause the Tender to be disqualified and will in any case be ignored. The Contractor shall be deemed to have made allowance in his prices generally to cover any items against which no price has been inserted in the priced Bills of Quantities. All items of measured work shall be priced in detail and the Tenders containing Lump Sums to cover trades or groups of work must be broken down to show the price of each item before they will be accepted.				
	Carried to collection				


B II	Blasting will only be allowed with the express permission of the PROJECT MANAGER in writing. All blasting operations shall be carried out at the Contractor's sole risk and cost in accordance with any Government regulations in force for the time being, and any special regulations laid down by the PROJECT MANAGER governing the use and storage of explosives. MATERIALS ARISING FROM EXCAVATIONS Materials of any kind obtained from the excavations shall be the property of the Government. Unless the PROJECT MANAGER directs otherwise such materials shall be dealt with as provided in the Contract. Such materials shall only be used in the works, in substitution of materials which the Contractor would otherwise have had to supply with the	
B I	MANAGER in writing. All blasting operations shall be carried out at the Contractor's sole risk and cost in accordance with any Government regulations in force for the time being, and any special regulations laid down by the PROJECT MANAGER governing the use and storage of explosives. MATERIALS ARISING FROM EXCAVATIONS Materials of any kind obtained from the excavations shall be the property of the Government. Unless the PROJECT MANAGER directs otherwise such materials shall be dealt with as provided in the Contract. Such materials shall only be used in the works, in substitution of materials which the Contractor would otherwise have had to supply with the	
, , , , ,	Materials of any kind obtained from the excavations shall be the property of the Government. Unless the PROJECT MANAGER directs otherwise such materials shall be dealt with as provided in the Contract. Such materials shall only be used in the works, in substitution of materials which the Contractor would otherwise have had to supply with the	
, , , , ,	property of the Government. Unless the PROJECT MANAGER directs otherwise such materials shall be dealt with as provided in the Contract. Such materials shall only be used in the works, in substitution of materials which the Contractor would otherwise have had to supply with the	
C	written permission of the PROJECT MANAGER Should such permission be given, the Contractor shall make due allowance for the value of the materials so used at a price to be agreed.	
	PROTECTION OF THE WORKS.	
(a F r	Provide protection of the whole of the works contained in the Bills of Quantities, including casing, casing up, covering or such other means as may be necessary to avoid damage to the satisfaction of the PROJECT MANAGER and remove such protection when no longer required and make good any damage which may nevertheless have been done at completion free of cost to the Government.	
D F	REMOVAL OF RUBBISH ETC.	
ā	Removal of rubbish and debris from the Buildings and site as it accumulates and at the completion of the works and remove all plant, scaffolding and unused materials at completion.	
E \	WORKS TO BE DELIVERED UP CLEAN	
c c f f f t	Clean and flush all gutters, rainwater and waste pipes, manholes and drains, wash (except where such treatment might cause damage) and clean all floors, sanitary fittings, glass inside and outside and any other parts of the works and remove all marks, blemishes, stains and defects from joinery, fittings and decorated surfaces generally, polish door furniture and bright parts of metalwork and leave the whole of the buildings watertight, clean, perfect and fit for occupation to the approval of the PROJECT MANAGER	
		Ī.

ITEM	DESCRIPTION	K.SHS
Α.	GENERAL SPECIFICATION.	
	For the full description of materials and workmanship, method of execution of the work and notes for pricing, the Contractor is referred to the Ministry of Roads, Public Works and Housing General Specification dated 1976 or any subsequent revision thereof which is issued as a separate document, and which shall be allowed in all respects unless it conflicts with the General Preliminaries, Trade Preambles or other items in these Bills of Quantities.	
В.	TRAINING LEVY	
	The Contractor's attention is drawn to legal notice No. 237 of October, 1971, which requires payment by the Contractor of a Training Levy at the rate of 1/4 % of the Contract sum on all contracts of more than Kshs. 50,000.00 in value.	
C.	MATERIALS ON SITE	
	All materials for incorporation in the works must be stored on or adjacent	
	to the site before payment is effected unless specifically exempted by	
	the PROJECT MANAGER. This includes the materials of the Main	
	Contractor, Nominated Sub-Contractors and Nominated Suppliers.	
D.	HOARDING (NOT APPLICABLE) The Contractor shall enclose all the site under construction with a hoarding 2400 mm high consisting of iron sheets gauge 30 on 100×50 mm 2nd grade treated sawn cypress timber posts firmly secured at 1800 mm centres with two 75×50 mm 2nd grade treated sawn cypress timber rails. The Contractor is in addition required to take all precautions necessary for the safe custody of the works, materials, plant, public and Employer's property on the site.	
E.	HOISTING	
	The Contractor shall allow for all costs related to hoisting his and his Sub Contractor's materials for fixing at any level within the limits shown on the drawings or included in the general description of the works.	
F.	SCAFFOLDING	
	The Contractor shall allow for providing, erecting and dismantling all general scaffolding required for the works. The Contractor must allow here or in his rates for providing all special scaffolding required by his Sub Contractors, other than Nominated Sub Contractors carrying out works for which P.C. Sums are included in these Bills. Where the Contractor is required to provide special scaffolding for these latter Sub Contractors, an item is included for pricing under the relevant P.C. Sum.	
_	Carried to collection	

ITEM	DESCRIPTION	K.SHS
A.	CONTRACTOR'S SUPERINTENDENCE/SITE AGENT	
A.	CONTRACTOR'S SUPERINTENDENCE/SITE AGENT The Contractor shall constantly keep on the works a literate English speaking Agent or Representative, competent and experienced in the kind of work involved who shall give his whole experience in the kind of work involved and shall give his whole time to the superintendence of the works. Such Agent or Representative shall receive on behalf of the Contractor all directions and instructions from the Project Manager and such directions shall be deemed to have been given to the Contractor in accordance with the Conditions of Contract.	
	Carried to collection	
	Carried to collection	

DESCRIPTION	K.SHS
COLLECTION	
Brought Forward From Page GP/ 1	
Brought Forward From Page GP/ 2	
Brought Forward From Page GP/ 3	
Brought Forward From Page GP/ 4	
Brought Forward From Page GP/ 5	
Brought Forward From Page GP/ 6	
Brought Forward From Page GP/ 7	
Brought Forward From Page GP/ 8	
Brought Forward From Page GP/ 9	
Brought Forward From Page GP/ 10	
Brought Forward From Page GP/ 11	
Brought Forward From Page GP/ 12	
Brought Forward From Page GP/ 13	
TOTAL FOR GENERAL PRELIMINARIES CARRIED TO GRAND SUMMARY PAGE	
	COLLECTION Brought Forward From Page GP/ 1 Brought Forward From Page GP/ 2 Brought Forward From Page GP/ 3 Brought Forward From Page GP/ 4 Brought Forward From Page GP/ 5 Brought Forward From Page GP/ 6 Brought Forward From Page GP/ 7 Brought Forward From Page GP/ 8 Brought Forward From Page GP/ 9 Brought Forward From Page GP/ 10 Brought Forward From Page GP/ 11 Brought Forward From Page GP/ 12





ITEM	DESCRIPTION	QTY	UNIT	RATE	K.SHS
	MEASURED WORKS (3RD FLOOR)				
	Partitioning Works				
	Gypsum Dry Wall Partitions				
A	Supply, assemble and fix gypsum board partitions in panels constiting of steel studs at 600mm centers both ways with syrofoam infill; rawl bolted onto concrete floors, infilled with 12.5mm thick gypsum boards on both sides; all including appropriate fixing brackets and all other accessories; all in accordance with the manufacturer's recommendation; as per the Project	86	sm		
В	Architect's details Prepare and apply one undercoat and two finishing				
	coats of first quality silk vinyl plastic emulsion paint; to plastered wall surfaces; internal	172	sm		
	<u>Aluminium Partitions</u>				
	The following in partitions comprising 10mm thick laminated glazing in alumium framing and glazing approximately 2100mm from finished floor level;				
С	100 x 76 x 1.2mm thick natural anodised aluminium framing; base piece screwed at bottom and top; grooved to receive glazing (m/s)	198	lm		
D	76 x 44 x 1.2mm thick natural anodised aluminium framing; horizontal middle piece grooved to approval at both top and bottom to receive glazing (m/s)	198	lm		
Е	Ditto grooved to approval at both top and bottom to receive glazing (m/s)	198	lm		
F	76 x 44 x 1.2mm thick anodised powder coated aluminium framing; horizontal top piece grooved to approval at bottom to receive glazing (m/s) plugged and screwed to concrete backgrounds	198	lm		
G	76 x 44 x 1.2mm thick natural anodised aluminium framing; vertical piece grooved to approval at both sides to receive glazing; fixed to skirting, middle and top piece (m/s)	354	lm		
Н	76 x 74x 2.1mm thick natural anodised aluminium framing; vertical corner and entrance piece to approval <u>Aluminium beadings</u>	120	lm		
J	43 x 20 x 1.6mm thick beading member riveted to aluminium hollow section frames to glass (m/s)	600	lm		
K	$27.5 \times 17.25 \times 1.5$ mm thick beading to glass (m/s)	1042	lm		
L	$38 \times 38 \times 3.5$ mm thick angle section beading to glazing (m/s)	198	lm		
	Total Carried to Collection				

ITEM	DESCRIPTION	QTY	UNIT	RATE	K.SHS		
	Partitioning Works (Cont'd)						
	Rubber gasket						
А	25 x 12mm thick approved rubber lining to aluminium framing	1362	lm				
	Glazing						
В	10mm thick; laminated sand blasted glass to aluminium frames with rubber gaskets (m/s)	394	sm				
	<u>Films</u>						
С	Supply and fix one-way stripped films (as per sample to be approved on site) and as directed by the Project Manager	394	sm				
	<u>Sundries</u>						
D	45 x 25mm sillicon filler applied as directed and to the approval of the Project Manager at the joints between existing ceiling and aluminium top rail	294	lm				
	Total Carried to Collection						
	COLLECTION						
	From page MW / 1						
	From page MW / 2 (Above)						
	Total for Parttioning Works Carried to Summ	arv Dan					
	Total for Parttioning Works Carried to Summary Page						

ITEM	DESCRIPTION	QTY	UNIT	RATE	K.SHS
	Internal Finishes				
	Painting & Decoration Works				
А	Rub down existing painted/applied surfaces to remove dirt, stains, debris, loose paint flakes; clean surface and prepare surface to receive new paint; including all necessary repairs and make good disturbed areas	312	sm		
В	Prepare and apply one undercoat and two finishing coats of first quality plastic emulsion paint to existing plastered surfaces of walls; columns; beams; internal	312	sm		
	Total for Internal Finishes Carried to Summa	ry Page	9		

ITEM	DESCRIPTION	QTY	UNIT	RATE	K.SHS
	Floor Finishes Beds and Backings				
А	30 mm thick cement and sand backing (1:4); to receive granito floor finish (m/s) to concrete floors level; internal	412	sm		
	Approved tiles; premium quality; non slip 'Matt' Granito floor tiles to regular or other approved pattern; bedding and jointing in cement sand (1:4) mortar; grouting with matching cement to:				
В	10mm thick to Floors level; internal	412	sm		
С	Skirtings; 100mm wide with rounded junction with wall finish and coved junction with floor finish	148	lm		
	Total Floor Finishes Carried to Summary	Page			

ITEM	DESCRIPTION	QTY	UNIT	RATE	K.SHS		
	Ceiling Finishes						
	Accoustic Suspended Ceiling tiles as Armstrong or equal and approved; on and including proprietary pressed metal brandering system; measured over light fittings; including all cutting and trimming to light fittings; columns curved surfaces; finish to horizontal ceilings; edge trims and shadow gaps as necessary						
А	12mm thick ceiling board consisting of 600mm x 600mm panels	412	sm				
В	Extra standard panels with recess chrome light fitting (m/s)	174	no				
	Total for Ceiling Finishes Carried to Summary Page						


ITEM	DESCRIPTION	QTY	UNIT	RATE	K.SHS
	<u>Doors</u>				
	Frameless Glass Door at Main Entrance				
A	1800 x 2400mm high frameless double leaf door comprising of 2No. openable leaves and hang in approved means; each leaf complete with double action floor and overhead springs, hinges, door handles and other necessary iron-mongery and glazed with 8mm Thick clear sheet glass; sand-blasted with approved film	1	no		
	Frameless Glass Door to Office Suites				
В	900 x 2400mm high frameless single leaf door comprising of 1No. openable leaf and hang in approved means; each leaf complete with double action floor and overhead springs, hinges, door handles and other necessary iron-mongery and glazed with 8mm Thick clear sheet glass; sand-blasted with approved film	16	no		
	Internal Doors				
	50mm thick mahogany panelled door faced both sides with mahogany veneer and hardwood lipped all round in:				
С	Overall single-door size 900 x 2400 mm high complete with all necessary accessories; decorative beading all round the panel	3	no		
	Wrot mahogany as described in:				
D	200 x 50mm frame with three labours : moulded screwed and pelleted	18	lm		
Е	200 x 50mm Transome with four labours : moulded	3	lm		
F	75 x 25mm moulded architrave.	18	lm		
G	20 x 25 mm quadrant beading	18	lm		
Н	20 x 25 mm glazing beading	10	lm		
	Carried to Collection	<u> </u>	I	<u> </u>	

ITEM	DESCRIPTION	QTY	UNIT	RATE	K.SHS
	Doors (Cont'd)				
	Ironmongery				
	nonmongery				
	Supply and fix the following ironmongery from 'ASSA ABLOY' or other equal & approved manufacturer including all necessary matching screws.				
А	Euro cylinder lockset with solid steel handle on rose: ref. QDS-051/85 SS	3	no		
В	Ball bearing stainless steel hinges: ref. HN-BB-403030 SS	5	prs		
С	Oval satin nickle floor/ wall mounted door stop: ref. DS-C1 SN	3	no		
D	Retro 4 with square steel cover heavy duty door closer: ref. JRETRO4	3	no		
Е	Stainless steel kicking plate sized to order: ref. KP-800- 200 AS	3	no		
	Painting and Decoration				
	Prepare and apply one coat of aluminium primer as before fixing: to back of wood				
F	Surfaces over 200 but not exceeding 300mm	18	lm		
G	Surfaces over 100 but not exceeding 200mm	18	lm		
Н	Ditto: not exceeding 100mm	18	lm		
	Prepare and apply three coats of premium quality clear varnish as to:				
J	Timber surfaces; externally	15	sm		
К	Timber surfaces; internally	15	sm		
	Carried to Collection				
	COLLECTION				
	From page MW / 6				
	From page MW / 7 (Above)				
	Total for Doors Carried to Summary Pa	ge			

ITEM	DESCRIPTION	QTY	UNIT	RATE	K.SHS
	To Existing Aluminium Windows				
	Heavy Duty Executive Window Blinds				
Α	Supply and fix high quality executive window blinds; horizontal slate blinds each size 125mm wide x 210mm Thick; including netting and all fixing accessories; to general glazed window surfaces; as per samples approved by the Project Architect	136	sm		
	Total for Executive Window Blinds Carried to Su	mmary	Page		

ITEM	DESCRIPTION	QTY	UNIT	RATE	K.SHS
	Front Decention Counter				
	Front Reception Counter				
	Supply and fix 20 mm thick granite counter top with bull				
	nosed edges; on and including 25 mm thick blockboard fixed on 25x25 mm RHS supports; as				
	detailed: allow for cutting holes for all grommets and				
	supply of pvc grommets to approval				
А	1045 x 1800 mm long counter top	1	no		
В	125 x 1800 mm long fascia	1	no		
С	50 x 1800 mm long fascia	1	no		
	<u>Gypsum Cladding</u>				
D	Gypsum cladding; around Reception counter; fixed				
	onto blockboard surfaces; including necessary timber backing and fixing accessories; as Project Architect's				
	specifications	6	sm		
	<u>Glazing</u>				
E	6mm thick toughened glass fixed to blockboard				
-	surfaces; panes exceeding 0.5 square meters but not				
	exceeding 1.0 square meters	4	sm		
F	drawer overall size 300 x 150 x 500 mm deep: complete				
	with proprietary metal rollers, union lock and drawer				
	handle; 20x50 mm softwood drawer stopper: prepare	1			
	and apply three coats of gloss paint	1	no		
G	12mm Thick MDF modesty panel; fixed with aluminium				
	bearer to sides of desktop; spray paint three coats of automotive paint; to Architects approval	2			
	automotive paint, to Architects approval	2	no		
	<u>Signage</u>				
Н	Allow for the supply and fixing of signage to Reception				
	Counter; approximately 1 square meter; including all				
	the necessary fixing accessories; as per Client's				
	specifications; as directed by the Project Architect	1	no		
	Total for Front Reception Counter Carried to Sui	nmary	Page		

ITEM	DESCRIPTION	QTY	UNIT	RATE	K.SHS	
	SUMMARY PAGE FOR MEASURED WORKS					
1	Partitioning Works					
2	Internal Finishes					
3	Floor Finishes					
4	Ceiling Finishes					
5	Doors					
6	Executive Window Blinds					
7	Front Reception Counter					
	TOTAL FOR 3RD FLOOR WORKS CARRIED TO GRAND SUMMARY					



ITEM	DESCRIPTION	QTY	UNIT	RATE	K.SHS
	MEASURED WORKS (4TH FLOOR)				
	Partitioning Works				
	Gypsum Dry Wall Partitions				
A	Supply, assemble and fix gypsum board partitions in panels constiting of steel studs at 600mm centers both ways with syrofoam infill; rawl bolted onto concrete floors, infilled with 12.5mm thick gypsum boards on both sides; all including appropriate fixing brackets and all other accessories; all in accordance with the				
	manufacturer's recommendation; as per the Project Architect's details	258	sm		
В	Ditto but Water Proof boards to Wet Areas; all including appropriate fixing brackets and all other accessories	58	sm		
С	Prepare and apply one undercoat and two finishing coats of first quality silk vinyl plastic emulsion paint; to plastered wall surfaces; internal	632	sm		
	Aluminium Partitions				
	The following in partitions comprising 10mm thick laminated glazing in alumium framing and glazing				
	approximately 2100mm from finished floor level;				
D	100 x 76 x 1.2mm thick natural anodised aluminium framing; base piece screwed at bottom and top; grooved to receive glazing (m/s)	356	lm		
Е	76 x 44 x 1.2mm thick natural anodised aluminium framing; horizontal middle piece grooved to approval at both top and bottom to receive glazing (m/s)				
		356	lm		
F	Ditto grooved to approval at both top and bottom to receive glazing (m/s)	356	lm		
G	76 x 44 x 1.2mm thick anodised powder coated aluminium framing; horizontal top piece grooved to approval at bottom to receive glazing (m/s) plugged	356	lm		
Н	and screwed to concrete backgrounds 76 x 44 x 1.2mm thick natural anodised aluminium framing; vertical piece grooved to approval at both sides to receive glazing; fixed to skirting, middle and	330			
J	top piece (m/s) 76 x 74x 2.1mm thick natural anodised aluminium framing; vertical corner and entrance piece to	638	lm		
	approval <u>Aluminium beadings</u>	216	lm		
K	$43 \times 20 \times 1.6$ mm thick beading member riveted to aluminium hollow section frames to glass (m/s)	1080	lm		
L	$27.5 \times 17.25 \times 1.5$ mm thick beading to glass (m/s)	1876	lm		
М	$38 \times 38 \times 3.5$ mm thick angle section beading to glazing (m/s)	356	lm		
	Total Carried to Collection				

Partitioning Works (Cont'd) Rubber gasket A 25 x 12mm thick approved rubber lining to aluminium	
A 25 x 12mm thick approved rubber lining to aluminium	
framing 2452 lm	
Glazing	
B 10mm thick; laminated sand blasted glass to aluminium frames with rubber gaskets (m/s) 710 sm	
<u>Films</u>	
C Supply and fix one-way stripped films (as per sample to be approved on site) and as directed by the Project Manager 710 sm	
<u>Sundries</u>	
D 45 x 25mm sillicon filler applied as directed and to the approval of the Project Manager at the joints between existing ceiling and aluminium top rail 530 Im	
Total Carried to Collection	
COLLECTION	
From page MW / 1	
From page MW / 2 (Above)	
Total for Parttioning Works Carried to Summary Page	

ITEM	DESCRIPTION	QTY	UNIT	RATE	K.SHS
	Internal Finishes				
	Wall Padding to Internal Dry Walls of Executive Suites				
A	Internal Wall Padding to walls; in-filled with padded accoustic foam wall lining; including timber backing and framing; complete with high quality rexin fabric in approved pattern and moulded hardwood beading; as per samples approved by the Client; all to Project Architect's specifications	258	sm		
	Painting & Decoration Works				
В	Rub down existing painted/applied surfaces to remove dirt, stains, debris, loose paint flakes; clean surface and prepare surface to receive new paint; including all necessary repairs and make good disturbed areas	722	sm		
С	Prepare and apply one undercoat and two finishing coats of first quality plastic emulsion paint to existing plastered surfaces of walls; columns; beams; internal	722	sm		
	Internal Wall Tiles to Washroom areas				
	Approved ceramic tiles to B.S. 1281; local; white glazed wall tiles to regular or approved other pattern; bedding and jointing in cement sand (1:4) mortar, grouting with white cement				
D	6mm thick; butt joints straight both ways; to cement sand base (m/s) to walls internal	98	sm		
Е	Plastic edging (provisional)	78	lm		
	Beds or Backings				
	Render; cement and sand (1:3)				
F	14mm thick one coat backings; wood floated to receive ceramic tiles (m/s) to concrete base; to walls internal	98	sm		
	Total for Internal Finishes Carried to Summa	ry Page	<u> </u>		

ITEM	DESCRIPTION	QTY	UNIT	RATE	K.SHS
	Floor Finishes				
	Beds and Backings				
А	Sede dita Sackings				
	30 mm thick cement and sand backing (1:4); to receive granito floor finish (m/s) to concrete floors level; internal	524	sm		
В	30mm thick cement and sand backing (1:4); to receive carpet floor finish (m/s) to concrete floors level; internal	370	sm		
С	32mm thick one coat backings; wood floated to receive ceramic floor tiles (m/s) to concrete or blockwork base; to floors level; internal	26	sm		
	Approved tiles; premium quality; non slip 'Matt' Granito floor tiles to regular or other approved pattern; bedding and jointing in cement sand (1:4) mortar; grouting with matching cement to:				
D	10mm thick to Floors level; internal	524	sm		
Е	Skirtings; 100mm wide with rounded junction with wall finish and coved junction with floor finish	192	lm		
	Carpet Floor Finish to Executive Wing Office Suites				
F	Approved as "Wiltod" coloured 12mm Thick wool jute backed executive carpet fixed to steel trowelled screed backing (m.s) incluiding blanket underlay (m.s), carpet complete with brass nap lock trims at door openings and properly tacked in under skirting; including approved adhesive and accessories; internal	370	sm		
G	Suppy and fix; using adhesives; blanket underlay to screed backing; including all other accessories; and prepare to receive new carpet floor finish	370	sm		
Н	Wrot Hardwood Skirtings; 150 x 25mm with rounded junction with wall finish and coved junction with floor finish	116	lm		
	Approved; premium quality; non-slip; Ceramic floor tiles to regular or other approved pattern; bedding and jointing in cement sand (1:4) mortar; grouting with matching cement				
J	8mm Thick to Floors level; internal	26	sm		
К	Skirtings; 100mm wide with rounded junction with wall finish and coved junction with floor finish	34	lm		
	Total Floor Finishes Carried to Summary	Page			

ITEM	DESCRIPTION	QTY	UNIT	RATE	K.SHS
	<u>Ceiling Finishes</u>				
	Gypsum Ceiling Finish to Boardroom Area				
	Suspended moulded decorative gypsum plasterboard ceiling: taped and filled joints: on and including metal grid system: including all cutting and trimming to light fittings:				
Α	Horizontal ceiling lining; internal	370	sm		
В	100 x 100 mm decorative polystyrene cornice	116	lm		
	Accoustic Suspended Ceiling tiles as Armstrong or equal and approved; on and including proprietary pressed metal brandering system; measured over light fittings; including all cutting and trimming to light fittings; columns curved surfaces; finish to horizontal ceilings; edge trims and shadow gaps as necessary				
С	12mm thick ceiling board consisting of 600mm x 600mm panels	550	sm		
D	Extra standard panels with recess chrome light fitting (m/s)	230	no		
	Total for Ceiling Finishes Carried to Summa	ry Page	•		

ITEM	DESCRIPTION	QTY	UNIT	RATE	K.SHS
	<u>Doors</u>				
	Frameless Glass Door at Main Entrance				
А	1800 x 2400mm high frameless double leaf door comprising of 2No. openable leaves and hang in approved means; each leaf complete with double action floor and overhead springs, hinges, door handles and other necessary iron-mongery and glazed with 8mm Thick clear sheet glass; sand-blasted with approved film	2	no		
В	Ditto but to size 1500 x 2400mm hgih frameless double leaf door comprising of 2No. openable leaves and hang in approved means; each leaf complete with double action floor and overhead springs, hinges, door handles and other necessary iron-mongery and glazed with 8mm Thick clear sheet glass; sand-blasted with approved film	1	no		
	Frameless Glass Door to Office Suites				
С	900 x 2400mm high frameless single leaf door comprising of 1No. openable leaf and hang in approved means; each leaf complete with double action floor and overhead springs, hinges, door handles and other necessary iron-mongery and glazed with 8mm Thick clear sheet glass; sand-blasted with approved film	23	no		
	Internal Doors				
	50mm thick mahogany panelled door faced both sides with mahogany veneer and hardwood lipped all round in: Overall double-door size 1500 x 2400 mm high				
D	complete with all necessary accessories; decorative beading all round the panel	3	no		
Е	Ditto but to single door 900 x 2400 mm high complete with all necessary accessories; decorative beading all round the panel	11	no		
	Wrot mahogany as described in:				
F	200 x 50mm frame with three labours : moulded screwed and pelleted	83	lm		
G	200 x 50mm Transome with four labours : moulded	15	lm		
Н	75 x 25mm moulded architrave.	83	lm		
J	20 x 25 mm quadrant beading	83	lm		
K	20 x 25 mm glazing beading	46	lm		
	Carried to Collection				

ITEM	DESCRIPTION	QTY	UNIT	RATE	K.SHS
	Doors (Cont'd)				
	Ironmongery				
	Supply and fix the following ironmongery from 'ASSA ABLOY' or other equal & approved manufacturer				
	including all necessary matching screws.				
Α	Euro cylinder lockset with solid steel handle on rose: ref. QDS-051/85 SS	14	no		
В	Ball bearing stainless steel hinges: ref. HN-BB-403030 SS	23	prs		
С	Oval satin nickle floor/ wall mounted door stop: ref. DS-C1 SN	14	no		
D	Retro 4 with square steel cover heavy duty door closer: ref. JRETRO4	14	no		
Е	Stainless steel kicking plate sized to order: ref. KP-800- 200 AS	14	no		
	Painting and Decoration				
	Prepare and apply one coat of aluminium primer as before fixing: to back of wood				
F	Surfaces over 200 but not exceeding 300mm	83	lm		
G	Surfaces over 100 but not exceeding 200mm	83	lm		
Н	Ditto: not exceeding 100mm	83	lm		
	Prepare and apply three coats of premium quality clear varnish as to:				
J	Timber surfaces; externally	70	sm		
K	Timber surfaces; internally	70	sm		
	Carried to Collection				
	COLLECTION				
	From page MW / 6				
	From page MW / 7 (Above)				
	Total for Doors Carried to Summary Pa	ge	<u> </u>		

ITEM	DESCRIPTION	QTY	UNIT	RATE	K.SHS
	To Existing Aluminium Windows				
	Heavy Duty Executive Window Blinds				
A	Supply and fix high quality executive window blinds; horizontal slate blinds each size 125mm wide x 210mm Thick; including netting and all fixing accessories; to general glazed window surfaces; as per samples approved by the Project Architect	286	sm		
	Roller Shutters fixed at Executive Boardroom suite and Meeting Room				
В	Supply and fix roll down opaque shutters to be fixed to the existing windows; to be capable of cutting out natural lighting during recording sessions; complete to approval including roll down and up mechanism	36	sm		
	Total for Executive Window Blinds Carried to Su	mmary	Page		

ITEM	DESCRIPTION	QTY	UNIT	RATE	K.SHS
	Front Reception Areas				
	2No. Front Reception Counters				
	Supply and fix 20 mm thick granite counter top with bull				
	nosed edges; on and including 25 mm thick				
	blockboard fixed on 25x25 mm RHS supports; as detailed: allow for cutting holes for all grommets and				
	supply of pvc grommets to approval				
Α	1045 x 3500 mm long counter top	2	no		
В	125 x 3500 mm long fascia	2	no		
С	50 x 3500 mm long fascia	2	no		
	Gypsum Cladding				
D	Gypsum cladding; around Reception counter; fixed				
	onto blockboard surfaces; including necessary timber backing and fixing accessories; as Project Architect's				
	specifications	22	sm		
	<u>Glazing</u>				
Е	6mm thick toughened glass fixed to blockboard surfaces; panes exceeding 0.5 square meters but not				
	exceeding 1.0 square meters	16	sm		
F	duant				
	drawer overall size $300 \times 150 \times 500$ mm deep: complete with proprietary metal rollers, union lock and drawer				
	handle; 20x50 mm softwood drawer stopper: prepare	2			
	and apply three coats of gloss paint	2	no		
G	12mm Thick MDF modesty panel; fixed with aluminium bearer to sides of desktop; spray paint three coats of				
	automotive paint; to Architects approval	4	no		
	<u>Signage</u>				
Н	Allow for the supply and fixing of signage to Reception				
	Counter; approximately 1 square meter; including all the necessary fixing accessories; as per Client's				
	specifications; as directed by the Project Architect	2	no		
	Timber Slats at Frontage of Executive Waiting Lounge				
J	Mahogany Sculpt form free standing screen; well				
	seasoned batten; size 50 x 250mm spaced at 150mm c/c mounted on straight wrot 50 x 6mm black powder				
	coated base and toptrack; complete with 26mm long				
	x 14mm wide tenon featuring 10mm shadow gap; complete with threaded rod and spacers; coated with				
	2coats of clear polyurethane varnish	28	lm		
	Total for Front Reception Areas Carried to Sum	mary F	age		

ITEM	DESCRIPTION	QTY	UNIT	RATE	K.SHS
	CRECHE AREA				
	Aluminium Sliding Windows to Balcony				
	Powder coated aluminium sections (50 x 75 x 3 mm)				
	framed windows and accessories by approved				
	specialist subcontractor: to Architect's approval: glazing beads bedded in mastic: including 6mm thick				
	toughened and tinted one way glass: to concrete or				
	blockwork surfaces with plugs and screws: with permanent aluminium louvre vents at top edge and				
	jointed all round in mastic				
Α	Window overall size 3200 x 1000 mm high; sliding;				
	including iron-mongery and fixing accessories	2	no		
	<u>Worktop</u>				
	Insitu Vibrated Reinforced Concrete: (mix 1:1 ½:4)				
	grade 20 (20 mm aggregate) in:				
В	150 mm thick worktop including all necessary reinforcements	5	sm		
	Sawn formwork to:				
С	Soffits of worktop	5	sm		
D	Ditto but to edges of suspended worktop slabs girth; 75				
	150mm	6	lm		
	<u>Walling</u>				
E	100 mm thick concrete block walling; bedded in				
	cement sand mortar mix; including plaster and 3 coats of plastic emulsion paint on plastered surfaces (1:3).	10	sm		
	Screed; cement and sand 1:4; wood floated	10	3111		
F	13mm thick backing to receive granite tiles in worktop				
	and sides	5	sm		
	20 mm thick granite counter top with bull nosed edges; as detailed; coloured to approval; forming an				
	approved pattern with and including screed backing;				
	allow for cutting holes for all grommets and supply of pvc grommets to approval				
G	To screeded surfaces	5	sm		
	Joinery fittings & fixtures				
Н	Supply and fix open shelves; in 25mm thick laminated				
	MDF boards; overall size 1500mm long x 450mm wide x				
	500mm high overall in 2 divisions with top, partitions, bottom and 2 shelves; wall mounted in spacings of 500				
	c/c; as per Project Architect's details	2	NO		
	Total for Creche Area Carried to Summary	/ Page			

ITEM	DESCRIPTION	QTY	UNIT	RATE	K.SHS			
	SUMMARY PAGE FOR MEASURED WORKS							
1	Partitioning Works							
2	Internal Finishes							
3	Floor Finishes							
4	Ceiling Finishes							
5	Doors							
6	Executive Window Blinds							
7	Front Reception Area							
8	Creche Area							
	TOTAL FOR 4TH FLOOR WORKS CARRIED TO GRAND SUMMARY							

ELECTRICAL INSTALLATION WORKS

BILL NO. 1 - ELECTRICAL INSTALLATIONS WORKS SCHEDULE NO. 1 - 3rd Floor

Item	Description	Qty	Unit	Rate (Ksh)	Amount (Ksh)
	Supply, install, test and commission the following ;-				
	All cables should be as East African Cables, Metsec or approved equivalent . All conduits should be as HG Metro Plastics or approved equivalent.)- ALL ELECTRICAL MATERIALS AND FITTINGS SHOULD BE				
	ALL PRICES MUST BE VAT INCLUSIVE:				
	LICUTING POINTS				
1.01	LIGHTING POINTS Rearrangment and shifting of exisiting electrical fittings and accessories as appropriate in the newly defined/partitioned office spaces / partitions	1	LOT		
1.02	Carefully remove, store and arrange for handing over to client of any unutilised exisiting electrical fittings and accessories.	1	LOT		
1.03	Lighting points wired in 1.5 mm ² SC CU cables drawn in concealed 20mm diameter HG P.V.C conduits for:-				
	a) one way switching	50	No.		
	b) two way switching	15	No.		
	d) Unswitched	16	No		
	SWITCHES				
1.04	10Amps, ARCHITRAVE switch plate complete with pattress box and all accessories, (allow for choice of finished colour by Engineer, Architect, Client) as SCHNEIDER, LEGRAND, MK or approved equivalent as				
	a) one gang one way	18	No.		
	b)two gang one way	1	No.		
	c) two gang 2 way	2	No.		
	f) one gang 2 way	10	No.		
1.05	Occupancy Sensor as PHILIPS or approved equivalent and as described in Technical Specifications.	10	No.		
	SUB TOTAL C/F TO NEXT PAGE				

SCHEDULE NO. 1 CONT'D - 3rd Floor

Item	Description	Qty	Unit	Rate	Amount (Ksh)
				(Ksh)	
	Supply, install, test and commission the				
	following ;-				
	SUBTOTAL B/F FROM PREVIOUS PAGE				
	<u>LIGHTING FITTINGS</u>				
1.06	Lighting fittings complete with bulbs, tubes or				
	lamps as PHILIPS or approved equivalent and				
	as specified in technical/particular specification,				
	as follows:-				
	a) TYPE A- Florescent	1	No.		
	b) PANEL	30	No.		
	c) TYPE C downlighter	15	No.		
	d) DITTO But with 3 hours Emergency Kit	10	No.		
	e) TYPE E thorn club	15	No.		
	f) TYPE G exit	6	No.		
	g) TYPE K pendant	4	No		
	SOCKET OUTLETS AND OTHER POWER				
	<u>POINTS</u>				
1.07	13 Amps socket outlet points wired ring				
	comprising of 3x2.5 mm sq. single core PVCI	20	NI-		
	copper cables drawn in concealed 25mm HG	20	No.		
	PVC conduits and steel Trunking.				
1.08	13 Amps Clean Power socket outlet points				
	wired ring comprising of 3x2.5 mm sq. single	22	N		
	core PVCI copper cables drawn in concealed	22	No.		
	25mm HG PVC conduits and steel Trunking.				
1.09	13 Amps. Moulded plate switched socket outlet				
	with neon indicator as SCHNEIDER, LEGRAND,				
	MK or approved equivalent				
	a) twin, Standard outlets and finishes	20	No.		
	b) twin with universal ports and USB outlets	0	No.		
	c) clean power sockets clearly labelled	22	No.		
	SUB TOTAL C/F TO NEXT PAGE				

SCHEDULE NO. 1 CONT'D - 3rd Floor

Item Description Qty Unit Rate (Ksh) Amount (Ksh) Supply, install, test and commission the following; SUBTOTAL B/F FROM PREVIOUS PAGE 1.10 Airtight FLOORBOX/PEDESTAL complete with wiring/cabling and fittings for 4No twin sockets, 4No data & telephone dual plate and 1 No HDMI 1, No VGA connectors complete with all accessories. 1.11 Hand drier/shower/undersink heater/Air conditioner/Signage point comprising wiring in 3x4.0mm² PVC-SC-CU cables in concealed PVC conduits 1.12 20A DP switch with LED indicator as SCHNEIDER, LEGRAND, MK or approved equivalent for items above 1.13 Cooker Unit power points comprising wiring in 3x6mm2 PVC/SC/CU cables drawn in 32mm diameter HG/PVC conduit complete with all necessary accessories 1.14 45A Cooker control unit complete with 13A socket outlet and pilot lamps as SCHNEIDER, LEGRAND, MK or approved equivalent. 1.15 Cooker Connecter for above item 1 No. DISTRIBUTION BOARDS 1.16 6 ways TP&N, flush mounted Distribution Board complete with 125A integral isolator as SCHNEIDER, LEGRAND, MK or approved equivalent complete with all accessories but excluding MCBs		SCHEDULL NO. 1 CONT D		1 1001			
following; SUBTOTAL B/F FROM PREVIOUS PAGE 1.10 Airtight FLOORBOX/PEDESTAL complete with wiring/cabling and fittings for 4No twin sockets, 4No data & telephone dual plate and 1 No HDMI 1, No VGA connectors complete with all accessories. 1.11 Hand drier/shower/undersink heater/Air conditioner/Signage point comprising wiring in 3x4.0mm² PVC-SC-CU cables in concealed PVC conduits 1.12 20A DP switch with LED indicator as SCHNEIDER, LEGRAND, MK or approved equivalent for items above 1.13 Cooker Unit power points comprising wiring in 3x6mm² PVC/SC/CU cables drawn in 32mm diameter HG/PVC conduit complete with all necessary accessories 1.14 45A Cooker control unit complete with 13A socket outlet and pilot lamps as SCHNEIDER, LEGRAND, MK or approved equivalent. 1.15 Cooker Connecter for above item 1 No. DISTRIBUTION BOARDS 6 ways TP&N, flush mounted Distribution Board complete with all accessories but	Item	Description	Qty	Unit	Rate (Ksh)	Amount (Ksh)	
1.10 Airtight FLOORBOX/PEDESTAL complete with wiring/cabling and fittings for 4No twin sockets, 4No data & telephone dual plate and 1 No HDMI 1, No VGA connectors complete with all accessories. 1.11 Hand drier/shower/undersink heater/Air conditioner/Signage point comprising wiring in 3x4.0mm² PVC-SC-CU cables in concealed PVC conduits 1.12 20A DP switch with LED indicator as SCHNEIDER, LEGRAND, MK or approved equivalent for items above 1.13 Cooker Unit power points comprising wiring in 3x6mm2 PVC/SC/CU cables drawn in 32mm diameter HG/PVC conduit complete with all necessary accessories 1.14 45A Cooker control unit complete with 13A socket outlet and pilot lamps as SCHNEIDER, LEGRAND, MK or approved equivalent. 1.15 Cooker Connecter for above item 1 No. DISTRIBUTION BOARDS 1.16 6 ways TP&N, flush mounted Distribution Board complete with 125A integral isolator as SCHNEIDER, LEGRAND, MK or approved equivalent. Too.							
wiring/cabling and fittings for 4No twin sockets, 4No data & telephone dual plate and 1 No HDMI 1, No VGA connectors complete with all accessories. 1.11 Hand drier/shower/undersink heater/Air conditioner/Signage point comprising wiring in 3x4.0mm² PVC-SC-CU cables in concealed PVC conduits 1.12 20A DP switch with LED indicator as SCHNEIDER, LEGRAND, MK or approved equivalent for items above 1.13 Cooker Unit power points comprising wiring in 3x6mm² PVC/SC/CU cables drawn in 32mm diameter HG/PVC conduit complete with all necessary accessories 1.14 45A Cooker control unit complete with 13A socket outlet and pilot lamps as SCHNEIDER, LEGRAND, MK or approved equivalent. 1.15 Cooker Connecter for above item 1 No. DISTRIBUTION BOARDS 1 No. DISTRIBUTION BOARDS 1 No. DISTRIBUTION BOARDS 1 No.		SUBTOTAL B/F FROM PREVIOUS PAGE					
conditioner/Signage point comprising wiring in 3x4.0mm² PVC-SC-CU cables in concealed PVC conduits 1.12 20A DP switch with LED indicator as SCHNEIDER, LEGRAND, MK or approved equivalent for items above 1.13 Cooker Unit power points comprising wiring in 3x6mm2 PVC/SC/CU cables drawn in 32mm diameter HG/PVC conduit complete with all necessary accessories 1.14 45A Cooker control unit complete with 13A socket outlet and pilot lamps as SCHNEIDER, LEGRAND, MK or approved equivalent. 1.15 Cooker Connecter for above item 1 No. DISTRIBUTION BOARDS 1.16 6 ways TP&N, flush mounted Distribution Board complete with 125A integral isolator as SCHNEIDER, LEGRAND, MK or approved equivalent complete with all accessories but	1.10	wiring/cabling and fittings for 4No twin sockets, 4No data & telephone dual plate and 1 No HDMI 1, No VGA connectors complete	2	No.			
SCHNEIDER, LEGRAND, MK or approved equivalent for items above 1.13 Cooker Unit power points comprising wiring in 3x6mm2 PVC/SC/CU cables drawn in 32mm diameter HG/PVC conduit complete with all necessary accessories 1.14 45A Cooker control unit complete with 13A socket outlet and pilot lamps as SCHNEIDER, LEGRAND, MK or approved equivalent. 1.15 Cooker Connecter for above item 1 No. DISTRIBUTION BOARDS 1.16 6 ways TP&N, flush mounted Distribution Board complete with 125A integral isolator as SCHNEIDER, LEGRAND, MK or approved equivalent complete with all accessories but	1.11	conditioner/Signage point comprising wiring in 3x4.0mm ² PVC-SC-CU cables in concealed PVC	2	No.			
3x6mm2 PVC/SC/CU cables drawn in 32mm diameter HG/PVC conduit complete with all necessary accessories 1.14 45A Cooker control unit complete with 13A socket outlet and pilot lamps as SCHNEIDER, LEGRAND, MK or approved equivalent. 1.15 Cooker Connecter for above item 1 No. DISTRIBUTION BOARDS 1.16 6 ways TP&N, flush mounted Distribution Board complete with 125A integral isolator as SCHNEIDER, LEGRAND, MK or approved equivalent complete with all accessories but	1.12	SCHNEIDER, LEGRAND, MK or approved	2	No.			
socket outlet and pilot lamps as SCHNEIDER, LEGRAND, MK or approved equivalent. 1.15 Cooker Connecter for above item 1 No. DISTRIBUTION BOARDS 1.16 6 ways TP&N, flush mounted Distribution Board complete with 125A integral isolator as SCHNEIDER, LEGRAND, MK or approved equivalent complete with all accessories but	1.13	3x6mm2 PVC/SC/CU cables drawn in 32mm diameter HG/PVC conduit complete with all necessary	1	No.			
DISTRIBUTION BOARDS 1.16 6 ways TP&N, flush mounted Distribution Board complete with 125A integral isolator as SCHNEIDER, LEGRAND, MK or approved equivalent complete with all accessories but	1.14	socket outlet and pilot lamps as SCHNEIDER, LEGRAND, MK or approved	1	No.			
1.16 6 ways TP&N, flush mounted Distribution Board complete with 125A integral isolator as SCHNEIDER, LEGRAND, MK or approved equivalent complete with all accessories but	1.15	Cooker Connecter for above item	1	No.			
1.16 6 ways TP&N, flush mounted Distribution Board complete with 125A integral isolator as SCHNEIDER, LEGRAND, MK or approved equivalent complete with all accessories but							
Board complete with 125A integral isolator as SCHNEIDER, LEGRAND, MK or approved equivalent complete with all accessories but		<u>DISTRIBUTION BOARDS</u>					
	1.16	Board complete with 125A integral isolator as SCHNEIDER, LEGRAND, MK or approved equivalent complete with all accessories but	1	No.			
1.17 12 ways SPN, SURFACE mounted Consumer Unit complete with 100A integral isolator as SCHNEIDER, LEGRAND, MK or approved equivalent complete with all accessories but excluding MCBs.	1.17	Unit complete with 100A integral isolator as SCHNEIDER, LEGRAND, MK or approved equivalent complete with all accessories but	2	No.			
SUB TOTAL C/F TO NEXT PAGE	SUB TOTAL C/F TO NEXT PAGE						

SCHEDULE NO. 1 CONT'D - 3rd Floor

Item	Description	Qty	Unit	Rate	Amount
	Supply, install, test and commission the following ;-	4-7	010	(Ksh)	(Ksh)
	SUBTOTAL B/F FROM PREVIOUS PAGE				
1.18					
	(a) 10A, SP	5	No.		
	(b) 20A, SP	30	No.		
	(c) 30A, SP	8	No.		
	(c) 45A, SP	2	No.		
	(e) Blanking plates	2	No.		
1.19	3 cores 16 mm2 unarmored cable from Distribution Board to Consumer Unit.	40	LM		
1.20	5 core 25 mm2 unarmored cable from LV Board in duct to DB	25	LM		
	PROVISIONS				
1.21		90	No.		
1.22	CCTV/Access control points comprising of 25 mm diameter conduit and draw wire	20	No.		
	TRUNKING				
1.23	200x50mm two compartment Powder coated, antirusting trunking as per details shown complete with covers, bends, face plates for both power sockets and data paltes and all fixing accessories. The trunking to angular section fixed at skirting level. Allow for colour change to client's detail.	75	LM		
	FIRE ALARM SYSTEM				
1.24	Rearrangement of exisiting fire alarm components	1	Item		
1.25	Fire alarm points wired in 3x2.5mm2 Heat resistant SC PVC copper cables drawn in concealed HG PVC conduits	29	No		
1.26	Intelligent addressible LED flushing sounder beacon complete with all necessary accessories as EATON or approved equivalent.	2	No		
1.27	Intelligent addressible Smoke detectors/Heat detector complete with all necessary accessories as EATON or approved equivalent.	25	No		
1.28	Intelligent addressible Fire break glass Manual call point unit as EATON or approved equivalent complete with all necessary accessories	2	No		
	SUB TOTAL C/F TO GRAND SUMMARY PAGE	<u> </u>			

BILL NO. 1 - ELECTRICAL INSTALLATIONS WORKS SCHEDULE NO.2 - 4th Floor

Item	Description	Qty	Unit	Rate (Ksh)	Amount (Ksh)
	Supply, install, test and commission the following ;-				
	All cables should be as East African Cables, Metsec or approved equivalent . All conduits should be as HG Metro Plastics or approved equivalent.)- ALL ELECTRICAL MATERIALS AND FITTINGS SHOULD BE				
	ALL PRICES MUST BE VAT INCLUSIVE:				
	LIGHTING POINTS				
2.01	Rearrangment and shifting of exisiting electrical fittings and accessories as appropriate in the newly defined/partitioned office spaces / partitions	1	LOT		
2.02	Carefully remove, store and arrange for handing over to client of any unutilised exisiting electrical fittings and accessories.	1	LOT		
2.03	Lighting points wired in 1.5 mm ² SC CU cables drawn in concealed 20mm diameter HG P.V.C conduits for:-				
	a) one way switching	90	No.		
	b) two way switching	60	No.		
	d) Unswitched	38	No		
	SWITCHES				
2.04	10Amps, ARCHITRAVE switch plate complete with pattress box and all accessories, (allow for choice of finished colour by Engineer, Architect, Client) as SCHNEIDER, LEGRAND, MK or approved equivalent as				
	a) one gang one way	20	No.		
	b)two gang one way	10	No.		
	c) two gang 2 way	15	No.		
	f) one gang 2 way	5	No.		
2.05	Occupancy Sensor as PHILIPS or approved equavalent and as described in Technical Specifications.	15	No.		
	SUB TOTAL C/F TO NEXT PAGE				

SCHEDULE NO. 2 CONT'D - 4th Floor

Item	Description	Qty	Unit	Rate (Ksh)	Amount (Ksh)
	Supply, install, test and commission the following ;-				
	SUBTOTAL B/F FROM PREVIOUS PAGE				
	<u>LIGHTING FITTINGS</u>				
2.06	Lighting fittings complete with bulbs, tubes or lamps as PHILIPS or approved equivalent and as specified in technical/particular specification, as follows:-				
	a) TYPE A- Florescent	1	No.		
	b) TYPE B Spotlight	18	No.		
	c) PANEL	54	No.		
	d) TYPE C downlighter	45	No.		
	e) DITTO But with 3 hours Emergency Kit	20	No.		
	f) TYPE E thorn club	28	No.		
	g) TYPE G exit	12	No.		
	h) TYPE K pendant	8	No		
	i) LED STRIP	20	LM		
	j) Mirror lights	2	No		
	k) Shaver Units	2	No		
	SOCKET OUTLETS AND OTHER POWER POINTS				
2.07	13 Amps socket outlet points wired ring comprising of 3x2.5 mm sq. single core PVCI copper cables drawn in concealed 25mm HG PVC conduits and steel Trunking.	35	No.		
2.08	13 Amps Clean Power socket outlet points wired ring comprising of 3x2.5 mm sq. single core PVCI copper cables drawn in concealed 25mm HG PVC conduits and steel Trunking.	54	No.		
2.09	13 Amps. Moulded plate switched socket outlet with neon indicator as SCHNEIDER, LEGRAND, MK or approved equivalent				
	a) twin, Standard outlets and finishes	15	No.		
	b) twin with universal ports and USB outlets	10	No.		
	c) clean power sockets clearly labelled	54	No.		
	d) Twin, USB, Decorative polished finishes as Silver,Bronze, Chrome or a combined colour to clients preference and approval	10	No.		
	SUB TOTAL C/F TO NEXT PAGE		<u> </u>		

SCHEDULE NO. 2 CONT'D - 4th Floor

SCHEDULE NO. 2 CONTD - 4th Floor						
Item	Description	Qty	Unit	Rate (Ksh)	Amount (Ksh)	
	Supply, install, test and commission the following ;-					
	SUBTOTAL B/F FROM PREVIOUS PAGE					
2.10	Airtight FLOORBOX/PEDESTAL complete with wiring/cabling and fittings for 4No twin sockets, 4No data & telephone dual plate and 1 No HDMI 1, No VGA connectors complete with all accessories.	10	No.			
2.11	Panic alarm point complete with, HDMI, VGA, LAN outlet points and plates and cabling from the various control points to airtight floor box ,mounting kits and all other accessories	2	No.			
2.12	Hand drier/shower/undersink heater/Air conditioner/Signage point comprising wiring in 3x4.0mm ² PVC-SC-CU cables in concealed PVC conduits	10	No.			
2.13	20A DP switch with LED indicator as SCHNEIDER, LEGRAND, MK or approved equivalent for items above	10	No.			
2.14	Cooker Unit power points comprising wiring in 3x6mm2 PVC/SC/CU cables drawn in 32mm diameter HG/PVC conduit complete with all necessary accessories	1	No.			
2.15	45A Cooker control unit complete with 13A socket outlet and pilot lamps as SCHNEIDER, LEGRAND, MK or approved equivalent.	1	No.			
2.16	Cooker Connecter for above item	1	No.			
	<u>DISTRIBUTION BOARDS</u>					
2.17	6 ways TP&N, flush mounted Distribution Board complete with 125A integral isolator as SCHNEIDER, LEGRAND, MK or approved equivalent complete with all accessories but excluding MCBs	2	No.			
2.18	12 ways SPN, SURFACE mounted Consumer Unit complete with 100A integral isolator as SCHNEIDER, LEGRAND, MK or approved equivalent complete with all accessories but excluding MCBs.	2	No.			
	SUB TOTAL C/F TO NEXT PAGE					

SCHEDULE NO. 2 CONT'D - 4th Floor

Item	SCHEDULE NO. 2 CONTID - 4th I	Qty	Unit	Rate	Amount
	Supply, install, test and commission the following ;-			(Ksh)	(Ksh)
	SUBTOTAL B/F FROM PREVIOUS PAGE				
2.19	MCB's for item above				
	(a) 10A, SP	5	No.		
	(b) 20A, SP	30	No.		
	(c) 30A, SP	8	No.		
	(c) 45A, SP	2	No.		
	(e) Blanking plates	2	No.		
2.20	3 cores 16 mm2 unarmored cable from Distribution Board to Consumer Unit.	40	LM		
2.21	5 core 25 mm2 unarmored cable from LV Board in duct to DB	25	LM		
	PROVISIONS				
2.22	Data/Telephone/TV/WIFI point comprising of concealed 20 mm dia. HG PVC conduits plus draw wire.	90	No.		
2.23	CCTV/Access control points comprising of 25 mm diameter conduit and draw wire	20	No.		
	TRUNKING				
2.24	200x50mm two compartment Powder coated, antirusting trunking as per details shown complete with covers, bends, face plates for both power sockets and data paltes and all fixing accessories. The trunking to angular section fixed at skirting level. Allow for colour change to client's detail.	150	LM		
	FIRE ALARM SYSTEM				
2.25	Rearrangment of exisiting fire alarm components	1	Item		
2.26	Fire alarm points wired in 3x2.5mm2 Heat resistant SC PVC copper cables drawn in concealed HG PVC conduits	47	No		
2.27	Intelligent addressable LED flushing sounder beacon complete with all necessary accessories as EATON or approved equivalent.	3	No		
2.28	Intelligent addressable Smoke detectors/Heat detector complete with all necessary accessories as EATON or approved equivalent.	40	No		
2.29	Intelligent addressable Fire break glass Manual call point unit as EATON or approved equivalent complete with all necessary accessories	3	No		
2.30	2 loop, Intelligent addressable Fire alarm control panel complete with Battery and charger as EATON or approved equivalent	1	No		
	SUB TOTAL C/F TO GRAND SUMMARY PAGE	1			

Bill No. 2: Provisional Sums

Item	Description	Qty	Unit	Rate (KShs)	Amount (KShs)
3.01	Provisional sum for relevant TESTING AND COMMISSIONING TOOLS	1	Item	50,000	50,000
3.01a	Allow for profit and attendance on item 3.01 above%	1	Item		
3.02	Provisional sum for Engineer's SUPERVISION EXPENSES & STATIONERY	1	Item	200,000	200,000
3.02a	Allow for profit and attendance on item 3.02 above%	1	Item		
3.03	Provisional sum for Supervision and CPD Training for Electrical Engineers	0	Item		
3.03a	Allow for profit and attendance on item 3.03 above %	1	Item		
	SUB-TOTAL FOR PROVISIONAL SUMS (CARRI	ED FOI	RWARD TO	

GRAND SUMMARY

SUMMARY ITEMS	PAGE	AMOUNT
BILL NO. 1: Work Items - Electrical Installation Works		
i. SCHEDULE NO. 1 - 3rd Floor		
ii. SCHEDULE NO. 2 - 4th Floor		
BILL NO. 2: Provisional Sums		
Subtotal for Bills no. 1-2		
TOTAL ELECTRICAL INSTALLATIONS CARRIED FORWARD TO GRAND SUMMARY PAGE		

MECHANICAL INSTALLATION WORKS

PROPOSED OFFICE PARTITIONING AND REFURBISHMENT WORKS AT 3RD AND 4TH FLOOR AT KWFT CENTRE FOR NATIONAL MINING CORPORATION - SUPPLY, DELIVERY, INSTALLATION, TESTING AND COMMISSIONING OF SANITARY FITTINGS, PLUMBING & DRAINAGE WORKS

MECHANICAL INSTALLATIONS WORKS

Item	Description	Qty	Unit	Rate (Kshs)	Cost (Kshs)
	SANITARY APPLIANCES				
	Supply, deliver, install, test and commission the following sanitary appliances complete with all the accessories including all connections to the services, waste, jointing to water supply overflows, supports and all plugging and screwing to walls and floors. (i) All sanitary fittings shall be in approved colour. (ii) The Model and Ref No. indicated is only a guide to the type and duality of fittings (iii) Equivalent and Approved models may be acceptable				
A	Water closet suite Close-coupled WC suite with 'P'-trap in approved colour complete with horizontal outlet to BS 3402 with 7.5 litre valveless low level ceramic cistern and fittings including siphon, 15mm diameter side inlet ball valve, 20mm diameter side overflow, plastic flush bend, dual flush system, inletconnection, chrome-plated flush button and heavy plastic seat and cover with metal top fixed (chrome plated) hinges. All to be as Duravit D-Code (Horizontal outlet) CAT No. 2111090000 water closet	2	No		
	or equal and approved.				
В	Instant shower heater Instant electric shower head heater with embedded rod type sheathed element. Electrically insulated with electronic temperature control complete with wide rose and overflow to withstand a working pressure of upto 400kpa. It shall have a heating capacity of about 5.5kw and complete with extension shower arm and 4mm2 electric supply cable to neon lit DP switch, all to be as "Lorenzetti" or equal and approved	2	No		
С	Wash hand basin (WHB) - Countertop Countertop wash hand basin size 545 x 425mm with one tap hole, 32mm diameter chrome plated chain waste, chain stay hole, and heavy duty chrome plated bottle trap (32mm 'P' trap) with 75mm seal. To be of Duravit D-Code CAT No. 0337540000 countertops washhand basin or equal and approved	3	No		
	Delay Push Tap as Vado or approved equvalent				
С	Kitchen Sink Double bowl, double drainer stainless steel kitchen sink of size 1800 x 600mm as manufactured by ASL. The bowl size to be 430 x 420 x 200mm deep complete with chrome plated 40mm waste fittings, plugs, chain stays, overflow, 1No. 15mm diameter chrome plated sink mixer with over-arm swivel spout as Cobra model 166/04 with carina handles, chrome plated bottle trap with 75mm deep seal and chain waste fitting.	2	No.		
D	Robe Hook Robe hook in Satin Aluminium to be mounted by concealed screws to wall wedges. To be as Twyfords Spectrum 2000 accessories or equal and approved.	2	No.		
	Toilet Roll Holder				
Е	Chrome plated toilet roll holder, the roll holder hook to be 165mm in length as Grohe Atro accessories Cat. No. 40 313 or equal and approved.	2	No.		
	Total Carried Forward to Next	Page			
					l

Mechanical Works-Sanitary Fittings

Description	Qty	Unit	Rate (Kshs)	Cost (Kshs)
Total Carried Forward from Previous Page				244,700.00
Toilet Brush and Holder Wall mounted toilet brush holder and brush of approved colour as Twyfords or approved equivalent. Mirror	2	No.		
6mm thick polished plate glass silver backed mirror with bevelled edges, size 610 x 610mm, Plugged and screwed to wall with 4No. chrome plated dome capped screws.	2	No.		
Flexible Tubing 15mm dia. x 300mm long flexible connectors complete with chrome plated angle valve as Pex	6	No		
Hand Driers Automatic stainless steel hand drier, operating on an infra red automatic sensing system with heating element safety cut out complete with a 30 seconds safety timer, pkastic rawl plugs and fixing screws. The hand drier to have a heating capacity of 2.1kW and performance flow rate of 135cfm (3.82m3/min) and to be of size 270x64x143mm deep. It shall have a noise level below72.5dBA at 1.5m. It shall be as Mediclinic or approved equal	2	No		
Soap Dispenser Wall mounted soap dispenser with a capacity of about one litre having a press action soap release mechanism complete with fixing screws. Allow for initial soap supply. To be as Mediclinic or equal and approved SHOWER ^{pro} TURE	2	No		
Total For Sanitary Fittings Carried Forward to	Sumn	nary pag	ge	
	Foilet Brush and Holder Wall mounted toilet brush holder and brush of approved colour as Twyfords or approved equivalent. Mirror 6mm thick polished plate glass silver backed mirror with bevelled edges, size 610 x 610mm, Plugged and screwed to wall with 4No. chrome plated dome capped screws. Flexible Tubing 15mm dia. x 300mm long flexible connectors complete with chrome plated angle valve as Pex Hand Driers Automatic stainless steel hand drier, operating on an infra red automatic sensing system with heating element safety cut out complete with a 30 seconds safety timer, pkastic rawl plugs and fixing screws. The hand drier to have a heating capacity of 2.1kW and performance flow rate of 135cfm (3.82m3/min) and to be of size 270x64x143mm deep. It shall have a noise level below72.5dBA at 1.5m. It shall be as Mediclinic or approved equal Soap Dispenser Wall mounted soap dispenser with a capacity of about one litre having a press action soap release mechanism complete with fixing screws. Allow for initial soap supply. To be as Mediclinic or equal and approved SHOWERProTURE	Toilet Brush and Holder Wall mounted toilet brush holder and brush of approved colour as Twyfords or approved equivalent. Mirror Simm thick polished plate glass silver backed mirror with bevelled edges, size 610 x 610mm, Plugged and screwed to wall with 4No. chrome plated dome capped screws. Flexible Tubing 15mm dia. x 300mm long flexible connectors complete with chrome plated angle valve as Pex Hand Driers Automatic stainless steel hand drier, operating on an infra red automatic sensing system with heating element safety cut out complete with a 30 seconds safety timer, pkastic rawl plugs and fixing screws. The hand drier to have a heating capacity of 2.1kW and performance flow rate of 135cfm (3.82m3/min) and to be of size 270x64x143mm deep. It shall have a noise level below72.5dBA at 1.5m. It shall be as Mediclinic or approved equal Soap Dispenser Wall mounted soap dispenser with a capacity of about one litre having a press action soap release mechanism complete with fixing screws. Allow for initial soap supply.To be as Mediclinic or equal and approved SHOWERProTURE	Toilet Brush and Holder Wall mounted toilet brush holder and brush of approved colour as Twyfords or approved equivalent. Mirror Somm thick polished plate glass silver backed mirror with bevelled edges, size 610 x 610mm, Plugged and screwed to wall with 4No. Chrome plated dome capped screws. Flexible Tubing 15mm dia. x 300mm long flexible connectors complete with chrome plated angle valve as Pex Hand Driers Automatic stainless steel hand drier, operating on an infra red automatic sensing system with heating element safety cut out complete with a 30 seconds safety timer, pkastic rawl plugs and fixing screws. The hand drier to have a heating capacity of 2.1kW and performance flow rate of 135cfm (3.82m3/min) and to be of size 270x64x143mm deep. It shall have a noise level below72.5dBA at 1.5m. It shall be as Mediclinic or approved equal Soap Dispenser Wall mounted soap dispenser with a capacity of about one litre having a press action soap release mechanism complete with fixing screws. Allow for initial soap supply. To be as Mediclinic or equal and approved SHOWERP**TURE	Toilet Brush and Holder Wall mounted toilet brush holder and brush of approved colour as Twyfords or approved equivalent. Mirror Gmm thick polished plate glass silver backed mirror with bevelled edges, size 610 x 610mm, Plugged and screwed to wall with 4No. chrome plated dome capped screws. Flexible Tubing 15mm dia. x 300mm long flexible connectors complete with chrome plated angle valve as Pex Hand Driers Automatic stainless steel hand drier, operating on an infra red automatic sensing system with heating element safety cut out complete with a 30 seconds safety timer, pkastic rawl plugs and fixing screws. The hand drier to have a heating capacity of 2.1kW and performance flow rate of 135cfm (3.82m3/min) and to be of size 270x64x143mm deep. It shall have a noise level below72.5dBA at 1.5m. It shall be as Mediclinic or approved equal Soap Dispenser Wall mounted soap dispenser with a capacity of about one litre having a press action soap release mechanism complete with fixing screws. Allow for initial soap supply.To be as Mediclinic or equal and approved

PLUMBING AND DRAINAGE PIPEWORK

Item	Description	Qty	Unit	Rate (Kshs)	Amount (Kshs)
	INTERNAL PLUMBING				
	INTERNAL FLOMBING				
	PPR Pipes				
	Supply, deliver and install Polypropylene Random (PP-R) 20 pipework				
	to DIN 8077 with joints, couplings, reducers, tees, adaptors, pipe				
	fixing clips etc all to DIN 16962 and DIN 16928. Pipe jointing shall be by polyfusion or use of electric coupling. Where pipework is not				
	chased proper anchoring using approved fixtures shall be done. No				
	pipework shall be left exposed to the sun. Rates must allow for all				
	Metal/plastic threaded adaptors where required for the connection of				
	sanitary fixtures, valves, sockets, sliding and fixed joints, support				
	raceways, isolating sheaths, elastic materials, expansion arms and bends, crossovers, couplings, clippings, connectors, joints etc. as				
	required in the running lengths of pipework and also where necessary,				
	for pipe fixing clips, holder bats plugged and screwed for the proper				
	and satisfactory functioning of the system.				
	PPR PN 20 PIPEWORK				
Α	25mm diameter pipework	32	Lm		
В	32mm diameter pipework	25	Lm		
C	40mm diameter pipework	22	Lm		
D	50mm diameter pipework	9	Lm		
	Bends				
Е	25mm diameter bend	18	No.		
F	32mm diameter bend	21	No.		
G	40mm diameter bend	20	No.		
	Tees				
Н	25mm equal tee	21	No.		
J	32mm equal tee	30	No.		
K	40mm equal tee	22	No.		
L	50mm equal tee	8	No.		
M	63mm equal tee 75mm equal tee	1	No.		
N	75mm equal tee	1	No.		
	Reducers				
P	25 x 20mm diameter reducer	25	No.		
Q	32 x 20mm diameter reducer	26	No.		
R	32 x 25mm diameter reducer	19	No.		
S	40 x 25mm diameter reducer	20	No.		
T	40 x 32mm diameter reducer 50 x 32mm diameter reducer	20	No. No.		
V	50 x 40mm diameter reducer	16 16			
W	30 x 40mm diameter reducer	10	No.		
					_
	Total Carried Forward To Next Pa	ge			

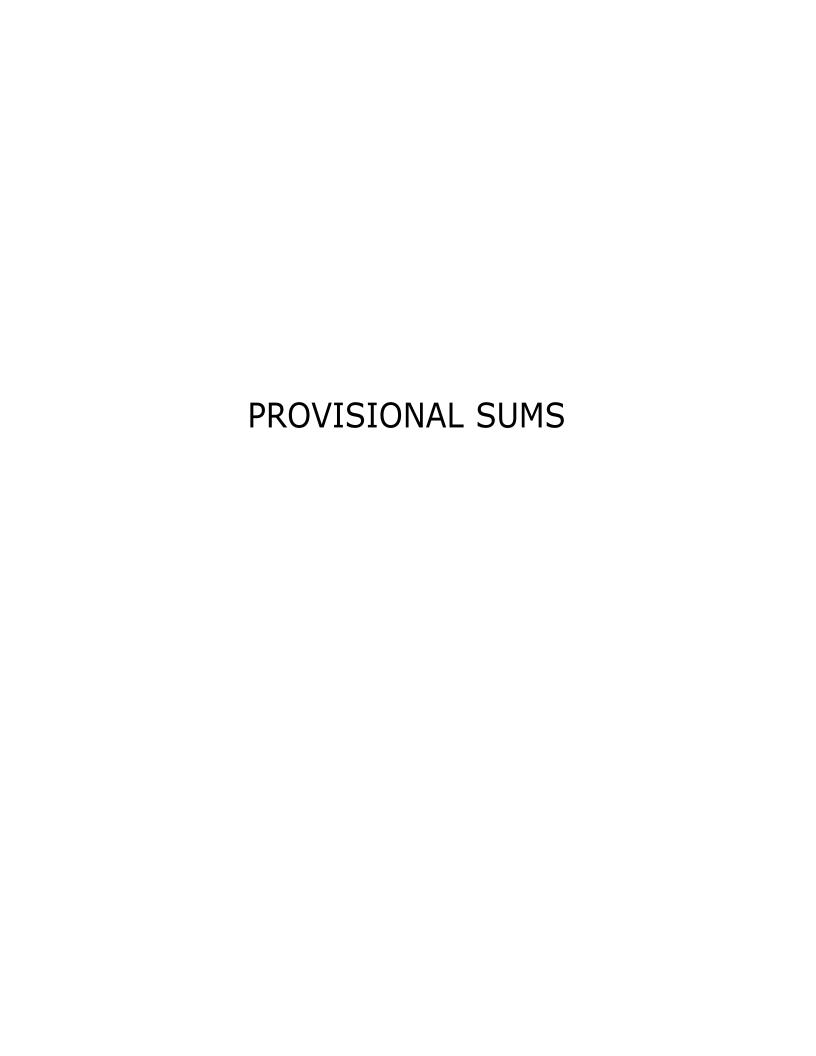
PLUMBING AND DRAINAGE PIPEWORK

Item	Description	Qty	Unit	Rate (Kshs)	Amount (Kshs)
	Total Carried Forward from Previous Page				168,290.00
	Male/Female Adapters (Brass threaded)				
Α	20mm brass threaded adapter	10	No.		
В	25mm brass threaded adapter	15	No.		
C	32mm brass threaded adapter	18	No.		
D	40mm brass threaded adapter	12	No.		
	Male/Female Bend (Brass threaded)				
E	25mm brass threaded bend	16	No.		
	Threaded Brass Coupling				
F	25mm threaded brass coupling	20	No.		
G	32mm threaded brass coupling	21	No.		
Н	40mm threaded brass coupling	16	No.		
J	50mm threaded brass coupling	18	No.		
	L				
	Valves		l		
K	25mm gate valve	16	No.		
L	32mm gate valve	25	No.		
M	40mm gate valve	15	No.		
N	50mm gate valve	5	No.		
	Unions				
P	25mm diameter pipe union	21	No.		
Q	32mm diameter pipe union	10	No.		
R	40mm diameter pipe union	11	No.		
S	50mm diameter pipe union	8	No.		
	Pipe Sleeves				
Т	100mm diameter heavy duty PVC pipe sleeves for crossing over	28	Lm		
	columns and beams	20	Dill		
	Tracking and Commissioning				
	Testing and Commissioning				
V	Allow for testing and commissioning of the plumbing and drainage installations to the satisfaction of the Engineer.	1	Item		
	installations to the satisfaction of the Engineer.				
	Supervision Expenses				
w	Allow sum of Kshs 100,000 for Engineer's supervision expenses to be	1	Sum		
- **	expended as directed	1	Julii		
.,	Duningt Station and				
Y	Project Stationery 1 TB portable harddisk (SSD)	4	No		
(i)	Letter head quality paper, Blue, 500 Sheets as Classic or Conqueror or		No.		
(ii)	approved equivalent.	5	No.		
(iii)	Color Hp Laser Jet Pro MFP M477fnw printer	2	No.		
(iv)	Toner Cartridge as Hp Laser Jet 410A	8	No.		
(v)	Letter head quality paper, size A4, 80g/cm3, Green, 500 sheets	5	No.		
(vi)	Letter head quality paper, size A4, 80g/cm3, White, 500 sheets	20	No.		
(vii)	Letter head quality paper, size A3, 80g/cm3, White, 500 sheets	20	No.		
	Total for Plumbing and Drainage carried forward	to Su	mmary l	Page	
<u> </u>					

Item	Description	Qty	Unit	Rate (Kshs)	Amount (Kshs)
	FOUL WATER INTERNAL DRAINAGE				
	FOUL WATER INTERNAL DRAINAGE Supply ,deliver and install the				
	following UPVC, MUPVC, soil and waste systems respectively to B.S 5255 with fittings fixed to Manufactures Printed instructions and				
	manufactured by reputable manufacturers. Tenderers must allow in				
	their pipework prices for all the couplings, clippings, connectors,				
	joints etc. as required in the running lengths of pipework and also				
	where necessary, for pipe fixing clips, holder bats plugged and				
	screwed for the proper and satisfactory functioning of the system				
	MuPVC and uPVC Waste and Soil pipework				
Α	100mm diameter heavy gauge grey mUPVC pipe	19	Lm		
В	50mm diameter waste pipe	18	Lm		
C	40mm diameter waste pipe	18	Lm		
D	32mm diameter waste pipe	18	Lm		
	Bends				
E	100mm diameter sweep bend	13	No.		
F	50mm diameter sweep bend	15	No.		
G	40mm diameter sweep bend	8	No.		
Н	32mm diameter sweep bend	5	No.		
	Tees				
J	100mm diameter sweep tee	16	No.		
K	50mm diameter sweep tee	17	No.		
L	40mm diameter sweep tee	18 15	No. No.		
M	32mm diameter sweep tee	15	NO.		
	Access Caps	0	NI -		
N	100mm diameter access cap 50mm diameter access cap	8	No. No.		
P	40mm diameter access cap	10	No.		
Q R	32mm diameter access cap	10	No.		
-14	Boss Connectors		- 70.		
S	100 x 50mm diameter boss connector	5	No.		
T	100 x 40mm diameter boss connector	2	No.		
	Single Branches				
W	100mm diameter Single branch	2	No.		
	WC Connectors				
Y	100mm diameter WC connector	2	No.		
_	Traps		.,		
Z	100 x 50mm diameter floor trap and grating	2	No.		
	Total for Foul Water Drainage carried forward t	o Sum	mary Pa	ige	

PROPOSED OFFICE PARTITIONING AND REFURBISHMENT WORKS AT 3RD AND 4TH FLOOR AT KWFT CENTRE FOR NATIONAL MINING CORPORATION - SUPPLY, DELIVERY, INSTALLATION, TESTING AND COMMISSIONING OF SANITARY FITTINGS, PLUMBING & DRAINAGE WORKS

Item	Description	Amount				
A	TOTAL FOR SANITARY FITTINGS					
В	TOTAL FOR PLUMBING & DRAINAGE WORKS					
С	TOTAL FOR FOUL WATER DRAINAGE WORKS					
	Total Amount for Mechanical Works Carried to Grand Summary Page					



ITEM	DESCRIPTION	QTY	UNIT	RATE	AMOUNT
A	PROVISIONAL SUMS The following provisional sums are to be measured on completion and priced in accordance with the rates contained in these bills of quantities or prorata thereto or deducted in whole if not required Allow a Provisional Sum of Kenya Shillings One Million, Five Hundred Thousand (Kshs 1,500,000.00) Only for Contingencies	QTY	ITEM		AMOUNT
	TOTAL FOR PROVISIONAL SUMS CARRIED TO GRAND S	UMM	ARY		

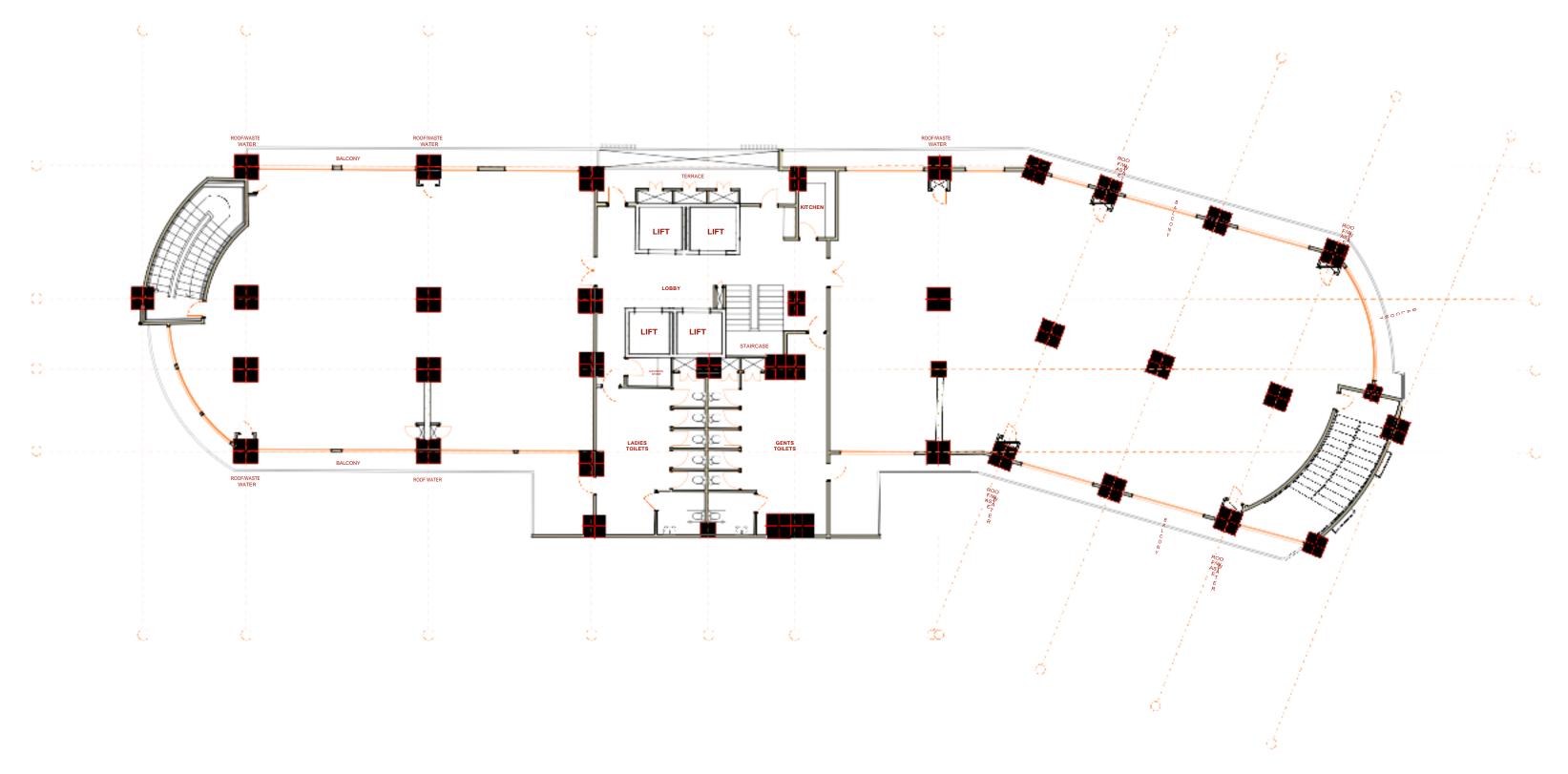


PROPOSED OFFICE PARTITIONING AND REFURBISHMENT WORKS TO CREATE OFFICE SPACE ON 3RD AND 4TH FLOORS AT KWFT CENTRE – NAIROBI

GRAND SUMMARY FOR TENDERER USE ONLY FOR OFFICIAL USE ONLY ITEM **DESCRIPTION** Page No. K.SHS. K.SHS. PARTICULAR PRELIMINARIES PP/8 Α В **GENERAL PRELIMINARIES GP/14** С MEASURED WORKS: (i) 3RD FLOOR WORKS MW/10 (ii) 4TH FLOOR WORKS MW/11 ELECTRICAL INSTALLATION WORKS D E/10 MECHANICAL INSTALLATION WORKS Ε M-6 F PROVISIONAL SUMS PS/1 SUB-TOTAL ADD VAT 16% **GRAND TOTAL CARRIED TO FORM OF TENDER** (IN KSHS) AMOUNT IN WORDS: KENYA SHILLINGS TENDERER'S NAME ADDRESS DATE TENDERER'S SIGNATURE WITNESS'S NAME...... ADDRESS DATE

SIGNATURE.....

WITNESS



EXISTING TYPICAL THIRD AND FOURTH FLOORS

Ground Floor 1:175

NOTES

General All dimesions are in mm unless otherwise specified, drawings are not to be scaled. Only figured dimensions to be used. The contractor must check and verify all the dimensions before commencement of the work.

Mechanical

All plumbing & drainage work to comply with P.H specifications.
All surface ducts to be accessible from all floors.
S.V.P denotes soil vent pipe and to be provided at the head of the drainage.Drains passing beneath buildings and driveways to be encased in 150mm concrete surround.
All underground foul & waste drain pipes shall be of PVC. to comply with RS5255

comply with BS5255.

all inspection chambers covers and framing shall be cast iron to comply with BS.497 Table 2 Grade A.

comply with BS.497 Table 2 Grade A.

The storm water drain pipes to comply with BS.556.

Minimum slope in the drain pipes to be 1%.

No chases for pipes will be allowed in the slabs.

Sleeves will be allowed with written approval from the SE.

No cutting of concrete without express approval of the architect or SE.All testing of pipes to must be coordinated with electrical & any conflicts must be clarified before works begin.

P. V. denotes permanent vents

P.V denotes permanent vents.

Revisions	

<u>Project</u>

PROPOSED PARTITIONING AND INTERIOR DESIGN OF OFFICES FOR THE MINING CORPORATION AT THE KWFT BUILDING.

Drawing Title

FLOOR LAYOUTS

Client Ministry/Department

MINING CORPORATION

Client Signature.....

Scale	1	
Scale	2	
	3	

JOB NO			
Drawn by:	Name	Signed	Date
Proj.Architect:	A.C.M		Sept. 2023
Checked by:			Sept. 2023
Regional Architect:			Sept. 2023

Regional Architect:

M.K Kimani

REGIONAL WORKS OFFICER

Drawing No.

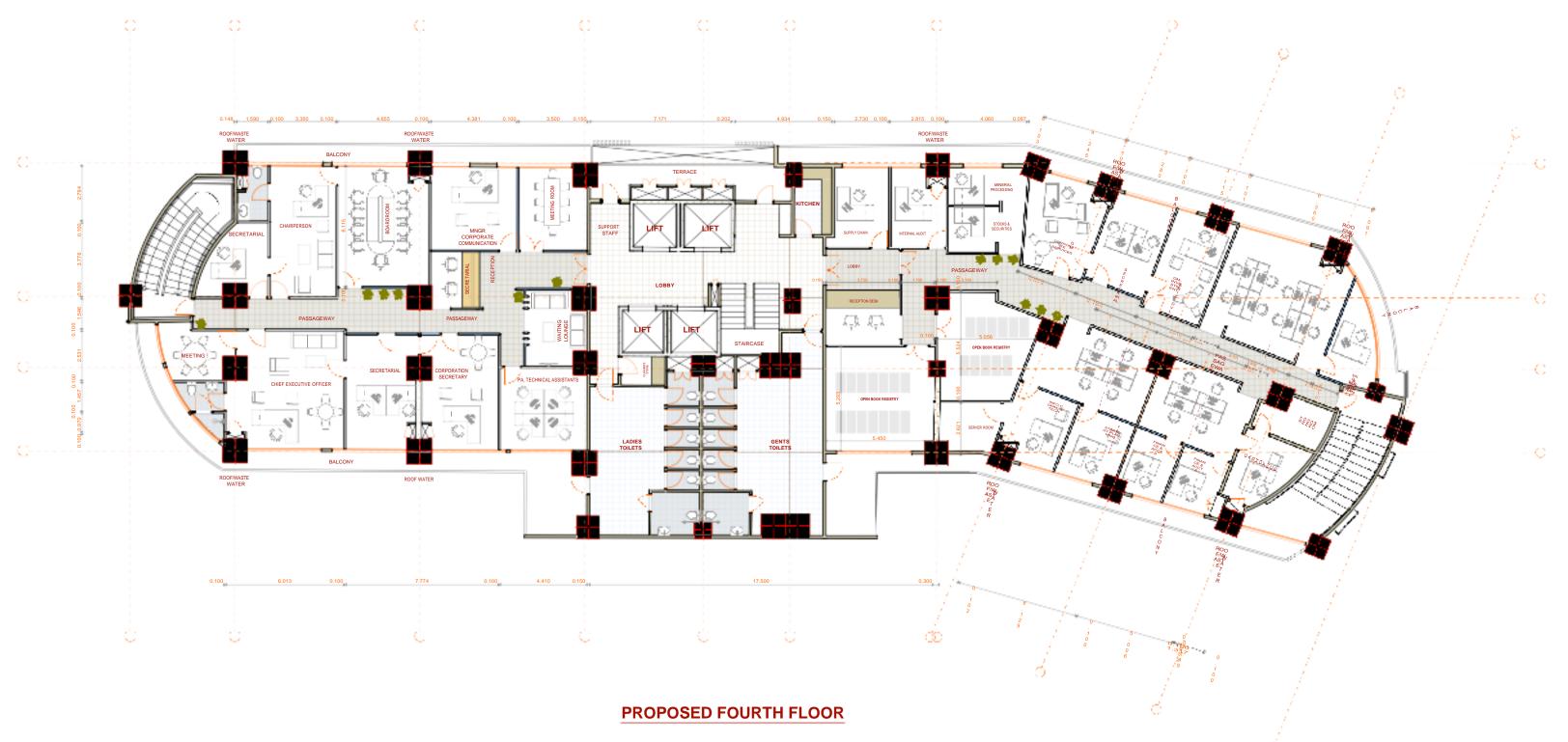
MoLPwH&UD

Project Job No.

REGIONAL WORKS OFFICE ARCHITECTURAL DEPT.



FOR THE GOVERNMENT OF THE REPUBLIC OF KENYA.



Ground Floor (1)

NOTES

General

All dimesions are in mm unless otherwise specified, drawings are not to be scaled. Only figured dimensions to be used.
The contractor must check and verify all the dimensions before commencement of the work.

Mechanical
All plumbing & drainage work to comply with P.H specifications.
All surface ducts to be accessible from all floors.
S.V.P denotes soil vent pipe and to be provided at the head of the drainage. Drains passing beneath buildings and driveways to be encased in 150mm concrete surround.
All underground foul & waste drain pipes shall be of PVC. to comply with BS5255.
all inspection chambers covers and framing shall be cast iron to

comply with BS5255.
all inspection chambers covers and framing shall be cast iron to comply with BS.497 Table 2 Grade A.
The storm water drain pipes to comply with BS.556.
Minimum slope in the drain pipes to be 1%.
No chases for pipes will be allowed in the slabs.
Sleeves will be allowed with written approval from the SE.
No cutting of concrete without express approval of the architect or SE.All testing of pipes to must be coordinated with electrical & any conflicts must be clarified before works begin.
P.V denotes permanent vents.

Revisions	

Project

PROPOSED PARTITIONING AND INTERIOR DESIGN OF OFFICES FOR THE MINING CORPORATION AT THE KWFT BUILDING.

Drawing Title

FLOOR LAYOUTS

Client Ministry/Department

MINING CORPORATION

Client Signature.....

Scale	1	
Ocalc	2	
	3	

Project Job No.		Drawing	No.
JOB NO			
Drawn by:	Name	Signed	Date
Proj.Architect:	A.C.M		Sept. 2023
Checked by:			Sept. 2023
 Regional Architect:			Sept. 2023

Approved:

M.K Kimani

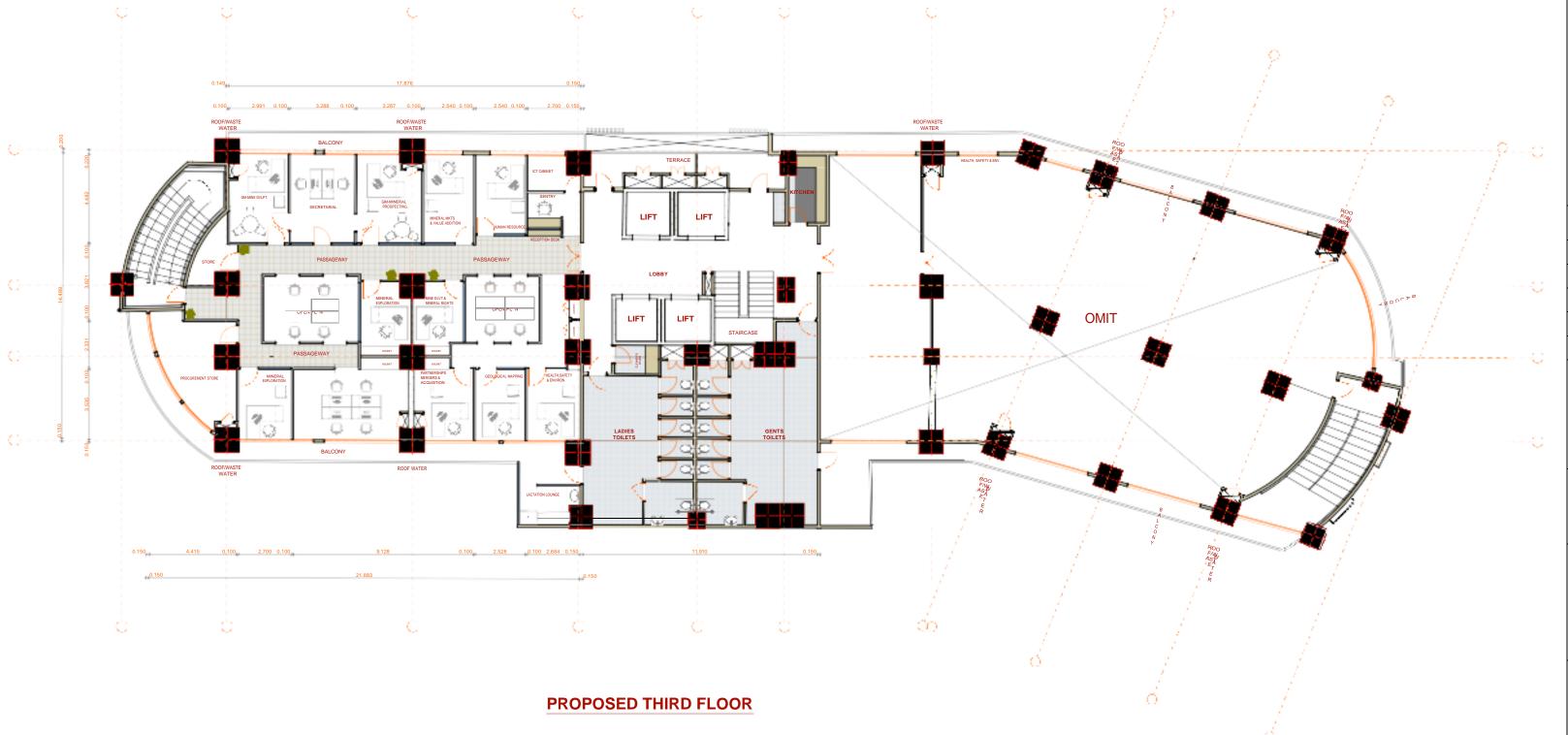
REGIONAL WORKS OFFICER

MoLPwH&UD

REGIONAL WORKS OFFICE ARCHITECTURAL DEPT.



FOR THE GOVERNMENT OF THE REPUBLIC OF KENYA.



Ground Floor (1)

NOTES

General
All dimesions are in mm unless otherwise specified, drawings are not to be scaled.
Only figured dimensions to be used.
The contractor must check and verify all the dimensions before commencement. all the dimensions before commencement of the work.

Mechanical

All plumbing & drainage work to comply with P.H specifications.
All surface ducts to be accessible from all floors.
S.V.P denotes soil vent pipe and to be provided at the head of the drainage.Drains passing beneath buildings and driveways to be encased in 150mm concrete surround.
All underground foul & waste drain pipes shall be of PVC. to comply with BS5255.

comply with BS5255.

all inspection chambers covers and framing shall be cast iron to comply with BS.497 Table 2 Grade A.

The storm water drain pipes to comply with BS.556.

Minimum slope in the drain pipes to be 1%.

No chases for pipes will be allowed in the slabs.

Sleeves will be allowed with written approval from the SE.

No cutting of concrete without express approval of the architect or SE.All testing of pipes to must be coordinated with electrical & any conflicts must be clarified before works begin.

P.V denotes permanent vents.

Revisions	

<u>Project</u>

PROPOSED PARTITIONING AND INTERIOR DESIGN OF OFFICES FOR THE MINING CORPORATION AT THE KWFT BUILDING.

Drawing Title

FLOOR LAYOUTS

Client Ministry/Department

MINING CORPORATION

Client Signature.....

Scale	1	
Ocale	2	
	3	

JOB NO			
Drawn by:	Name	Signed	Date
Proj.Architect:	A.C.M		Sept. 2023
Checked by:			Sept. 2023
Regional Architect:			Sept. 2023

1:175 Approved:

Project Job No.

M.K Kimani

REGIONAL WORKS OFFICER

Drawing No.

MoLPwH&UD

REGIONAL WORKS OFFICE ARCHITECTURAL DEPT.



FOR THE GOVERNMENT OF THE REPUBLIC OF KENYA.

PART III - THE CONDITIONS OF CONTRACT AND CONTRACT

SECTION VIII - GENERAL CONDITIONS OF CONTRACT (GCC)

General Conditions of Contract

1. GENERAL PROVISIONS

1.1 Definitions

In this Contract, except where context otherwise requires, the following terms shall be interpreted as indicated below. Words indicating persons or parties include corporations and other legal entities, except where the context requires otherwise.

- "Accepted Contract Amount" means the amount accepted in the Letter of Acceptance for the execution and completion of the Works and the remedying of any defects.
- "Base Date" means a date 30 day prior to the submission of tenders.
- "Bill of Quantities" means the priced and completed Bill of Quantities forming part of the tender.
- "Completion Date" means the date of completion of the Works as certified by the Engineer.
- "Contract Price" means the price defined in the contract and thereafter as adjusted in accordance with the provisions of the Contract.
- "Contract" means the agreement entered into between the Procuring Entity and the Contractor as recorded in the Agreement Form and signed by the parties including all attachments and appendices thereto and all documents incorporated by reference therein to execute, complete, and maintain the Works.
- "Contractor's Documents" means the calculations, computer programs and other software, progress reports, drawings, manuals, models and other documents of a technical nature (if any) supplied by the Contractor under the Contract.
- "Contractor's Equipment" means all apparatus, machinery, vehicles and other things required for the execution and completion of the Works and the remedying of any defects. However, Contractor's Equipment excludes Temporary Works, Procuring Entity's Equipment (if any), Plant, Materials and any other things intended to form or forming part of the Permanent Works.
- "Contractor's Personnel" means the Contractor's Representative and all personnel whom the Contractor utilizes on Site, who may include the staff, labor and other employees of the Contractor and of each Subcontractor; and any other personnel assisting the Contractor in the execution of the Works.
- "Contractor's Representative" means the person named by the Contractor in the Contractor appointed from time to time by the Contractor who acts on behalf of the Contractor.
- "Contractor" means the person(s) named as contractor in the Form of Tender accepted by the Procuring Entity.
- "Cost" means expenditure reasonably incurred (or to be incurred) by the Contractor, whether on or off the Site, including overhead and similar charges, but does not include profit.
- "Day" means a calendar day and "year" means 365 days.
- "Day works" means Work inputs subject to payment on a time basis for labour and the associated materials and plant.
- "Defect" means any part of the Works not completed in accordance with the Contract.

- "Defects Liability Certificate" means the certificate issued by Architect upon correction of defects by the Contractor.
- "Defects Liability Period" means the period named in the Special Conditions of Contract and calculated from the Completion Date, within which the contractor is liable for any defects that may develop in the handed over works.
- **"Defects Notification Period"** means the period for notifying defects in the Works or a Section (as the case may be) under Sub-Clause 11.1 [Completion of Outstanding Work and Remedying Defects], which extends over the days stated in the Special Conditions of Contract.
- "**Drawings**" means the drawings of the Works, as included in the Contract, and any additional and modified drawings issued by (or on behalf of) the Procuring Entity in accordance with the Contract.
- **"Final Payment Certificate"** means the payment certificate issued under Sub-Clause 14.13 [Issue of Final Payment Certificate].
- "Final Statement" means the statement defined in Sub-Clause 14.11 [Application for Final Payment Certificate].
- "Force Majeure" is defined in Clause 19 [Force Majeure].
- "Foreign Currency" means a currency of another country (not Kenya) in which part (or all) of the Contract Price is payable, but not the Local Currency.
- "Goods" means Contractor's Equipment, Materials, Plant and Temporary Works, or any of them as appropriate.
- "Interim Payment Certificate" means a payment certificate issued under Clause 14 [Contract Price and Payment], other than the Final Payment Certificate.
- "Laws" means all national legislation, statutes, ordinances, and regulations and by-laws of any legally constituted public authority.
- "Letter of Acceptance" means the letter of formal acceptance of a tender, signed by Procuring Entity, including any annexed memoranda comprising agreements between and signed by both Parties.
- "Local Currency" means the currency of Kenya.
- "Materials" means things of all kinds (other than Plant) intended to form or forming part of the Permanent Works, including the supply-only materials (if any) to be supplied by the Contractor under the Contract.
- "Notice of Dissatisfaction" means the notice given by either Party to the other under Sub-Clause 20.3 indicating its dissatisfaction and intention to commence arbitration.
- "Special Conditions of Contract" means the pages completed by the Procuring Entity entitled Special Conditions of Contract which constitute Part A of the Special Conditions.
- "Party" means the Procuring Entity or the Contractor, as the context requires.
- "Payment Certificate" means a payment certificate issued under Clause 14 [Contract Price and Payment].
- "Performance Certificate" means the certificate issued under Sub-Clause 11.9 [Performance Certificate].
- "Performance Security" means the security (or securities, if any) under Sub-Clause 4.2 [Performance Security].
- "Permanent Works" means the permanent works to be executed by the Contractor under the Contract.
- "Plant" means the apparatus, machinery and other equipment intended to form or forming part of the Permanent Works, including vehicles purchased for the Procuring Entity and relating to the construction or operation of the Works.
- "Procuring Entity's Equipment" means the apparatus, machinery and vehicles (if any) made available by the

Procuring Entity for the use of the Contract or in the execution of the Works, as stated in the Specification; but does not include Plant which has not been taken over by the Procuring Entity.

- **"Procuring Entity's Personnel"** means the Engineer, the Engineer, the assistants and all other staff, labor and other employees of the Architect and of the Procuring Entity; and any other personnel notified to the Contractor, by the Procuring Entity or the Engineer, as Procuring Entity's Personnel.
- "Procuring Entity" means the Entity named in the Special Conditions of Contract.
- **"Engineer"** is the person named in the Appendix to Conditions of Contract (or any other competent person appointed by the Procuring Entity and notified to the Contractor, to act in replacement of the Engineer) who is responsible for supervising the execution of the Works and administering the Contract and shall be an "Architect" or a "Quantity Surveyor" registered under the Architects and Quantity Surveyors Act Cap 525 or an "Engineer" registered under Engineers Registration Act Cap 530.
- **"Engineer"** means the person appointed by the Procuring Entity to act as the Architect for the purposes of the Contract and named in the Special Conditions of Contract, or other person appointed from time to time by the Procuring Entity and notified to the Contractor
- "Provisional Sum" means a sum (if any) which is specified in the Contract as a provisional sum, for the execution of any part of the Works or for the supply of Plant, Materials or services under Sub-Clause 13.5 [Provisional Sums].
- "Retention Money" means the accumulated retention moneys which the Procuring Entity retains under Sub-Clause 14.3 [Application for Interim Payment Certificates] and pays under Sub-Clause 14.9 [Payment of Retention Money].
- "Schedules" means the document(s) entitled schedules, completed by the Contractor and submitted with the Form of Tender, as included in the Contract.
- "Section" means a part of the Works specified in the Special Conditions of Contract as a Section (if any)
- "Site Investigation Reports" are those reports that may be included in the tendering documents which a ref actual and interpretative about the surface and sub-surface condition sat the Site.
- "Site" means the places where the Permanent Works are to be executed, including storage and working areas, and to which Plant and Materials are to be delivered, and any other places as may be specified in the Contract as forming part of the Site.
- "Specification" means the document entitled specification, as included in the Contract, and any additions and modifications to the specification in accordance with the Contract. Such document specifies the Works.
- "Start Date" or "Commencement Date" is the latest date when the Contractor shall commence execution of the Works. It does not necessarily coincide with the Site possession date(s).
- **"Statement"** means a statement submitted by the Contractor as part of an application, under Clause 14 [Contract Price and Payment], for a payment certificate.
- **"Subcontractor"** means any person named in the Contract as a subcontractor, or any person appointed as a subcontractor, for a part of the Works.
- "Taking-Over Certificate" means a certificate issued under Clause 10 [Procuring Entity's Taking Over].
- "Temporary Works" means all temporary works of every kind (other than Contractor's Equipment) required on Site for the execution and completion of the Permanent Works and the remedying of any defects.
- "Temporary works" means works designed, constructed, installed, and removed by the Contractor which are needed for construction or installation of the Works.
- "Tender" means the Form of Tender and all other documents which the Contractor submitted with the Form of Tender, as included in the Contract.
- "Tests after Completion" means the tests (if any) which are specified in the Contract and which are carried out in

accordance with the Specification after the Works or a Section (as the case may be) are taken over by the Procuring Entity.

"Tests on Completion" means the tests which are specified in the Contractor agreed by both Parties or instructed as a Variation, and which are carried out under Clause 9 [Tests on Completion] before the Works or a Section (as the case may be) are taken over by the Procuring Entity.

"Time for Completion" means the time for completing the Works or a Section (as the case may be) as stated in the Special Conditions of Contract (with any extension calculated from the Commencement Date.

"Unforeseeable" means not reasonably foreseeable by an experienced contractor by the Base Date.

"Variation" means any change to the Works, which is instructed or approved as a variation under Clause 13 [Variations and Adjustments].

"Works" means the items the Procuring Entity requires the Contractor to undertake as defined in the Appendix to Conditions of Contract. "Works" may also mean the Permanent Works and the Temporary Works, or either of them as appropriate.

1.2 Interpretation

In the Contract, except where the context requires otherwise:

- a) Words indicating one gender include all genders;
- b) words indicating the singular also include the plural and words indicating the plural also include the singular;
- c) provisions including the word "agree", "agreed" or "agreement" require the agreement to be recorded in writing;
- d) "written" or "in writing" means hand-written, type-written, printed or electronically made, and resulting in a permanent record; and

The marginal words and other headings shall not be taken into consideration in the interpretation of these Conditions.

1.3 Communications

- Wherever these Conditions provide for the giving or issuing of approvals, certificates, consents, determinations, notices, requests and discharges, these communications shall be:
 - a) In writing and delivered by hand (against receipt), sent by mail or courier, or transmitted using any of the agreed systems of electronic transmission as stated in the Special Conditions of Contract; and
 - b) delivered, sent or transmitted to the address for the recipient's communications as stated in the Special Conditions of Contract. However:
 - i) if the recipient gives notice of another address, communications shall thereafter be delivered accordingly; and
 - ii) if the recipient has not stated otherwise when requesting an approval or consent, it may be sent to the address from which the request was issued.
- Approvals, certificates, consents and determinations shall not be unreasonably withheld or delayed. When a certificate is issued to a Party, the certifier shall send a copy to the other Party. When a notice is issued to a Party, by the other Party or the Engineer, a copy shall be sent to the Architect or the other Party, as the case may be.

1.4 Law and Language

- 1.4.1 The Contract shall be governed by the laws of **Kenya**.
- 1.42 The ruling language of the Contract shall be English.

1.5 Priority of Documents

The documents forming the Contract are to be taken as mutually explanatory of one another. For the purposes of interpretation, the priority of the documents shall be in accordance with the following sequence:

- a) The Contract Agreement,
- b) The Letter of Acceptance,
- c) The Special Conditions Part A,
- d) the Special Conditions Part B
- e) the General Conditions of Contract
- f) the Form of Tender,
- g) the Specifications and Bills of Quantities
- h) the Drawings, and
- i) the Schedules and any other documents forming part of the Contract.

If an ambiguity or discrepancy is found in the documents, the Architect shall issue any necessary clarification or instruction.

1.6 Contract Agreement

The Parties shall enter into a Contract Agreement within 14 days after the Contractor receives the Contract Agreement, unless the Special Conditions establish otherwise. The Contract Agreement shall be based upon the form annexed to the Special Conditions. The costs of stamp duties and similar charges (if any) imposed by law in connection with entry into the Contract Agreement shall be borne by the Procuring Entity.

1.7 Assignment

The Contractor shall not assign the whole or any part of the Contract or any benefit or interest in or under the Contract. However, the contractor:

- a) May as sign the whole or any part with the prior consent of the Procuring Entity, and
- b) may, as security in favor of a bank or financial institution, assign its right to moneys due, or to become due, under the Contract.

1.8 Care and Supply of Documents

- 18.1 The Specifications and Drawings shall be in the custody and care of the Procuring Entity. Unless otherwise stated in the Contract, two copies of the Contract and of each subsequent Drawings and Bills of Quantities shall be supplied to the Contractor, who may make or request further copies at the cost of the Contractor.
- 182 Each of the Contractor's Documents shall be in the custody and care of the Contractor, unless and until taken over by the Procuring Entity. Unless otherwise stated in the Contract, the Contractor shall supply to the Architect two copies of each of the Contractor's Documents.
- The Contractor shall keep, on the Site, a copy of the Contract, publications named in the Specification, the Contractor's Documents (if any), the Drawings and Variations and other communications given under the Contract. The Procuring Entity's Personnel shall have the right of access to all these documents at all reasonable times.
- 18.4 If a Party becomes aware of an error or defect in a document which was prepared for use in executing the Works, the Party shall promptly give notice to the other Party of such error or defect.

1.9 Timely provision of Drawings or Instructions

- 19.1 The Contractor shall give notice to the Architect whenever the Works are likely to be delayed or disrupted if any necessary drawing or instruction is not issued to the Contractor within a particular time, which shall be reasonable. The notice shall include details of the necessary drawing or instruction, details of why and by when it should be issued, and the nature and amount of the delay or disruption likely to be suffered if it is late.
- If the Contractor suffers delay and/or incurs Cost as a result of a failure of the Architect to issue the notified drawing or instruction within a time which is reasonable and is specified in the notice with supporting details, the Contractor shall give a further notice to the Architect and shall be entitled subject to Sub-Clause 20.1 [Contractor's Claims] to:
 - a) an extension of time for any such delay, if completion is or will be delayed, under Sub-Clause 8.4

- b) payment of any other associated costs accrued, which shall be included in the Contract Price.
- After receiving this further notice, the Architect shall proceed in accordance with Sub-Clause 3.5 [Determinations] to agree or determine these matters.
- 19.4 However, if and to the extent that the Architect failure was caused by any error or delay by the Contractor, including an error in, or delay in the submission of, any of the Contractor's Documents, the Contractor shall not be entitled to such extension of time, or costs accrued.

1.10 Procuring Entity's Use of Contractor's Documents

- 1.10.1 As agreed between the Parties, the Contractor shall retain the copyright and other intellectual property rights in the Contractor's Documents and other design documents made by (or on behalf of) the Contractor.
- 1.102 The Contractor shall be deemed (by signing the Contract) to give to the Procuring Entity a non-terminable transferable non-exclusive royalty-free license to copy, use and communicate the Contractor's Documents, including making and using modifications of them. This license shall:
 - a) apply throughout the actual or intended working life (whichever is longer) of the relevant parts of the Works.
 - b) entitle any person in proper possession of the relevant part of the Works to copy, use and communicate the Contractor's Documents for the purposes of completing, operating, maintaining, altering, adjusting, repairing and demolishing the Works, and
 - c) in the case of Contractor's Documents which are in the form of computer programs and other software, permit their use on any computer on the Site and other places as envisaged by the Contract, including replacements of any computers supplied by the Contractor.
- 1.103 The Contractor's Documents and other design documents made by (or on behalf of) the Contractor shall not, without the Contractor's consent, be used, copied or communicated to a third party by (or on behalf of) the Procuring Entity for purposes other than those permitted under Sub-Clause 1.10.2.

1.11 Contractor's Use of Procuring Entity's Documents

As agreed between the Parties, the Procuring Entity shall retain the copyright and other intellectual property rights in the Specification, the Drawings and other documents made by (or on behalf of) the Procuring Entity. The Contractor may, at his cost, copy, use, and obtain communication of these documents for the purposes of the Contract. They shall not, without the Procuring Entity's consent, be copied, used or communicated to a third party by the Contractor, except as necessary for the purposes of the Contract.

1.12 Confidential Details

- 1.12.1 The Contractor's and the Procuring Entity's Personnel shall ensure confidentiality at all times. The confidentiality shall survive termination or completion of the contract. They shall disclose all such confidential and other information as may be reasonably required in order to verify compliance with the Contract and allow its proper implementation.
- 1.122 The Contractor's and the Procuring Entity's Personnel shall also treat the details of the Contract as private and confidential, except to the extent necessary to carry out their respective obligations under the Contract or to comply with applicable Laws. Each of them shall not publish or disclose any particulars of the Works prepared by the other Party without the previous agreement of the other Party. However, the Contractor shall be permitted to disclose any publicly available information, or information otherwise required to establish his qualifications to compete for other projects.

1.13 Compliance with Laws

The Contractor shall, in performing the Contract, comply with applicable Laws. Unless otherwise stated in the Special Conditions of Contract:

a) The Procuring Entity shall have obtained (or shall obtain) the planning, zoning, building permit or similar permission for the Permanent Works, and any other permissions described in the Specifications as having been (or to be) obtained by the Procuring Entity; and the Procuring Entity shall indemnify and hold the Contractor harmless against and from the consequences of any failure

to do so; and

b) the Contractor shall give all notices, pay all taxes, duties and fees, and obtain all permits, licenses and approvals, as required by the Laws in relation to the execution and completion of the Works and the remedying of any defects; and the Contractor shall indemnify and hold the Procuring Entity harmless against and from the consequences of any failure to do so, unless the Contractor is impeded to accomplish these actions and shows evidence of its diligence.

1.14 Joint and Several Liability

If the Contractor constitutes (under applicable Laws) a joint venture, consortium or other unincorporated grouping of two or more persons:

- a) These persons shall be deemed to be jointly and severally liable to the Procuring Entity for the performance of the Contract;
- b) these persons shall notify the Procuring Entity of their leader who shall have authority to bind the Contractor and each of these persons; and
- c) the Contractor shall not alter its composition or legal status without the prior consent of the Procuring Entity.

1.15 Inspections and Audit by the Procuring Entity

Pursuant to paragraph 2.2(e). of Appendix B to the General Conditions, the Contractor shall permit and shall cause its subcontractors and sub-consultants to permit, the Public Procurement Regulatory Authority, Procuring Entity and/or persons appointed or designated by the Government of Kenya to inspect the Site and/or the accounts and records relating to the procurement process, selection and/or contract execution, and to have such accounts and records audited by auditors appointed by the Procuring Entity if requested by the Procuring Entity. The Contractor's and its Subcontractors' and sub-consultants' attention is drawn to Sub-Clause 15.6 (Fraud and Corruption) which provides, inter alia, that acts intended to materially impede the exercise of the Procuring Entity's inspection and audit rights constitute a prohibited practice subject to contract termination (as well as to a determination of in eligibility pursuant to the Procuring Entity's prevailing sanctions procedures).

2. THE PROCURING ENTITY

21 Right of Access to the Site

- 21.1 The Procuring Entity shall give the Contractor right of access to, and possession of, all parts of the Site within the time (or times) stated in the **Special Conditions of Contract.** The right and possession may not be exclusive to the Contractor. If, under the Contract, the Procuring Entity is required to give (to the Contractor) possession of any foundation, structure, plant or means of access, the Procuring Entity shall do so in the time and manner stated in the Specification. However, the Procuring Entity may withhold any such right or possession until the Performance Security has been received.
- If no such time is stated in the Special Conditions of Contract, the Procuring Entity shall give the Contractor right of access to, and possession of, the Site within such times as required to enable the Contractor to proceed without disruption in accordance with the programme submitted under Sub-Clause 8.3 [Programme].
- If the Contractor suffers delay and/or incurs Cost as a result of a failure by the Procuring Entity to give any such right or possession within such time, the Contractor shall give notice to the Architect and shall be entitled subject to Sub-Clause 20.1 [Contractor's Claims] to:
 - a) an extension of time for any such delay, if completion is or will be delayed, under Sub-Clause 8.4 [Extension of Time for Completion], and
 - b) payment of any such Cost-plus profit, which shall be included in the Contract Price.
- After receiving this notice, the Architect shall proceed in accordance with Sub-Clause 3.5 [Determinations] to agree or determine these matters.
- However, if and to the extent that the Procuring Entity's failure was caused by any error or delay by the Contractor, including an error in, or delay in the submission of, any of the Contractor's Documents, the Contractor shall not be entitled to such extension of time, Cost or profit.

22 Permits, Licenses or Approvals

- The Procuring Entity shall provide, at the request of the Contractor, such reasonable assistance as to allow the Contractor to obtain properly:
 - a) Copies of the Laws of Kenya which are relevant to the Contract but are not readily available, and
 - b) any permits, licenses or approvals required by the Laws of Kenya:
 - i) which the Contractor is required to obtain under Sub-Clause 1.13 [Compliance with Laws],
 - ii) for the delivery of Goods, including clearance through customs, and
 - iii) for the export of Contractor's Equipment when it is removed from the Site.

23 Procuring Entity's Personnel

The Procuring Entity shall be responsible for ensuring that the Procuring Entity's Personnel and the Procuring Entity's other contractor son the Site:

- a) co-operate with the Contractor's efforts under Sub-Clause 4.6 [Co-operation], and
- b) take actions similar to those which the Contractor is required to take under sub-paragraphs (a), (b) and (c) of Sub-Clause 4.8 [Safety Procedures] and under Sub-Clause 4.18 [Protection of the Environment].

24 Procuring Entity's Financial Arrangements

The Procuring Entity shall make and maintain all necessary financial arrangements which will enable the Procuring Entity to pay the Contract Price punctually (as estimated at that time) in accordance with Clause14 [Contract Price and Payment].

3. THE ENGINEER

3.1 Architect Duties and Authority

- 31.1 The Procuring Entity shall appoint the Architect who shall carry out the duties as signed to him in the Contract. The Architect staff shall include suitably qualified Assistants and other professionals who are competent to carry out these duties. The Architect Name and Address shall be provided in the **Special Conditions of Contract.**
- 3.12 The Architect shall have no authority to amend the Contract.
- 3.13 The Architect May exercise the authority attributable to the Architect as specified in or necessarily to be implied from the Contract. If the Architect is required to obtain the approval of the Procuring Entity before exercising a specified authority, the requirements shall be as stated in the Special Conditions of Contract. The Procuring Entity shall promptly inform the Contractor of any change to the authority attributed to the Engineer.
- 3.14 However, whenever the Architect exercises a specified authority for which the Procuring Entity's approval is required, then (for the purposes of the Contract) the contractor shall require the Architect to provide evidence of such approval before complying with the instruction.
- 3.15 Except as otherwise stated in these Conditions:
 - a) Whenever carrying out duties or exercising authority, specified in or implied by the Contract, the Architect shall be deemed to act for the Procuring Entity;
 - b) the Architect has no authority to relieve either Party of any duties, obligations or responsibilities under the Contract;
 - c) any approval, check, certificate, consent, examination, inspection, instruction, notice, proposal, request, test, or similar act by the Architect (including absence of disapproval) shall not relieve the Contractor from any responsibility he has under the Contract, including responsibility for errors, omissions, discrepancies and non-compliances; and
 - d) any act by the Architect in response to a Contractor's request shall be notified in writing to the Contractor within 14 days of receipt.

3.1.6 The following provisions shall apply:

The Architect shall obtain the specific approval of the Procuring Entity before taking action under thefollowing Sub-Clauses of these Conditions:

- a) Sub-Clause 4.12: agreeing or determining an extension of time and/or additional cost.
- b) Sub-Clause 13.1: instructing a Variation, except;
 - i) In an emergency situation as determined by the Engineer, or
 - ii) If such a Variation would increase the Accepted Contract Amount by less than the percentage specified in the **Special Conditions of Contract.**
- Sub-Clause 13.3: Approving a proposal for Variation submitted by the Contractor in accordance with Sub Clause 13.1 or 13.2.
- d) Sub-Clause 13.4: Specifying the amount payable in each of the applicable three currencies.
- 3.1.7 Notwithstanding the obligation, as set out above, to obtain approval, if, in the opinion of the Engineer, an emergency occurs affecting the safety of life or of the Works or of adjoining property, he may, without relieving the Contractor of any of his duties and responsibility under the Contract, instruct the Contractor to execute all such work or to do all such things as may, in the opinion of the Engineer, be necessary to abate or reduce the risk. The Contractor shall forth with comply, despite the absence of approval of the Procuring Entity, with any such instruction of the Engineer. The Architect shall determine an addition to the Contract Price, in respect of such instruction, in accordance with Clause 13 and shall notify the Contractor accordingly, with a copy to the Procuring Entity.

3.2 Delegation by the Engineer

- The Engineer may from time to time assign duties and delegate authority to assistants and may also revoke such assignment or delegation. These assistants may include a resident Engineer, and/or independent inspectors appointed to inspect and/or test items of Plant and/or Materials. The assignment, delegation or revocation shall be in writing and shall not take effect until copies have been received by both Parties. However, unless otherwise agreed by both Parties, the Engineer shall not delegate the authority to determine any matter in accordance with Sub-Clause 3.5 [Determinations].
- Each assistant, to whom duties have been assigned or authority has been delegated, shall only be authorized to issue instructions to the Contractor to the extent defined by the delegation. Any approval, check, certificate, consent, examination, inspection, instruction, notice, proposal, request, test, or similar act by an assistant, in accordance with the delegation, shall have the same effect as though the act had been an act of the Engineer. However:
 - Any failure to disapprove any work, Plant or Materials shall not constitute approval, and shall therefore not prejudice the right of the Architect to reject the work, Plant or Materials;
 - b) If the Contractor questions any determination or instruction of an assistant, the Contractor may refer the matter to the Engineer, who shall promptly confirm, reverse or vary the determination or instruction.

33 Instructions of the Engineer

- The Engineer may issue to the Contractor (at any time) instructions and additional or modified Drawings which may be necessary for the execution of the Works and the remedying of any defects, all in accordance with the Contract. The Contractor shall only take instructions from the Engineer, or from an assistant to whom the appropriate authority has been delegated under Clause 3.2.1.
- The Contractor shall comply with the instructions given by the Architect or delegated assistant, on any matter related to the Contract. Whenever practicable, their instructions shall be given in writing. If the Architect or a delegated assistant:
 - a) Gives an oral instruction,
 - b) receives a written confirmation of the instruction, from (or on behalf of) the Contractor, within two working days after giving the instruction, and
 - c) does not reply by issuing a written rejection and/or instruction within two working days after receiving

the confirmation,

Then the confirmation shall constitute the written instruction of the Architect or delegated assistant (as the case may be).

3.4 Replacement of the Engineer

If the Procuring Entity intends to replace the Engineer, the Procuring Entity shall, in not less than 21 days before the intended date of replacement, give notice to the Contractor of the name, address and relevant experience of the intended person to replace the Engineer.

35 Determinations

- Whenever these Conditions provide that the Architect shall proceed in accordance with this Sub-Clause3.5 to agree or determine any matter, the Architect shall consult with each Party in an endeavor to reach agreement. If agreement is not achieved, the Architect shall make a fair determination in accordance with the Contract, taking due regard of all relevant circumstances.
- 3.5.1 The Architect shall give notice to both Parties of each agree mentor determination, with supporting particulars, within 30 days from the receipt of the corresponding claim or request except when otherwise specified. Each Party shall give effect to each agreement or determination unless and until revised under Clause 20 [Claims, Disputes and Arbitration].

4. THE CONTRACTOR

4.1 Contractor's General Obligations

- 4.1.1 The Contractor shall design (to the extent specified in the Contract), execute and complete the Works in accordance with the Contract and with the Architect instructions, ands hall remedy any defects in the Works.
- 4.12 The Contractor shall provide the Plant and Contractor's Documents specified in the Contract, and all Contractor's Personnel, Goods, consumables and other things and services, whether of a temporary or permanent nature, required in and for this design, execution, completion and remedying of defects.
- 4.13 All equipment, material, and services to be incorporated in or required for the Works shall have their origin in any eligible source country.
- 4.1.4 The Contractor shall be responsible for the adequacy, stability and safety of all Site operations and of all methods of construction. Except to the extent specified in the Contract, the Contractor (i) shall be responsible for all Contractor's Documents, Temporary Works, and such design of each item of Plant and Materials as is required for the item to be in accordance with the Contract, and (ii) shall not otherwise be responsible for the design or specification of the Permanent Works.
- 4.15 The Contractor shall, whenever required by the Engineer, submit details of the arrangements and methods which the Contractor proposes to adopt for the execution of the Works. No significant alteration to these arrangements and methods shall be made without this having previously been notified to the Engineer.
- 4.16 If the Contract specifies that the Contractor shall design any part of the Permanent Works, then unless otherwise stated in the Special Conditions:
 - a) The Contractor shall submit to the Architect the Contractor's Documents for this part in accordance with the procedures specified in the Contract;
 - b) these Contractor's Documents shall be in accordance with the Specification and Drawings, shall be written in the language for communications defined in Sub-Clause 1.4 [Law and Language], and shall include additional information required by the Architect to add to the Drawings for co-ordination of each Party's designs;
 - c) the Contractor shall be responsible for this part and it shall, when the Works are completed, befit for such purposes for which the part is intended as are specified in the Contract; and
 - d) prior to the commencement of the Tests on Completion, the Contractor shall submit to the Architect the "as-built" documents and, if applicable, operation and maintenance manuals in accordance with the Specification and in sufficient detail for the Procuring Entity to operate, maintain, dismantle, reassemble, adjust and repair this part of the Works. Such part shall not be considered to be completed for the purposes of taking-over under Sub-Clause 10.1 [Taking Over of the Works and Sections] until these documents and manuals have been submitted to the Engineer.

42 Performance Security

- The Contractor shall obtain (at his cost) a Performance Security for proper performance, in the amount stated in the **Special Conditions of Contract** and denominated in the currency (ies) of the Contract or in a freely convertible currency acceptable to the Procuring Entity. If an amount is not stated in the Special Conditions of Contract, this Sub-Clause shall not apply.
- The Contractor shall deliver the Performance Security to the Procuring Entity within 30 days after receiving the Notification of Award and shall send a copy to the Engineer. The Performance Security shall be issued by a reputable bank selected by the Contractor and shall be in the form annexed to the Special Conditions, as stipulated by the Procuring Entity in the Special Conditions of Contract, or in another form approved by the Procuring Entity.
- The Contractor shall ensure that the Performance Security is valid and enforceable until the Contractor has executed and completed the Works and remedied any defects. If the terms of the Performance Security specify its expiry date, and the Contractor has not become entitled to receive the Performance Certificate by the date 30 days prior to the expiry date, the Contractor shall extend the validity of the Performance Security until the Works have been completed and any defects have been remedied.
- The Procuring Entity shall not make a claim under the Performance Security, except for amounts to which the Procuring Entity is entitled under the Contract.
- The Procuring Entity shall indemnify and hold the Contractor harmless against and from all damages, losses and expenses (including legal fees and expenses) resulting from a claim under the Performance Security to the extent to which the Procuring Entity was not entitled to make the claim.
- The Procuring Entity shall return the Performance Security to the Contractor within 14 days after receiving a copy of the Taking-Over Certificate.
- Without limitation to the provisions of the rest of this Sub-Clause, whenever the Architect determines an addition or a reduction to the Contract Price as a result of a change in cost and/ or legislation, or as a result of a Variation, amounting to more than 25 percent of the portion of the Contract Price payable in a specific currency, the Contractor shall at the Architect request promptly increase, or may decrease, as the case may be, the value of the Performance Security in that currency by an equal percentage.

43 Contractor's Representative

- The Contractor shall appoint the Contractor's Representative and shall give him all authority necessary to act on the Contractor's behalf under the Contract. The Contractor's Representative's Name and Address shall be provided in the **Special Conditions of Contract.**
- Unless the Contractor's Representative **is named in the Contract**, the Contractor shall, prior to the Commencement Date, submit to the Architect for consent the name and particulars of the person the Contractor proposes to appoint as Contractor's Representative. If consent is withheld or subsequently revoked in terms of Sub-Clause 6.9 [Contractor's Personnel], or if the appointed person fails to act as Contractor's Representative, the Contractor shall similarly submit the name and particulars of another suitable person for such appointment.
- The Contractor shall not, without the prior consent of the Engineer, revoke the appointment of the Contractor's Representative or appoint are placement.
- The whole time of the Contractor's Representative shall be given to directing the Contractor's performance of the Contract. If the Contractor's Representative is to be temporarily absent from the Site during the execution of the Works, a suitable replacement person shall be appointed, subject to the Architect prior consent, and the Architect shall be notified accordingly.
- The Contractor's Representative shall, on behalf of the Contractor, receive instructions under Sub-Clause 3.3 [Instructions of the Engineer].
- The Contractor's Representative may delegate any powers, functions and authority to any competent person, and may at any time revoke the delegation. Any delegation or revocation shall not take effect until the Architect has received prior notice signed by the Contractor's Representative, naming the person and specifying the powers, functions and authority being delegated or revoked.

43.7 The Contractor's Representative shall be fluent in the language for communications defined in Sub-Clause1.4 [Law and Language]. If the Contractor's Representative's delegates are not fluent in the said language, the Contractor shall make competent interpreters available during all working hours in a number deemed sufficient by the Engineer.

4.4 Sub-contractors

- 44.1 The Contractor shall not subcontract the whole of the Works. The contractor may however subcontract the works as provided in Clause 34.2.
- The Contractor shall be responsible for the acts or defaults of any Subcontractor, his agents or employees, as if they were the acts or defaults of the Contractor. Unless otherwise stated in the Special Conditions:
 - a) The Contractor shall not be required to obtain consent to suppliers solely of Materials, or to a subcontract for which the Subcontractor is named in the Contract;
 - b) The prior consent of the Procuring Entity shall be obtained to other proposed Subcontractors;
 - the Contractor shall give the Procuring Entity not less than 14 days' notice of the intended date of the commencement of each Subcontractor's work, and of the commencement of such work on the Site; and
 - d) each subcontract shall include provisions which would entitle the Procuring Entity to require the subcontract to be assigned to the Procuring Entity under Sub-Clause 4.5 [Assignment of Benefit of Subcontract] (if or when applicable) or in the event of termination under Sub-Clause 15.2 [Termination by Procuring Entity].
- The Contractor shall ensure that the requirements imposed on the Contractor by Sub-Clause 1.12 [Confidential Details] apply equally to each Subcontractor.
- Where practicable, the Contractor shall give fair and reasonable opportunity for contractors from Kenya to be appointed as Subcontractors.

45 Assignment of Benefit of Subcontract

If a contractor's obligations extend beyond the expiry date of the relevant Defects Notification Period and the Engineer, prior to this date, instructs the Contractor to assign the benefit of such obligations to the Procuring Entity, then the Contractor shall do so. Unless otherwise stated in the assignment, the Contractor shall have no liability to the Procuring Entity for the work carried out by the Subcontractor after the assignment takes effect.

4.6 Co-operation

- The Contractor shall, as specified in the Contract or as instructed by the Engineer, allow appropriate opportunities for carrying out work to:
 - a) The Procuring Entity's Personnel,
 - b) Any other contractors employed by the Procuring Entity, and
 - c) The personnel of any legally constituted public authorities, who may be employed in the execution on or near the Site of any work not included in the Contract.
- Any such instruction shall constitute a Variation if and to the extent that it causes the Contractor to suffer delays and/or to incur Unforeseeable Cost. Services for these personnel and other contractors may include the use of Contractor's Equipment, Temporary Works or access arrangements which are the responsibility of the Contractor.
- 4.63 If, under the Contract, the Procuring Entity is required to give to the Contractor possession of any foundation, structure, plant or means of access in accordance with Contractor's Documents, the Contractor shall submit such documents to the Architect in the time and manner stated in the Specification.

4.7 Setting Out of the Works

- 4.7.1 The Contractor shall set out the Works in relation to original points, lines and levels of reference specified in the Contractor notified by the Engineer. The Contractor shall be responsible for the correct positioning of all parts of the Works, and shall rectify any error in the positions, levels, dimensions or alignment of the Works.
- The Procuring Entity shall be responsible for any errors in these specified or notified items of reference, but the Contractor shall use reasonable efforts to verify their accuracy before they are used.
- 4.73 If the Contractor suffers delay and/or incurs Cost from executing work which was necessitated by an error in these items of reference, and an experienced contractor could not reasonably have discovered such error and avoided this delay and/ or Cost, the Contractor shall give notice to the Architect and shall be entitled subject to Sub-Clause 20.1 [Contractor's Claims] to:
 - a) an extension of time for any such delay, if completion is or will be delayed, under Sub-Clause 8.4 [Extension of Time for Completion], and
 - b) payment of any such costs accrued, which shall be included in the Contract Price.
- 4.7.4 After receiving this notice, the Architect shall proceed in accordance with Sub-Clause 3.5 [Determinations] to agree or determine (i) whether and (if so) to what extent the error could not reasonably have been discovered, and (ii) the matters described in sub-paragraphs (a) and (b) above related to these.

48 Safety Procedures

The Contractor shall:

- a) Comply with all applicable safety regulations,
- b) Take care for the safety of all persons entitled to be on the Site,
- Use reasonable efforts to keep the Site and Works clear of unnecessary obstruction so as to avoid danger to these persons,
- d) provide fencing, lighting, guarding and watching of the Works until completion and taking over under Clause 10 [Procuring Entity's Taking Over], and
- e) provide any Temporary Works (including roadways, footways, guards and fences) which may be necessary, because of the execution of the Works, for the use and protection of the public and of owners and occupiers of adjacent land.

49 Quality Assurance

- 49.1 The Contractor shall institute a quality assurance system to demonstrate compliance with the requirements of the Contract. The system shall be in accordance with the details stated in the Contract. The Architect shall be entitled to audit any aspect of the system.
- Details of all procedures and compliance documents shall be submitted to the Architect for information before each design and execution stage is commenced. When any document of a technical nature is issued to the Engineer, evidence of the prior approval by the Contractor itself shall be apparent on the document itself.

Compliance with the quality assurance system shall not relieve the Contractor of any of his duties, obligations or responsibilities under the Contract.

4.10 Site Data

- 4.10.1 The Procuring Entity shall have made available to the Contractor for his information, prior to the Base Date, all relevant data in the Procuring Entity's possession on sub-surface and hydrological conditions at the Site, including environmental aspects. The Procuring Entity shall similarly make available to the Contractor all such data which come into the Procuring Entity's possession after the Base Date. The Contractor shall be responsible for interpreting all such data.
- 4.10.2 To the extent which was practicable (taking account of cost and time), the Contractor shall be deemed to have obtained all necessary information as to risks, contingencies and other circumstances which may influence or affect the Tender or Works. To the same extent, the Contractor shall be deemed to have inspected and examined the Site, its surroundings, the above data and other available information, and to

have been satisfied before submitting the Tender as to all relevant matters, including (without limitation):

- a) The form and nature of the Site, including sub-surface conditions,
- b) the hydrological and climatic conditions,
- c) the extent and nature of the work and Goods necessary for the execution and completion of the Works and the remedying of any defects,
- d) the Laws, procedures and labour practices of Kenya, and
- e) the Contractor's requirements for access, accommodation, facilities, personnel, power, transport, water and other services.

4.11 Sufficiency of the Accepted Contract Amount

- 4.11.1 The Contractor shall be deemed to:
 - a) Have satisfied itself as to the correctness and sufficiency of the Accepted Contract Amount, and
 - have based the Accepted Contract Amount on the data, interpretations, necessary information, inspections, examinations and satisfaction as to all relevant matters referred to in Sub-Clause 4.10 [Site Data].
- 4.11.2 Unless otherwise stated in the Contract, the Accepted Contract Amount covers all the Contractor's obligations under the Contract (including those under Provisional Sums, if any) and all things necessary for the proper execution and completion of the Works and the remedying of any defects.

4.12 Unforeseeable Physical Conditions

- 4.12.1 In this Sub-Clause, "physical conditions" means natural physical conditions and man-made and other physical obstructions and pollutants, which the Contractor encounters at the Site when executing the Works, including sub-surface and hydrological conditions but excluding climatic conditions.
- 4.122 If the Contractor encounters adverse physical conditions which he considers to have been Unforeseeable, the Contractor shall give notice to the Architect as soon as practicable.
- 4.123 This notice shall describe the physical conditions, so that they can be inspected by the Architect and shall set out the reasons why the Contractor considers them to be Unforeseeable. The Contractor shall continue executing the Works, using such proper and reasonable measures as are appropriate for the physical conditions, and shall comply with any instructions which the Architect may give. If an instruction constitutes a Variation, Clause 13 [Variations and Adjustments] shall apply.
- 4.124 If and to the extent that the Contractor encounters physical conditions which are Unforeseeable, gives such a notice, and suffers delay and/or incurs Cost due to these conditions, the Contractor shall be entitled subject to notice under Sub-Clause 20.1 [Contractor's Claims] to:
 - a) an extension of time for any such delay, if completion is or will be delayed, under Sub-Clause 8.4 [Extension of Time for Completion], and
 - b) payment of any such Cost, which shall be included in the Contract Price.
- 4.125 Upon receiving such notice and inspecting and/or investigating these physical conditions, the Architect shall proceed in accordance with Sub-Clause 3.5 [Determinations] to agree or determine (i) whether and (if so) to what extent these physical conditions were Unforeseeable, and (ii) the matters described in subparagraphs (a) and (b) above related to this extent.
- 4.126 However, before additional Cost is finally agreed or determined under sub-paragraph (ii), the Architect may also review whether other physical conditions in similar parts of the Works (if any) were more favorable than could reasonably have been foreseen when the Contractor submitted the Tender. If and to the extent that these more favorable conditions were encountered, the Architect may proceed in accordance with Sub-Clause 3.5

[Determinations] to agree or determine the reductions in Cost which were due to these conditions, which may be included (as deductions) in the Contract Price and Payment Certificates. However, the net effect of all adjustments under sub-paragraph (b) and all these reductions, for all the physical conditions encountered in similar parts of the Works, shall not result in a net reduction in the Contract Price.

4.127 The Architect shall take account of any evidence of the physical conditions foreseen by the Contractor when submitting the Tender, which shall be made available by the Contractor, but shall not be bound by the Contractor's interpretation of any such evidence.

4.13 Rights of Way and Facilities

Unless otherwise specified in the Contract the Procuring Entity shall provide effective access to and possession of the Site including special and/or temporary rights-of-way which are necessary for the Works. The Contractor shall obtain, at his risk and cost, any additional rights of way or facilities outside the Site which he may require for the purposes of the Works.

4.14 Avoidance of Interference

- 4.14.1 The Contractor shall not interfere unnecessarily or improperly with:
 - a) The convenience of the public, or
 - b) The access to and use and occupation of all roads and foot paths, irrespective of whether they are public or in the possession of the Procuring Entity or of others.
- 4.14.2 The Contractor shall indemnify and hold the Procuring Entity harmless against and from all damages, losses and expenses (including legal fees and expenses) resulting from any such unnecessary or improper interference.

4.15 Access Route

- 4.15.1 The Contractor shall be deemed to have been satisfied as to the suitability and availability of access routes to the Site at Base Date. The Contractor shall use reasonable efforts to prevent any road or bridge from being damaged by the Contractor's traffic or by the Contractor's Personnel. These efforts shall include the proper use of appropriate vehicles and routes.
- 4.15.2 Except as otherwise stated in these Conditions:
 - a) The Contractor shall (as between the Parties) be responsible for any maintenance which may be required for his use of access routes;
 - the Contractor shall provide all necessary signs or directions along access routes, and shall obtain any permission which may be required from the relevant authorities for his use of routes, signs and directions;
 - c) the Procuring Entity shall not be responsible for any claims which may arise from the use or otherwise of any access route;
 - d) the Procuring Entity does not guarantee the suitability or availability of particular access routes; and
 - e) Costs due to non-suitability or non-availability, for the use required by the Contractor, of access routes shall be borne by the Contractor.

416 Transport of Goods

Unless otherwise stated in the Special Conditions:

- a) the Contractor shall give the Architect not less than 21 days' notice of the date on which any Plant or a major item of other Goods will be delivered to the Site;
- b) the Contractor shall be responsible for packing, loading, transporting, receiving, unloading, storing and protecting all Goods and other things required for the Works; and
- c) the Contractor shall indemnify and hold the Procuring Entity harmless against and from all damages, losses and expenses (including legal fees and expenses) resulting from the transport of Goods and shall negotiate and pay all claims arising from their transport.

4.17 Contractor's Equipment

The Contractor shall be responsible for all Contractors' Equipment. When brought on to the Site, Contractor's Equipment shall be deemed to be exclusively intended for the execution of the Works. The Contractor shall not remove from the Site any major items of Contractor's Equipment without the consent of the Engineer. However, consent shall not be required for vehicles transporting Goods or Contractor's Personnel off Site.

4.18 Protection of the Environment

- 4.18.1 The contractor shall comply with the applicable environmental laws, regulations and policies.
- 4.18.2 The Contractor shall take all reasonable steps to protect the environment (both on and off the Site) and to limit damage and nuisance to people and property resulting from pollution, noise and other results of his operations.
- 4.18.3 The Contractors hall ensure that emissions, surfaced is charges and effluent from the Contractor's activities shall not exceed the values stated in the Specification or prescribed by applicable Laws.

4.19 Electricity, Water and Gas

- 4.19.1 The Contractor shall, except as stated below, be responsible for the provision of all power, water and other services he may require for his construction activities and to the extent defined in the Specifications, for the tests.
- 4.19.2 The Contractor shall be entitled to use for the purposes of the Works such supplies of electricity, water, gas and other services as may be available on the Site and of which details and prices are given in the Specifications. The Contractor shall, at his risk and cost, provide any apparatus necessary for his use of these services and for measuring the quantities consumed.
- 4.19.3 The quantities consumed and the amounts due (at these prices) for such services shall be agreed or determined by the Architect in accordance with Sub-Clause 2.5 [Procuring Entity's Claims] and Sub-Clause 3.5 [Determinations]. The Contractor shall pay these amounts to the Procuring Entity.

420 Procuring Entity's Equipment and Free-Issue Materials

- 420.1 The Procuring Entity shall make the Procuring Entity's Equipment (if any) available for the use of the Contractor in the execution of the Works in accordance with the details, arrangements and prices stated in the Specification. Unless otherwise stated in the Specification:
 - a) The Procuring Entity shall be responsible for the Procuring Entity's Equipment, except that
 - b) the Contractor shall be responsible for each item of Procuring Entity's Equipment whilst any of the Contractor's Personnel is operating it, driving it, directing it or in possession or control of it.
- 420.1 The appropriate quantities and the amounts due (at such stated prices) for the use of Procuring Entity's Equipment shall be agreed or determined by the Architect in accordance with Sub-Clause 2.5 [Procuring Entity's Claims] and Sub-Clause 3.5 [Determinations]. The Contractor shall pay these amounts to the Procuring Entity.
- 4202 The Procuring Entity shall supply, free of charge, the "free-issue materials" (if any) in accordance with the details stated in the Specification. The Procuring Entity shall, at his risk and cost, provide these materials at the time and place specified in the Contract. The Contractor shall then visually inspect them and shall promptly give notice to the Architect of any shortage, defect or default in these materials. Unless otherwise agreed by both Parties, the Procuring Entity shall immediately rectify the notified shortage, defector default.
- 4203 After this visual inspection, the free-issue materials shall come under the care, custody and control of the Contractor. The Contractor's obligations of inspection, care, custody and control shall not relieve the Procuring Entity of liability for any shortage, defect or default not apparent from a visual inspection.

421 Progress Reports

- 421.1 Unless otherwise stated in the Special Conditions, monthly progress reports shall be prepared by the Contractor and submitted to the Architect in six copies. The first report shall cover the period up to the end of the first calendar month following the Commencement Date. Reports shall be submitted monthly thereafter, each within 7 days after the last day of the period to which it relates.
- 421.2 Reporting shall continue until the Contractor has completed all work which is known to be outstanding at the completion date stated in the Taking-Over Certificate for the Works. Each report shall include:
 - a) charts and detailed descriptions of progress, including each stage of design (if any), Contractor's Documents, procurement, manufacture, delivery to Site, construction, erection and testing; and including these stages for work by each nominated Subcontractor (as defined in Clause 5 [Nominated Subcontractors]),
 - b) photographs showing the status of manufacture and of progress on the Site;
 - c) for the manufacture of each main item of Plant and Materials, the name of the manufacturer, manufacture location, percentage progress, and the actual or expected dates of:
 - i) commencement of manufacture,
 - ii) Contractor's inspections,
 - iii) tests, and
 - iv) shipment and arrival at the Site;
 - d) the details described in Sub-Clause 6.10 [Records of Contractor's Personnel and Equipment];
 - e) copies of quality assurance documents, test results and certificates of Materials;
 - f) list of notices given under Sub-Clause 2.5 [Procuring Entity's Claims] and notices given under Sub- Clause 20.1 [Contractor's Claims];
 - g) safety statistics, including details of any hazardous incidents and activities relating to environmental aspects and public relations; and
 - comparison so factual and planned progress, with details of any events or circumstances which
 may jeopardize the completion in accordance with the Contract, and the measures being (or to
 be) adopted to overcome delays.

4.22 Security of the Site

Unless otherwise stated in the Special Conditions:

- a) The Contractor shall be responsible for keeping unauthorized persons off the Site, and
- b) authorized persons shall be limited to the Contractor's Personnel and the Procuring Entity's Personnel; and to any other personnel notified to the Contractor, by the Procuring Entity or the Engineer, as authorized personnel of the Procuring Entity's other contractors on the Site.

4.23 Contractor's Operations on Site

- 423.1 The Contractor shall confine his operations to the Site, and to any additional areas which may be obtained by the Contractor and agreed by the Architect as additional working areas. The Contractor shall take all necessary precautions to keep Contractor's Equipment and Contractor's Personnel within the Site and these additional areas, and to keep them off adjacent land.
- During the execution of the Works, the Contractor shall keep the Site free from all unnecessary obstruction and shall store or dispose of any Contractor's Equipment or surplus materials. The Contractor shall clear away and remove from the Site any wreckage, rubbish and Temporary Works which are no longer required.
- 4233 Upon the issue of a Taking-Over Certificate, the Contractor shall clear away and remove, from that part of the Site and Works to which the Taking-Over Certificate refers, all Contractor's Equipment, surplus material, wreckage, rubbish and Temporary Works. The Contractor shall leave that part of the Site and the Works in a clean and safe condition. However, the Contractor may retain on Site, during the Defects Notification Period, such Goods as are required for the Contractor to fulfil obligations under the Contract.

4.24 Fossils

- 424.1 All fossils, coins, articles of value or antiquity, and structures and other remains or items of geological or archaeological interest found on the Site shall be placed under the care and authority of the Procuring Entity. The Contractor shall take reasonable precautions to prevent Contractor's Personnel or other persons from removing or damaging any of these findings.
- 4242 The Contractor shall, upon discovery of any such finding, promptly give notice to the Engineer, who shall issue instructions for dealing with it. If the Contractor suffers delay and/or incurs Cost from complying with the instructions, the Contractor shall give a further notice to the Architect and shall be entitled subject to Sub- Clause 20.1 [Contractor's Claims] to:
 - a) an extension of time for any such delay, if completion is or will be delayed, under Sub-Clause 8.4 [Extension of Time for Completion], and
 - b) payment of any such Cost, which shall be included in the Contract Price.

 After receiving this further notice, the Architect shall proceed in accordance with Sub-Clause 3.5 [Determinations] to agree or determine these matters.

5. NOMINATED SUBCONTRACTORS

5.1 Definition of "nominated Subcontractor"

In this Contract, "nominated Subcontractor" means a Subcontractor:

- a) Who is nominated by the Procuring Entity, or
- b) Contractor has nominated as a Subcontractor subject to Sub-Clause 5.2 [Objection to Notification].

5.2 Objection to Nomination

The Contractor shall not be under any obligation to employ a nominated Subcontractor against whom the Contractor raises reasonable objection by notice to the Procuring Entity as soon as practicable, with supporting particulars. An objection shall be deemed reasonable if it arises from (among other things) any of the following matters, unless the Procuring Entity agrees in writing to indemnify the Contractor against and from the consequences of the matter:

- a) there are reasons to believe that the Subcontractor does not have sufficient competence, resources or financial strength;
- b) the nominated Subcontractor does not accept to indemnify the Contractor against and from any negligence or misuse of Goods by the nominated Subcontractor, his agents and employees; or
- c) the nominated Subcontractor does not accept to enter into a subcontract which specifies that, for the subcontracted work (including design, if any), the nominated Subcontractor shall:
 - i) undertake to the Contractor such obligations and liabilities as will enable the Contractor to discharge his obligations and liabilities under the Contract;
 - ii) indemnify the Contractor against and from all obligations and liabilities arising under or in connection with the Contract and from the consequences of any failure by the Subcontractor to perform these obligations or to fulfill these liabilities, and
 - iii) be paid only if and when the Contractor has received from the Procuring Entity payments for sums due under the Subcontract referred to under Sub-Clause 5.3 [Payment to nominated Subcontractors].

53 Payments to nominated Subcontractors

The Contractor shall pay to the nominated Subcontractor the amounts shown on the nominated Subcontractor's invoices approved by the Contractor which the Architect certifies to be due in accordance with the subcontract. These amounts plus other charges shall be included in the Contract Price in accordance with sub-paragraph (b) of Sub-Clause 13.5 [Provisional Sums], except as stated in Sub-Clause 54 [Evidence of Payments].

5.4 Evidence of Payments

54.1 Before issuing a Payment Certificate which includes an amount payable to a nominated Subcontractor, the Architect may request the Contractor to supply reasonable evidence that the nominated Subcontractor has received all amounts due in accordance with previous Payment Certificates, less applicable deductions for retention or otherwise. Unless the Contractor:

- (a) Submits this reasonable evidence to the Engineer, or
- (b) i) Satisfies the Architect in writing that the Contractor is reasonably entitled to withhold or refuse to pay these amounts, and
 - ii) Submits to the Architect reasonable evidence that the nominated Subcontractor has been notified of the Contractor's entitlement, then the Procuring Entity may (at his sole discretion) pay, direct to the nominated Subcontractor, part or all of such amounts previously certified (less applicable deductions) as are due to the nominated Subcontractor and for which the Contractor has failed to submit the evidence described in sub-paragraphs (a) or (b) above. The Contractor shall then repay, to the Procuring Entity, the amount which the nominated Subcontractor was directly paid by the Procuring Entity.

6. STAFF AND LABOR

6.1 Engagement of Staff and Labor

Except as otherwise stated in the Specification, the Contractor shall make arrangements for the engagement of all staff and labor, local or otherwise, and for their payment, feeding, transport, and, when appropriate, housing. The Contractor is encouraged, to the extent practicable and reasonable, to employ staff and labor with appropriate qualifications and experience from sources within Kenya.

62 Rates of Wages and Conditions of Labor

- The Contractor shall pay rates of wages, and observe conditions of labor, which are not lower than those established for the trade or industry where the work is carried out. If no established rates or conditions are applicable, the Contractor shall pay rates of wages and observe conditions which are not lower than the general level of wages and conditions observed locally by Procuring Entity's whose trade or industry is similar to that of the Contractor.
- The Contractor shall inform the Contractor's Personnel about their liability to pay personal income taxes in Kenya in respect of such of their salaries, wages, allowances and any benefits as are subject to tax under the Laws of Kenya for the time being in force, and the Contractor shall perform such duties in regard to such deductions there of as may be imposed on him by such Laws.

63 Persons in the Service of Procuring Entity

The Contractor shall not recruit, or attempt to recruit, staff and labour from amongst the Procuring Entity's Personnel.

6.4 Labour Laws

The Contractor shall comply with all the relevant labour Laws applicable to the Contractor's Personnel, including Laws relating to their employment, employment of children, health, safety, welfare, immigration and emigration, and shall allow them all their legal rights. The Contractor shall require his employees to obey all applicable Laws, including those concerning safety at work.

65 Working Hours

No work shall be carried out on the Site on locally recognized days of rest, or outside the normal working hours stated in the **Special Conditions of Contract**, unless:

- a) Otherwise stated in the Contract,
- b) The Architect gives consent, or
- The work is unavoidable, or necessary for the protection of life or property or for the safety of the Works, in which case the Contractor shall immediately advise the Engineer, provided that work done outside the normal working hours shall be considered and paid for as overtime.

66 Facilities for Staff and Labor

Except as otherwise stated in the Specification, the Contractor shall provide and maintain all necessary accommodation and welfare facilities on site for the Contractor's Personnel. The Contractor shall also provide facilities for the Procuring Entity's Personnel as stated in the Specifications. The Contractor shall not permit any of the Contractor's Personnel to maintain any temporary or permanent living quarters within the structures forming part of the Permanent Works.

6.7 Health and Safety

- 67.1 The Contractor shall at all times take all reasonable precautions to maintain the health and safety of the Contractor's Personnel. In collaboration with local health authorities, the Contractor shall ensure that medical staff, first aid facilities, sick bay and ambulance service are available at all times at the Site and at any accommodation for Contractor's and Procuring Entity's Personnel, and that suitable arrangements are made for all necessary welfare and hygiene requirements and for the prevention of epidemics.
- The Contractor shall appoint an accident prevention officer at the Site, responsible for maintaining safety and protection against accidents. This person shall be qualified for this responsibility and shall have the authority to issue instructions and take protective measures to prevent accidents. Throughout the execution of the Works, the Contractor shall provide whatever is required by this person to exercise this responsibility and authority.
- The Contractor shall send, to the Engineer, details of any accident as soon as practicable after its occurrence. The Contractor shall maintain records and make reports concerning health, safety and welfare of persons, and damage to property, as the Architect may reasonably require.
- The Contractor shall conduct an awareness programme on HIV and other sexually transmitted diseases via an approved service provider and shall undertake such other measures taken to reduce the risk of the transfer of these diseases between and among the Contractor's Personnel and the local community, to promote early diagnosis and to assist affected individuals.

68 Contractor's Superintendence

- Throughout the execution of the Works, and as long thereafter as is necessary to fulfill the Contractor's obligations, the Contractor shall provide all necessary superintendence to plan, arrange, direct, manage, inspect and test the work.
- Superintendence shall be given by a sufficient number of persons having adequate knowledge of the language for communications (defined in Sub-Clause 1.4 [Law and Language]) and of the operations to be carried out (including the methods and techniques required, the hazards likely to be encountered and methods of preventing accidents), for the satisfactory and safe execution of the Works.

69 Contractor's Personnel

- 69.1 The Contractor's Personnel shall be appropriately qualified, skilled and experienced in their respective trades or occupations. The Contractors Key personnel shall be named in the Special Conditions of Contract. The Architect may require the Contractor to remove (or cause to be removed) any person employed on the Site or Works, including the Contractor's Representative if applicable, who:
 - a) Persists in any misconduct or lack of care,
 - b) Carries out duties in competently or negligently,
 - c) fails to conform with any provisions of the Contract,
 - d) persists in any conduct which is prejudicial to safety, health, or the protection of the environment, or
 - e) based on reasonable evidence, is determined to have engaged in Fraud and Corruption during the execution of the Works.
- 692 If appropriate, the Contractor shall then appoint (or cause to be appointed) a suitable replacement person.

6.10 Records of Contractor's Personnel and Equipment

The Contractor shall submit, to the Engineer, details showing the number of each class of Contractor's Personnel and of each type of Contractor's Equipment on the Site. Details shall be submitted each calendar month, in a form approved by the Engineer, until the Contractor has completed all work which is known to be outstanding at the completion date stated in the Taking-Over Certificate for the Works.

6.11 Disorderly Conduct

The Contractor shall at all times take all reasonable precautions to prevent any unlawful, riotous or disorderly conduct by or amongst the Contractor's Personnel, and to preserve peace and protection of persons and property on and near the Site.

6.12 Foreign Personnel

- The Contractor shall not employ foreign personnel unless the contractor demonstrates that there are no Kenyans with the required skills.
- The Contractor shall be responsible for the return of any foreign personnel to the place where they were recruited or to their domicile. In the event of the death in Kenya of any of these personnel or members of their families, the Contractor shall similarly be responsible for making the appropriate arrangements for their return or burial.

6.13 Supply of Water

The Contractor shall, having regard to local conditions, provide on the Site an adequate supply of drinking and other water for the use of the Contractor's Personnel.

6.14 Measures against Insect and Pest Nuisance

The Contractor shall at all times take the necessary precautions to protect the Contractor's Personnel employed on the Site from insect and pest nuisance, and to reduce the danger to their health. The Contractor shall comply with all the regulations of the local health authorities, including use of appropriate insecticide.

6.15 Alcoholic Liquor or Drugs

The Contractor shall not, otherwise than in accordance with the Laws of Kenya, onsite, import, sell, give, barter or otherwise dispose of any alcoholic liquor or drugs, or permit or allow importation, sale, gift, barter or disposal thereof by Contractor's Personnel.

6.16 Prohibition of Forced or Compulsory Labour

The Contractor shall not employ forced labor, which consists of any work or service, not voluntarily performed, that is exacted from an individual under threat of force or penalty, and includes any kind of involuntary or compulsory labor, such as indentured labor, bonded labor or similar labor-contracting arrangements.

6.17 Prohibition of Harmful Child Labor

The Contractor shall not employ children in a manner that is economically exploitative, or is likely to be hazardous, or to interfere with, the child's education, or to be harmful to the child's health or physical, mental, spiritual, moral, or social development. Where the relevant labour laws of Kenya have provisions for employment of minors, the Contractor shall follow those laws applicable to the Contractor. Children below the age of 18 years shall not be employed in dangerous work.

618 Employment Records of Workers

The Contractor shall keep complete and accurate records of the employment of labour at the Site. The records shall include the names, ages, genders, hours worked and wages paid to all workers. These records shall be summarized on a monthly basis and submitted to the Engineer. These records shall be included in the details to be submitted by the Contractor under Sub-Clause 6.10 [Records of Contractor's Personnel and Equipment].

6.19 Workers' Organizations

The Contractor shall comply with the relevant labor laws that recognize workers' rights to form and to join workers' organizations of their choosing without interference.

620 Non-Discrimination and Equal Opportunity

The Contractor shall base the labour employment on the principle of equal opportunity and fair treatment and shall not discriminate with respect to aspects of the employment relationship, including recruitment and hiring, compensation (including wages and benefits), working conditions and terms of employment, access to training, promotion, termination of employ mentor retirement, and discipline.

7. PLANT, MATERIALS AND WORKMANSHIP

7.1 Manner of Execution

The Contractor shall carry out the manufacture/assemble of plant, the production and manufacture of Materials, and all other execution of the Works:

- a) In the manner (if any) specified in the Contract,
- b) in a proper workman like and careful manner, in accordance with recognized good practice, and
- with properly equipped facilities and non-hazardous Materials, except as otherwise specified in the Contract.

7.2 Samples

The Contractor shall submit the following samples of Materials, and relevant information, to the Architect for consent prior to using the Material sin or for the Works:

- a) manufacturer's standard samples of Materials and samples specified in the Contract, all at the Contractor's cost, and
- b) additional samples instructed by the Architect as a Variation.

Each sample shall be labeled as to origin and intended use in the Works.

7.3 Inspection

- 73.1 The Procuring Entity's Personnel shall at all reasonable times:
 - Have full access to all parts of the Site and to all places from which natural Materials are being obtained, and
 - b) during production, manufacture and construction (at the Site and elsewhere), be entitled to examine, inspect, measure and test the materials and workmanship, and to check the progress of manufacture of Plant and production and manufacture of Materials.
- The Contractor shall give the Procuring Entity's Personnel full opportunity to carry out these activities, including providing access, facilities, permissions and safety equipment. No such activity shall relieve the Contractor from any obligation or responsibility.
- The Contractor shall give notice to the Architect whenever any work is ready and before it is covered up, put out of sight, or packaged for storage or transport. The Architect shall then either carry out the examination, inspection, measurement or testing without unreasonable delay, or promptly give notice to the Contractor that the Architect does not require to do so. If the Contractor fails to give the notice, he shall, if and when required by the Engineer, uncover the work and there after reinstate and make good, all at the Contractor's cost.

7.4 Testing

- 7.4.1 This Sub-Clause shall apply to all tests specified in the Contract.
- Except as otherwise specified in the Contract, the Contractor shall provide all apparatus, assistance, documents and other information, electricity, equipment, fuel, consumables, instruments, labor, materials, and suitably qualified and experienced staff, as are necessary to carry out the specified tests efficiently. The Contractor shall agree, with the Engineer, the time and place for the specified testing of any Plant, Materials and other parts of the Works.
- 743 The Architect may, under Clause 13 [Variations and Adjustments], vary the location or details of specified tests, or instruct the Contractor to carry out additional tests. If these varied or additional tests show that the tested Plant, Materials or workmanship is not in accordance with the Contract, the cost of carrying out this Variation shall be borne by the Contractor, notwithstanding other provisions of the Contract.
- 7.4.4 The Architect shall give the Contractor not less than 24 hours' notice of the Architect intention to attend the tests. If the Architect does not attend at the time and place agreed, the Contractor may proceed with the tests, unless otherwise instructed by the Engineer, and the tests shall then be deemed to have been made in the Architect presence.
- 745 If the Contractor suffers delay and/or incurs Cost from complying with these instructions or as a result of

a delay for which the Procuring Entity is responsible, the Contractor shall give notice to the Architect and shall be entitled subject to Sub-Clause 20.1 [Contractor's Claims] to:

- a) an extension of time for any such delay, if completion is or will be delayed, under Sub-Clause 8.4 [Extension of Time for Completion], and
- b) payment of any such Cost-plus profit, which shall be included in the Contract Price.
- 74.6 After receiving this notice, the Architect shall proceed in accordance with Sub-Clause 3.5 [Determinations] to agree or determine these matters.
- 7.4.7 The Contractor shall promptly forward to the Architect duly certified reports of the tests. When the specified tests have been passed, the Architect shall endorse the Contractor's test certificate, or issue a certificate to him, to that effect. If the Architect has not attended the tests, he shall be deemed to have accepted the readings as accurate.

7.5 Rejection

- 75.1 If, as a result of an examination, inspection, measurement or testing, any Plant, Materials or workmanship is found to be defective or otherwise not in accordance with the Contract, the Architect may reject the Plant, Materials or workmanship by giving notice to the Contractor, with reasons. The Contractor shall then promptly make good the defect and ensure that the rejected item complies with the Contract.
- 752 If the Architect requires this Plant, Materials or workmanship to be retested, the tests shall be repeated under the same terms and conditions. If the rejection and retesting cause the Procuring Entity to incur additional costs, the Contractor shall subject to Sub-Clause 2.5 [Procuring Entity's Claims] pay these costs to the Procuring Entity.

7.6 Remedial Work

- 7.6.1 Notwithstanding any previous test or certification, the Architect may instruct the Contractor to:
 - a) Remove from the Site and replace any Plant or Materials which is not in accordance with the Contract,
 - b) remove and re-execute any other work which is not in accordance with the Contract, and
 - c) execute any work which is urgently required for the safety of the Works, whether because of an accident, unforeseen able event or otherwise.
- The Contractor shall comply with the instruction within a reasonable time, which shall be the time (if any) specified in the instruction, or immediately if urgency is specified under sub-paragraph (c).
- If the Contractor fails to comply with the instruction, the Procuring Entity shall be entitled to employ and pay other persons to carry out the work. Except to the extent that the Contractor would have been entitled to payment for the work, the Contractor shall subject to Sub-Clause 2.5 [Procuring Entity's Claims] pay to the Procuring Entity all costs arising from this failure.
- 7.6.4 If the contractor repeatedly delivers defective work, the Procuring Entity may consider termination in accordance with Clause 15.

7.7 Ownership of Plant and Materials

Except as otherwise provided in the Contract, each item of Plant and Materials shall become the property of the Procuring Entity at whichever is the earlier of the following times, free from liens and other encumbrances:

- a) When it is incorporated in the Works;
- b) when the Contractor is paid the corresponding value of the Plant and Materials under Sub-Clause 8.10 [Payment for Plant and Materials in Event of Suspension].

7.8 Royalties

Unless otherwise stated in the Specification, the Contractor shall pay all royalties, rents and other payments for:

- a) Natural materials obtained from outside the Site, and
- b) The disposal of material from demolitions and excavations and of other surplus material (whether natural or man-made), except to the extent that disposal are as within the Site are specified in the Contract.

8. COMMENCEMENT, DELAYS AND SUSPENSION

81 Commencement of Works

- 81.1 Except as otherwise specified in the Special Conditions of Contract, the Commencement Date shall be the date at which the following precedent condition shave all been fulfilled and the Architect notification recording the agreement of both Parties on such fulfillment and instructing to commence the Work is received by the Contractor:
 - a) Signature of the Contract Agreement by both Parties, and if required, approval of the Contract by relevant authorities of Kenya;
 - b) except if otherwise specified in the Special Conditions of Contract, effective access to and possession of the Site given to the Contractor together with such permission(s) under (a) of Sub-Clause 1.13 [Compliance with Laws] as required for the commencement of the Works.
 - c) Receipt by the Contractor of the Advance Payment under Sub-Clause 14.2 [Advance Payment] provided that the corresponding bank guarantee has been delivered by the Contractor.
- If the said Architect instruction is not received by the Contractor within 180 days from his receipt of the Letter of Acceptance, the Contractor shall be entitled to terminate the Contract under Sub-Clause 6.2 [Termination by Contractor].
- The Contractor shall commence the execution of the Works as soon as is reasonably practicable after the Commencement Date and shall then proceed with the Works with due expedition and without delay.

82 Time for Completion

The Contractor shall complete the whole of the Works, and each Section (if any), within the Time for Completion for the Works or Section (as the case may be), including:

- a) Achieving the passing of the Tests on Completion, and
- b) completing all work which is stated in the Contract as being required for the Works or Section to be considered to be completed for the purposes of taking-over under Sub-Clause 10.1 [Taking Over of the Works and Sections].

83 Programme

- 83.1 The Contractor shall submit a detailed time programme to the Architect within 1 4 days after receiving the notice under Sub-Clause 8.1 [Commencement of Works]. The Contractor shall also submit a revised programme whenever the previous programme is inconsistent with actual progress or with the Contractor's obligations. Each programme shall include:
 - a) The order in which the Contractor intends to carry out the Works, including the anticipated timing of each stage of design (if any), Contractor's Documents, procurement, manufacture of Plant, delivery to Site, construction, erection and testing,
 - b) each of these stages for work by each nominated Subcontractor (as defined in Clause 5 [Nominated Subcontractors]),
 - c) the sequence and timing of inspections and tests specified in the Contract, and
 - d) a supporting report which includes:
 - i) a general description of the methods which the Contractor intends to adopt, and of the major stages, in the execution of the Works, and
 - ii) details showing the Contractor's reasonable estimate of the number of each class of Contractor's Personnel and of each type of Contractor's Equipment, required on the Site for each major stage.
- Unless the Engineer, within 14 days after receiving a programme, gives notice to the Contractor stating the extent to which it does not comply with the Contract, the Contractor shall proceed in accordance with the programme, subject to his other obligations under the Contract. The Procuring Entity's Personnel shall be entitled to rely upon the programme when planning their activities.
- The Contractor shall promptly give notice to the Architect of specific probable future events or circumstances which may adversely affect the work, increase the Contract Price or delay the execution of the Works.

If, at any time, the Architect gives notice to the Contractor that a programme fails (to the extent stated) to comply with the Contractor to be consistent with actual progress and the Contractor's stated intentions, the Contractor shall submit a revised programme to the Architect in accordance with this Sub-Clause.

84 Extension of Time for Completion

- The Contractor shall be entitled subject to Sub-Clause 20.1 [Contractor's Claims] to an extension of the Time for Completion if and to the extent that completion for the purposes of Sub-Clause 10.1 [Taking Over of the Works and Sections] is or will be delayed by any of the following causes:
 - a) a Variation (unless an adjustment to the Time for Completion has been agreed under Sub-Clause 13.3 [Variation Procedure]) or other substantial change in the quantity of an item of work included in the Contract,
 - b) a cause of delay giving an entitlement to extension of time under a Sub-Clause of these Conditions,
 - c) exceptionally adverse climatic conditions,
 - d) Unforeseeable shortages in the availability of personnel or Goods caused by epidemic or governmental actions, or
 - e) any delay, impediment or prevention caused by or attributable to the Procuring Entity, the Procuring Entity's Personnel, or the Procuring Entity's other contractors.
- 842 If the Contractor considers itself to be entitled to an extension of the Time for Completion, the Contractor shall give notice to the Architect in accordance with Sub-Clause 20.1 [Contractor's Claims]. When determining each extension of time under Sub-Clause 20.1, the Architect shall review previous determinations and may increase, but shall not decrease, the total extension of time.

85 Delays Caused by Authorities

If the following conditions apply, namely:

- a) The Contractor has diligently followed the procedures laid down by the relevant legally constituted public authorities in Kenya,
- b) These authorities delay or disrupt the Contractor's work, and
- the delay or disruption was Unforeseeable, then this delay or disruption will be considered as a cause of delay under sub-paragraph (b) of Sub-Clause 8.4 [Extension of Time for Completion].

86 Rate of Progress

- 8.6.1 If, at any time:
 - a) Actual progress is too slow to complete within the Time for Completion, and/or
 - b) Progress has fallen (or will fall) behind the current programme under Sub-Clause 8.3 [Programme], other than as a result of a cause listed in Sub-Clause 8.4 [Extension of Time for Completion], then the Architect may instruct the Contractor to submit, under Sub-Clause 8.3 [Programme], a revised programme and supporting report describing the revised methods which the Contractor proposes to adopt in order to expedite progress and complete within the Time for Completion.
- Unless the Architect notifies otherwise, the Contractor shall adopt these revised methods, which may require increases in the working hours and/or in the numbers of Contractor's Personnel and/or Goods, at the risk and cost of the Contractor. If these revised methods cause the Procuring Entity to incur additional costs, the Contractor shall subject to notice under Sub-Clause 2.5 [Procuring Entity's Claims] pay these costs to the Procuring Entity, in addition to delay damages (if any) under Sub-Clause 8.7 below.
- Additional costs of revised methods including acceleration measures, instructed by the Architect to reduce delays resulting from causes listed under Sub-Clause 8.4 [Extension of Time for Completion] shall be paid by the Procuring Entity, without generating, however, any other additional payment benefit to the Contractor.

8.7 Delay Damages

87.1 If the Contractor fails to comply with Sub-Clause 8.2 [Time for Completion], the Contractor shall subject to notice under Sub-Clause 2.5 [Procuring Entity's Claims] pay delay damages to the Procuring Entity for this default. These delay damages shall be the sum stated in the **Special Conditions of Contract**, which shall be paid for everyday which shall elapse between the relevant Time for Completion and the date stated

in the

Taking-Over Certificate. However, the total amount due under this Sub-Clause shall not exceed the maximum amount of delay damages (if any) stated in the Special Conditions of Contract.

These delay damages shall be the only damages due from the Contractor for such default, other than in the event of termination under Sub-Clause 15.2 [Termination by Procuring Entity] prior to completion of the Works. These damages shall not relieve the Contractor from his obligation to complete the Works, or from any other duties, obligations or responsibilities which he may have under the Contract.

88 Suspension of Work

- 88.1 The Architect may at any time instruct the Contractor to suspend progress of part or all of the Works. During such suspension, the Contractor shall protect, store and secure such part or the Works against any deterioration, loss or damage.
- The Architect may also notify the cause for the suspension. If and to the extent that the cause is notified and is the responsibility of the Contractor, the following Sub-Clauses 8.9, 8.10 and 8.11 shall not apply.

89 Consequences of Suspension

- 89.1 If the Contractor suffers delay and/or incurs Cost from complying with the Architect instructions under Sub-Clause 8.8 [Suspension of Work] and/or from resuming the work, the Contractor shall give notice to the Architect and shall be entitled subject to Sub-Clause 20.1 [Contractor's Claims] to:
 - a) an extension of time for any such delay, if completion is or will be delayed, under Sub-Clause 8.4 [Extension of Time for Completion], and
 - b) Payment of any such Cost, which shall be included in the Contract Price.
- After receiving this notice, the Architect shall proceed in accordance with Sub-Clause3.5 [Determinations] to agree or determine these matters.
- The Contractor shall not be entitled to an extension of time for, or to payment of the Cost incurred in, making good the consequences of the Contractor's faulty design, workmanship or materials, or of the Contractor's failure to protect, store or secure in accordance with Sub-Clause 8.8 [Suspension of Work].

810 Payment for Plant and Materials in Event of Suspension

The Contractor shall be entitled to payment of the value (as at the date of suspension) of Plant and/ or Materials which have not been delivered to Site, if:

- a) The work on Plant or delivery of Plant and/ or Materials has been suspended for more than 30 days, and
- b) the Contractor has marked the Plant and/or Materials as the Procuring Entity's property in accordance with the Architect instructions.

8.11 Prolonged Suspension

If the suspension under Sub-Clause 8.8 [Suspension of Work] has continued for more than 84 days, the Contractor may request the Architect permission to proceed. If the Architect does not give permission within 30 days after being requested to do so, the Contractor may, by giving notice to the Engineer, treat the suspension as an omission under Clause 13 [Variations and Adjustments] of the affected part of the Works. If the suspension affects the whole of the Works, the Contractor may give notice of termination under Sub-Clause 16.2 [Termination by Contractor].

8.12 Resumption of Work

After the permission or instruction to proceed is given, the Contractor and the Architect shall jointly examine the Works and the Plant and Materials affected by the suspension. The Contractor shall make good any deterioration or defect in or loss of the Works or Plant or Materials, which has occurred during the suspension after receiving from the Architect an instruction to this effect under Clause 13 [Variations and Adjustments].

9. TESTS ON COMPLETION

9.1 Contractor's Obligations

- 9.1.1 The Contractor shall carry out the Tests on Completion in accordance with this Clause and Sub-Clause 7.4 [Testing], after providing the documents in accordance with sub-paragraph (d) of Sub-Clause 4.1 [Contractor's General Obligations].
- 9.12 The Contractor shall give to the Architect not less than 21 days' notice of the date after which the Contractor will be ready to carry out each of the Tests on Completion. Unless otherwise agreed, Tests on Completion shall be carried out within 14 days after this date, on such day or days as the Architect shall instruct.
- 9.13 In considering the results of the Tests on Completion, the Architect shall make allowances for the effect of any use of the Works by the Procuring Entity on the performance or other characteristics of the Works. As soon as the Works, or a Section, have passed any Tests on Completion, the Contractor shall submit a certified report of the results of these Tests to the Engineer.

9.2 Delayed Tests

- If the Tests on Completion are being unduly delayed by the Procuring Entity, Sub-Clause 7.4 [Testing] (fifth paragraph) and/ or Sub-Clause 10.3 [Interference with Tests on Completion] shall be applicable.
- If the Tests on Completion are being unduly delayed by the Contractor, the Architect may by notice require the Contractor to carry out the Tests within 21 days after receiving the notice. The Contractor shall carry out the Tests on such day or days within that period as the Contractor may fix and of which he shall give notice to the Engineer.
- 923 If the Contractor fails to carry out the Tests on Completion within the period of 21 days, the Procuring Entity's Personnel may proceed with the Test sat the risk and cost of the Contractor. The Tests on Completion shall then be deemed to have been carried out in the presence of the Contractor and the results of the Tests shall be accepted as accurate.

93 Retesting of related works

If the Works, or a Section, fail to pass the Tests on Completion, Sub-Clause 7.5 [Rejection] shall apply, and the Architect or the Contractor may require the failed Tests, and Tests on Completion on any related work, to be repeated under the same terms and conditions.

9.4 Failure to Pass Tests on Completion

- 94.1 If the Works, or a Section, fail to pass the Tests on Completion repeated under Sub-Clause 9.3 [Retesting], the Architect shall be entitled to:
 - a) Order further repetition of Tests on Completion under Sub-Clause 9.3; or
 - b) if the failure deprives the Procuring Entity of substantially the whole benefit of the Works or Section, reject the Works or Section (as the case may be), in which event the Procuring Entity shall have the same remedies as are provided in sub-paragraph (c) of Sub-Clause1 1.4 [Failure to Remedy Defects].

10. PROCURING ENTITY'S TAKING OVER

10.1 Taking Over of the Works and Sections

- 10.1.1 Except as stated in Sub-Clause 9.4 [Failure to Pass Tests on Completion], the Works shall be taken over by the Procuring Entity when (i) the Works have been completed in accordance with the Contract, including the matters described in Sub-Clause 8.2 [Time for Completion] and except as allowed in sub-paragraph (a) below, and (ii) a Taking-Over Certificate for the Works has been issued, or is deemed to have been issued in accordance with this Sub-Clause.
- 10.12 The Contractor may apply by notice to the Architect for a Taking-Over Certificate not earlier than 14 days before the Works will, in the Contractor's opinion, be complete and ready for taking over. If the Works are divided into Sections, the Contract or may similarly apply for a Taking-Over Certificate for each Section.

- 10.13 The Architect shall, within 30 days after receiving the Contractor's application:
 - a) Issue the Taking-Over Certificate to the Contract or, stating the date on which the Works or Section were completed in accordance with the Contract, except for any minor outstanding work and defects which will not substantially affect the use of the Works or Section for their intended purpose (either until or whilst this work is completed and these defects are remedied); or
 - b) reject the application, giving reasons and specifying the work required to be done by the Contractor to enable the Taking-Over Certificate to be issued. The Contractor shall then complete this work before issuing a further notice under this Sub-Clause.
- 10.14 If the Architect fails either to issue the Taking-Over Certificate or to reject the Contractor's application within the period of 30 days, and if the Works or Section (as the case may be) are substantially in accordance with the Contract, the Taking-Over Certificate shall be deemed to have been issued on thel ast day of that period.

10.2 Taking Over of Parts of the Works

- 1021 The Architect may, at the sole discretion of the Procuring Entity, issue a Taking-Over Certificate for any part of the Permanent Works.
- The Procuring Entity shall not use any part of the Works (other than as a temporary measure which is either specified in the Contract or agreed by both Parties) unless and until the Architect has issued a Taking-Over Certificate for this part. However, if the Procuring Entity does use any part of the Works before the Taking-Over Certificate is issued:
 - a) The part which is used shall be deemed to have been taken over as from the date on which it is used,
 - b) the Contractor shall cease to be liable for the care of such part as from this date, when responsibility shall pass to the Procuring Entity, and
 - c) if requested by the Contractor, the Architect shall issue a Taking-Over Certificate for this part.
- After the Architect has issued a Taking-Over Certificate for a part of the Works, the Contractor shall be given the earliest opportunity to take such steps as may be necessary to carry out any outstanding Tests on Completion. The Contractor shall carry out these Tests on Completion as soon as practicable before the expiry date of the relevant Defects Notification Period.
- 1024 If the Contractor incurs Cost as a result of the Procuring Entity taking over and/or using a part of the Works, other than such use as is specified in the Contractor agreed by the Contractor, the Contractor shall (i) give notice to the Architect and (ii) be entitled subject to Sub-Clause 20.1 [Contractor's Claims] to payment of any such accrued costs, which shall be included in the Contract Price. After receiving this notice, the Architect shall proceed in accordance with Sub-Clause 3.5 [Determinations] to agree or determine this accrued cost.
- If a Taking-Over Certificate has been issued for a part of the Works (other than a Section), the delay damages there after for completion of the remainder of the Works shall be reduced. Similarly, the delay damages for the remainder of the Section (if any) in which this part is included shall also be reduced. For any period of delay after the date stated in this Taking-Over Certificate, the proportional reduction in these delay damages shall be calculated as the proportion which the value of the part so certified bears to the value of the Works or Section (as the case may be) as a whole. The Architect shall proceed in accordance with Sub-Clause 3.5 [Determinations] to agree or determine these proportions. The provisions of this paragraph shall only apply to the daily rate of delay damages under Sub-Clause 8.7 [Delay Damages] and shall not affect the maximum amount of these damages.

103 Interference with Tests on Completion

- 103.1 If the Contractor is prevented, for more than 14 days, from carrying out the Tests on Completion by a cause for which the Procuring Entity is responsible, the Procuring Entity shall be deemed to have taken over the Works or Section (as the case may be) on the date when the Tests on Completion would otherwise have been completed.
- The Architect shall then issue a Taking-Over Certificate accordingly, and the Contractor shall carry out the Tests on Completion as soon as practicable, before the expiry date of the Defects Notification Period. The Architect shall require the Tests on Completion to be carried out by giving 14 days' notice and in accordance

with the relevant provisions of the Contract.

- 1033 If the Contractor suffers delay and/or incurs Cost as a result of this delay in carrying out the Tests on Completion, the Contractor shall give notice to the Architect and shall be entitled subject to Sub-Clause 20.1 [Contractor's Claims] to:
 - a) an extension of time for any such delay, if completion is or will be delayed, under Sub-Clause 8.4 [Extension of Time for Completion], and
 - b) payment of any such accrued costs, which shall be included in the Contract Price.
- 1034 After receiving this notice, the Architect shall proceed in accordance with Sub-Clause 3.5 [Determinations] to agree or determine these matters.

10.4 Surfaces Requiring Reinstatement

Except as otherwise stated in a Taking-Over Certificate, a certificate for a Section or part of the Works shall not be deemed to certify completion of any ground or other surfaces requiring reinstatement.

11. **DEFECTS LIABILITY**

11.1 Completion of Outstanding Work and Remedying Defects

- 11.1.1 In order that the Works and Contractor's Documents, and each Section, shall be in the condition required by the Contract (fair wear and tear excepted) by the expiry date of the relevant Defects Notification Period or as soon as practicable thereafter, the Contractor shall:
 - a) complete any work which is outstanding on the date stated in a Taking-Over Certificate, within such reasonable time as is instructed by the Engineer, and
 - b) execute all work required to remedy defects or damage, as may be notified by (or on behalf of) the Procuring Entity on or before the expiry date of the Defects Notification Period for the Works or Section (as the case may be).
- 11.12 If a defect appears or damage occurs, the Contractor shall be notified accordingly by the Engineer.

11.2 Cost of Remedying Defects

- All work referred to in sub-paragraph (b) of Sub-Clause 11.1 [Completion of Outstanding Work and Remedying Defects] shall be executed at the risk and cost of the Contractor, if and to the extent that the work is attributable to:
 - a) Any design for which the Contractor is responsible,
 - b) Plant, Materials or workmanship not being in accordance with the Contract, or
 - c) Failure by the Contractor to comply with any other obligation.
- If and to the extent that such work is attributable to any other cause, the Contractor shall be notified promptly by (or on behalf of) the Procuring Entity, and Sub-Clause 13.3 [Variation Procedure] shall apply.

113 Extension of Defects Notification Period

- 113.1 The Procuring Entity shall be entitled subject to Sub-Clause 2.5 [Procuring Entity's Claims] to an extension of the Defects Notification Period for the Works or a Section if and to the extent that the Works, Section or a major item of Plant (as the case may be, and after taking over) cannot be used for the purposes for which they are intended by reason of a defect or by reason of damage attributable to the Contractor. However, a Defects Notification Period shall not be extended by more than two years.
- 1132 If delivery and/ or erection of Plant and/ or Materials was suspended under Sub-Clause 8.8 [Suspension of Work] or Sub-Clause 16.1 [Contractor's Entitlement to Suspend Work], the Contractor's obligations under this Clause shall not apply to any defects or damage occurring more than two years after the Defects Notification Period for the Plant and/ or Materials would otherwise have expired.

11.4 Failure to Remedy Defects

If the Contractor fails to remedy any defect or damage within a reasonable time, a date may be fixed by the Engineer, on or by which the defect or damage is to be remedied. The Contractor shall be given reasonable

notice of this date.

- 11.42 If the Contractor fails to remedy the defect or damage by this notified date and this remedial work was to be executed at the cost of the Contractor under Sub-Clause 11.2[Costo f Remedying Defects], the Procuring Entity may (at his option):
 - (a) Carry out the work itself or by others, in a reasonable manner and at the Contractor's cost, but the Contractor shall have no responsibility for this work; and the Contractor shall subject to Sub-Clause 2.5 [Procuring Entity's Claims] pay to the Procuring Entity the costs reasonably incurred by the Procuring Entity in remedying the defect or damage;
 - (b) Require the Architect to agree or determine a reasonable reduction in the Contract Price in accordance with Sub-Clause 3.5 [Determinations]; or
 - (c) if the defect or damage deprives the Procuring Entity of substantially the whole benefit of the Works or any major part of the Works, terminate the Contract as a whole, or in respect of such major part which cannot be put to the intended use. Without prejudice to any other rights, under the Contractor otherwise, the Procuring Entity shall then be entitled to recover all sums paid for the Works or for such part (as the case may be), plus financing costs and the cost of dismantling the same, clearing the Site and returning Plant and Materials to the Contractor.

11.5 Removal of Defective Work

If the defector damage cannot be remedied expeditiously on the Site and the Procuring Entity gives consent, the Contractor may remove from the Site for the purposes of repair such items of Plant as are defective or damaged. This consent may require the Contractor to increase the amount of the Performance Security by the full replacement cost of these items, or to provide other appropriate security.

11.6 Further Tests

- 11.6.1 If the work of remedying of any defector damage may affect the performance of the Works, the Architect may require the repetition of any of the tests described in the Contract. The requirement shall be made by notice within 14 days after the defect or damage is remedied.
- 11.62 These tests shall be carried out in accordance with the terms applicable to the previous tests, except that they shall be carried out at the risk and cost of the Party liable, under Sub-Clause 11.2 [Cost of Remedying Defects], for the cost of the remedial work.

11.7 Right of Access

Until the Completion Certificate has been issued, the Contractor shall have such right of access to the Works as is reasonably required in order to comply with this Clause, except as may be inconsistent with the Procuring Entity's reasonable security restrictions.

11.8 Contractor to Search

The Contractor shall, if required by the Engineer, search for the cause of any defect on parts of the works that have already accepted, under the direction of the Engineer. Unless the defect is to be remedied at the cost of the Contractor under Sub-Clause 11.2 [Cost of Remedying Defects], the Cost of the search plus profit shall be agreed or determined by the Architect in accordance with Sub-Clause 3.5 [Determinations] and shall be included in the Contract Price.

11.9 Completion Certificate

- 119.1 Performance of the Contractor's obligations shall not be considered to have been completed until the Architect has issued the Completion Certificate to the Contractor, stating the date on which the Contractor completed his obligations under the Contract.
- The Architect shall issue the Completion Certificate within 30days after the latest of the expiry dates of the Defects Liability Period, or as soon thereafter as the Contractor has supplied all the Contractor's Documents and completed and tested all the Works, including remedying any defects. A copy of the Completion Certificate shall be issued to the Procuring Entity.
- 1193 Only the Completion Certificate shall be deemed to constitute acceptance of the Works.

11.10 Unfulfilled Obligations

After the Completion Certificate has been issued, each Party shall remain liable for the fulfilment of any obligation which remains unperformed at that time. For the purposes of determining the nature and extent of unperformed obligations, the Contract shall be deemed to remain in force.

11.11 Clearance of Site

- 11.11.1 Upon receiving the Completion Certificate, the Contractor shall remove any remaining Contractor's Equipment, surplus material, wreckage, rubbish and Temporary Works from the Site.
- 11.112 If all these items have not been removed within 30 days after receipt by the Contractor of the Completion Certificate, the Procuring Entity may sell or otherwise dispose of any remaining items. The Procuring Entity shall be entitled to be paid the costs incurred in connection with, or attributable to, such sale or disposal and restoring the Site.
- 11.113 Any balance of the moneys from the sale shall be paid to the Contractor. If these moneys are less than the Procuring Entity's costs, the Contractor shall pay the outstanding balance to the Procuring Entity.

12. MEASUREMENT AN DEVALUATION

12.1 Works to be Measured

- 12.1.1 The Works shall be measured, and valued for payment, in accordance with this Clause. The Contractor shall show in each application under Sub-Clauses 14.3 [Application for Interim Payment Certificates], 14.10 [Statement on Completion] and 14.11 [Application for Final Payment Certificate] the quantities and other particulars detailing the amounts which he considers to be entitled under the Contract.
- Whenever the Architect requires any part of the Works to be measured, reasonable notice shall be given to the Contractor's Representative, who shall:
 - a) promptly either attend or send another qualified representative to assist the Architect in making the measurement, and
 - b) supply any particulars requested by the Engineer.
- If the Contractor fails to attend or send a representative, the measurement made by the Architect shall be accepted as accurate.
- 12.14 Except as otherwise stated in the Contract, wherever any Permanent Works are to be measured from records, these shall be prepared by the Engineer. The Contractor shall, as and when requested, attend to examine and agree the records with the Engineer, and shall sign the same when agreed. If the Contractor does not attend, the records shall be accepted as accurate.
- 12.15 If the Contractor examines and disagrees the records, and/ or does not sign them as agreed, then the Contractor shall give notice to the Architect of the respects in which the records are asserted to be inaccurate. After receiving this notice, the Architect shall review the records and either confirm or vary them and certify the payment of the undisputed part. If the Contractor does not so give notice to the Architect within 14 days after being requested to examine the records, they shall be accepted as accurate.

122 Method of Measurement

Except as otherwise stated in the Contract:

- a) Measurement shall be made of the net actual quantity of each item of the Permanent Works, and
- b) the method of measurement shall be in accordance with the Bill of Quantities or other applicable Schedules.

123 Evaluation

Except as otherwise stated in the Contract, the Architect shall proceed in accordance with Sub-Clause 3.5 [Determinations] to agree or determine the value of work done by evaluating each item of work, applying the measurement agreed or determined in accordance with the above Sub-Clauses 12.1 and 12.2 and the appropriate rate or price for the item.

- 1232 For each item of work, the appropriate rate or price for the item shall be the rate or price specified for such item in the Contractor, if there is no such item, specified for similar work.
- Any item of work included in the Bill of Quantities for which no rate or price was specified shall be considered as included in other rates and prices in the Bill of Quantities and will not be paid for separately.
- 1234 However, for a new item of work, a new rate or price shall be appropriate for such item of work if:
 - a) The work is instructed under Clause13 [Variations and Adjustments],
 - b) no rate or price is specified in the Contract for this item, and
 - c) no specified rate or price is appropriate because the item of work is not of similar character, or is not executed under similar conditions, as any item in the Contract.
- Each new rate or price shall be derived from any relevant rates or prices in the Contract. If no rates or prices are relevant for the new item of work, it shall be derived from the reasonable Cost of executing such work, prevailing market rates, together with profit, taking account of any other relevant matters.
- 1236 Until such time as an appropriate rate or price is agreed or determined, the Architect shall determine a provisional rate or price for the purposes of Interim Payment Certificates as soon as the concerned work commences.
- Where the contract price is different from the corrected tender price, in order to ensure the contractor is not paid less or more relative to the contract price (*which would be the tender price*), payment valuation certificates and variation orders on omissions and additions valued based on rates in the Bill of Quantities or schedule of rates in the Tender, will be adjusted by a <u>plus or minus</u> percentage. The percentage already worked out during tender evaluation is worked out as follows: (*corrected tender price tender price*)/ *tender price X 100*.

12.4 Omissions

Whenever the omission of any work forms part (or all) of a Variation, the value of which has not been agreed, if:

- a) The Contractor will incur (or has incurred) cost which, if the work had not been omitted, would have been deemed to be covered by a sum forming part of the Accepted Contract Amount;
- b) The omission of the work will result (or has resulted) in this sum not forming part of the Contract Price; and
- c) this cost is not deemed to be included in the evaluation of any substituted work; then the Contractor shall give notice to the Architect accordingly, with supporting particulars. Upon receiving this notice, the Architect shall proceed in accordance with Sub-Clause 3.5 [Determinations] to agree or determine this cost, which shall be included in the Contract Price.

13. VARIATIONS AND ADJUSTMENTS

13.1 Right to Vary

- 13.1.1 Variations may be initiated by the Architect at any time prior to issuing the Taking-Over Certificate for the Works, either by an instruction or by a request for the Contractor to submit a proposal. No Variation instructed by the Architect under this Clause shall in any way vitiate or in validate the Contract.
- 13.12 The Contractor shall execute and be bound by each Variation, unless the Contractor promptly gives notice to the Architect stating (with supporting particulars) that (i) the Contractor cannot readily obtain the Goods required for the Variation, or (ii) such Variation triggers a substantial change in the sequence or progress of the Works. Upon receiving this notice, the Architect shall cancel, confirm or vary the instruction.
- 13.13 Each Variation may include:
 - a) changes to the quantities of any item of work included in the Contract (however, such changes do not necessarily constitute a Variation),
 - b) changes to the quality and other characteristics of any item of work,
 - c) changes to the levels, positions and/or dimensions of any part of the Works,
 - d) omission of any work unless it is to be carried out by others,
 - e) any additional work, Plant, Materials or services necessary for the Permanent Works, including any associated Tests on Completion, boreholes and other testing and exploratory work, or

- f) changes to the sequence or timing of the execution of the Works.
- 13.14 The Contractor shall not make any alteration and/or modification of the Permanent Works, unless and until the Architect instructs after obtaining approval of the Procuring Entity.

132 Variation Order Procedure

- Prior to any Variation Order under Sub-Clause 13.1.4 the Architect shall notify the Contractor of the nature and form of such variation. As soon as possible after having received such notice, the Contractor shall submit to the Engineer:
 - a) A description of work, if any, to be performed and a programme for its execution, and
 - b) the Contractor's proposals for any necessary modifications to the Programme according to Sub-Clause 8.3 or to any of the Contractor's obligations under the Contract, and
 - c) the Contractor's proposals for adjustment to the Contract Price.

Following the receipt of the Contractor's submission the Architect shall, after due consultation with the Employer and the Contractor, decide as soon as possible whether or not the variation shall be carried out. If the Architect decides that the variation shall be carried out, he shall issue a Variation Order clearly identified as such in accordance with the Contractor's submission or as modified by agreement.

If the Architect and the Contractor are unable to agree the adjustment of the Contract Price, the provisions of Sub-Clause 13.2.2 shall apply.

1322 Disagreement on Adjustment of the Contract Price

If the Contractor and the Architecture unable to agree on the adjustment of the Contract Price, the adjustment shall be determined in accordance with the rates specified in the Bills of Quantities or Schedule of Day work Prices. If the rates contained in the Bills of Quantities or Day works Prices are not directly applicable to the specific work in question, suitable rates shall be established by the Architect reflecting the level of pricing in the Day works Prices. Where rates are not contained in the said Prices, the amount shall be such as is in all the circumstances reasonable, reflecting a market price. Due account shall be taken of any over-or under-recovery of overheads by the Contractor in consequence of the variation. The Contractor shall also be entitled to be paid:

- a) The cost of any partial execution of the Works rendered useless by any such variation,
- b) The cost of making necessary alterations to Plant already manufactured or in the course of manufacture or of any work done that has to be altered in consequence of such a variation,
- any additional costs incurred by the Contractor by the disruption of the progress of the Works as detailed in the Programme, and
- d) the net effect of the Contractor's finance costs, including interest, caused by the variation.

The Architect shall on this basis determine the rates or prices to enable on-account payment to be included in certificates of payment.

1323 Contractor to Proceed

On receipt of a Variation Order, the Contractor shall forth with proceed to carry out the variation and be bound to these Conditions in so doing as if such variation was stated in the Contract. The work shall not be delayed pending the granting of an extension of the Time for Completion or an adjustment to the Contract Price under Sub-Clause 31.3.

133 Value Engineering

- 13.3.1 The Contractor may, at any time, submit to the Architect written proposal which (in the Contractor's opinion) will, if adopted, (i) accelerate completion, (ii) reduce the cost to the Procuring Entity of executing, maintaining or operating the Works, (iii) improve the efficiency or value to the Procuring Entity of the completed Works, or
 - (iv) otherwise be of benefit to the Procuring Entity.
- 13.3.2 The proposal shall be prepared at the cost of the Contractor and shall include the items listed in Sub-Clause 13.3 [Variation Procedure].
- 1323 If a proposal, which is approved by the Engineer, includes a change in the design of part of the Permanent

Works, then unless otherwise agreed by both Parties:

- a) The Contractor shall design this part,
- b) sub-paragraphs (a) to (d) of Sub-Clause 4.1 [Contractor's General Obligations] shall apply, and
- c) if this change results in a reduction in the contract value of this part, the Architect shall proceed in accordance with Sub-Clause 3.5 [Determinations] to agree or determine a fee, which shall be included in the Contract Price. This fee shall behalf (50%) of the difference between the following amounts:
 - i) such reduction in contract value, resulting from the change, excluding adjustments under Sub-Clause
 13.8 [Adjustments for Changes in Legislation] and Sub-Clause 13.8 [Adjustments for Changes in
 - Cost], and
 - ii) the reduction (if any) in the value to the Procuring Entity of the varied works, taking account of any improvement in quality, anticipated life or operational efficiencies.
- 13.3.4 However, if the amount established in item 13.2.3 (c) (i) is less than amount established in item 13.2.3 (c) (ii), there shall not be a fee. However, if the amount established in item 13.2.3 (c) (i) is more than amount established in item 13.2.3 (c) (ii), it shall result in a price variation to the Procuring Entity.

134 Variation Procedure for Value Engineering proposal

- 13.4.1 If the Architect requests a proposal, prior to instructing a Variation, the Contractor shall respond in writing as soon as practicable, either by giving reasons why he cannot comply (if this is the case) or by submitting:
 - a) A description of the proposed work to be performed and a programme for its execution,
 - b) the Contractor's proposal for any necessary modifications to the programme according to Sub-Clause 8.3 [Programme] and to the Time for Completion, and
 - c) the Contractor's proposal for evaluation of the Variation.
- 13.4.2 The Architect shall, as soon as practicable after receiving such proposal (under Sub-Clause 13.2 [Value Project Engineering] or otherwise), respond with approval, disapproval or comments. The Contractor shall not delay any work whilst awaiting a response.
- Each instruction to execute a Variation, with any requirements for the recording of Costs, shall be issued by the Architect to the Contractor, who shall acknowledge receipt.
- 13.4.4 Each Variation shall be evaluated in accordance with Clause 12 [Measurement and Evaluation], unless the Architect instructs or approves otherwise in accordance with this Clause.

135 Payment in Applicable Currencies

If the Contract provides for payment of the Contract Price in more than one currency, then whenever an adjustment is agreed, approved or determined as stated above, the amount payable in each of the applicable currencies shall be specified. For this purpose, reference shall be made to the actual or expected currency proportions of the Cost of the varied work, and to the proportions of various currencies specified for payment of the Contract Price.

13.6 Provisional Sums

- 13.6.1 Each Provisional Sum shall only be used, in whole or in part, in accordance with the Architect instructions, and the Contract Price shall be adjusted accordingly. The total sum paid to the Contractor shall include only such amounts, for the work, supplies or services to which the Provisional Sum relates, as the Architect shall have instructed. For each Provisional Sum, the Architect May instruct:
 - a) Work to be executed (including Plant, Materials or services to be supplied) by the Contractor and valued under Sub-Clause 13.3 [Variation Procedure]; and/or
 - b) Plant, Materials or services to be purchased by the Contractor, from a nominated Subcontractor (as defined in Clause 5 [Nominated Subcontractors]) or otherwise; and for which there shall be included in the Contract Price:
 - i) The actual amounts paid (or due to be paid) by the Contractor, and
 - ii) a sum for overhead charges and profit, calculated as a percentage of these actual amounts by applying the relevant percentage rate (if any) stated in the appropriate Schedule. If there is no such rate, the percentage rate stated in **the Special Conditions of Contract** shall be applied.

13.6.2 The Contractor shall, when required by the Engineer, produce quotations, invoices, vouchers and accounts or receipts in substantiation.

13.7 Dayworks

- 13.7.1 For work of a minor or incidental nature, the Architect may instruct that a Variation shall be executed on a daywork basis. The work shall then be valued in accordance with the Daywork Schedule included in the Contract, and the following procedure shall apply. If a Daywork Schedule is not included in the Contract, this Sub-Clause shall not apply.
- 13.7.2 Before ordering Goods for the work, the Contractor shall submit quotations to the Engineer. When applying for payment, the Contractor shall submit invoices, vouchers and accounts or receipts for any Goods.
- 13.7.3 Except for any items for which the Daywork Schedule specifies that payment is not due, the Contractor shall delive reach day to the Architect accurate statements induplicate which shall include the following details of the resources used in executing the previous day's work:
 - a) The names, occupations and time of Contractor's Personnel,
 - b) the identification, type and time of Contractor's Equipment and Temporary Works, and
 - c) the quantities and types of Plant and Materials used.
- 13.7.4 One copy of each statement will, if correct, or when agreed, be signed by the Architect and returned to the Contractor. The Contractor shall then submit priced statements of these resources to the Engineer, prior to their inclusion in the next Statement under Sub-Clause 14.3 [Application for Interim Payment Certificates].

138 Adjustments for Changes in Legislation

- 13.8.1 The Contract Price shall be adjusted to take account of any increase or decrease in Cost resulting from a change in the Laws of Kenya (including the introduction of new Laws and the repeal or modification of existing Laws) or in the judicial or official governmental interpretation of such Laws, made after the Base Date, which affect the Contractor in the performance of obligations under the Contract.
- 13.8.2 If the Contractor suffers (or will suffer) delay and/or incurs (or will incur) additional Cost as a result of these changes in the Laws or in such interpretations, made after the Base Date, the Contractor shall give notice to the Architect and shall be entitled subject to Sub-Clause 20.1 [Contractor's Claims] to:
 - a) an extension of time for any such delay, if completion is or will be delayed, under Sub-Clause 8.4 [Extension of Time for Completion], and
 - b) payment of any such Cost, which shall be included in the Contract Price.
- 13.8.3 After receiving this notice, the Architect shall proceed in accordance with Sub-Clause 3.5 [Determinations] to agree or determine these matters.
- 13.84 Notwithstanding the foregoing, the Contractor shall not be entitled to an extension of time if the relevant delay has already been taken into account in the determination of a previous extension of time and such Cost shall not be separately paid if the same shall already have been taken into account in the indexing of any inputs to the table of adjustment data in accordance with the provisions of Sub-Clause 13.8 [Adjustments for Changes in Cost].

139 Adjustments for Changes in Cost

- In this Sub-Clause, "table of adjustment data" means the completed table of adjustment data for local and foreign currencies included in the Schedules. If there is no such table of adjustment data, this Sub-Clause shall not apply.
- 13.9.2 If this Sub-Clause applies, the amounts payable to the Contractor shall be adjusted for rises or falls in the cost of labor, Goods and other inputs to the Works, by the addition or deduction of the amounts determined by the formulae prescribed in this Sub-Clause. To the extent that full compensation for any rise or fall in Costs is not covered by the provisions of this or other Clauses, the Accepted Contract Amount shall be deemed to have included a mounts to cover the contingency of other rises and falls in costs.
- The adjustment to be applied to the amount otherwise payable to the Contractor, as valued in accordance with the appropriate Schedule and certified in Payment Certificates, shall be determined from formulae for each of the currencies in which the Contract Price is payable. No adjustment is to be applied to work valued on the basis of Cost or current prices. The formulae shall be of the following general type:

Price Adjustment Formula

Prices shall be adjusted for fluctuations in the cost of inputs only if **provided for in the SCC.** If so provided, the amounts certified in each payment certificate, before deducting for Advance Payment, shall be adjusted by applying the respective price adjustment factor to the payment amounts due in each currency. A separate formula of the type specified below applies:

P = A + B Im/Io

where:

P is the adjustment factor for the portion of the Contract Price payable.

A and **B** a recoefficients **specified in the SCC**, representing then on adjustable and adjustable portions, respectively, of the Contract Price payable and

I m is the index prevailing at the end of the month being invoiced and **Io**c is the index prevailing 30 days before Bid opening for inputs payable.

NOTE: The sum of the two coefficients A and B should be 1 (one) in the formula for each currency. Normally, both coefficients shall be the same in the formulae for all currencies, since coefficient A, for the nonadjustable portion of the payments, is a very approximate figure (usually 0.15) to take account of fixed cost elements or other nonadjustable components. The sum of the adjustments for each currency are added to the Contract Price.

- 13.9.4 The cost indices or reference prices stated in the table of adjustment data shall be used. If their source is in doubt, it shall be determined by the Engineer. Forth is purpose, reference shall be made to the values of the indices at stated dates (quoted in the fourth and fifth columns respectively of the table) for the purposes of clarification of the source; although these dates (and thus these values) may not correspond to the base cost indices.
- 13.9.5 In cases where the "currency of index" is not the relevant currency of payment, each index shall be converted into the relevant currency of payment at the selling rate, established by the Central Bank of Kenya, of this relevant currency on the above date for which the index is required to be applicable.
- 139.6 Until such time as each current cost index is available, the Architect shall determine a provisional index for the issue of Interim Payment Certificates. When a current cost index is available, the adjustment shall be recalculated accordingly.
- 13.9.7 If the Contractor fails to complete the Works within the Time for Completion, adjustment of prices there after shall be made using either (i) each index or price applicable on the date 49 days prior to the expiry of the Time for Completion of the Works, or (ii) the current index or price, whichever is more favorable to the Procuring Entity.
- 13.9.8 The weightings (coefficients) for each of the factors of cost stated in the table(s) of adjustment data shall only be adjusted if they have been rendered unreasonable, unbalanced or in applicable, as a result of Variations.

14. CONTRACT PRICE AND PAYMENT

14.1 The Contract Price

- 14.1.1 Unless otherwise stated in the Special Conditions:
 - a) The value of the payment certificate shall be agreed or determined under Sub-Clause 12.3 [Evaluation] and be subject to adjustments in accordance with the Contract;
 - b) the Contractor shall pay all taxes, duties and fees required to be paid by him under the Contract, and the Contract Price shall not be adjusted for any of these costs except as stated in Sub-Clause 13.7 [Adjustments for Changes in Legislation];
 - c) any quantities which may be set out in the Bill of Quantities or other Schedule are estimated quantities

and are not to be taken as the actual and correct quantities:

- i) of the Works which the Contractor is required to execute, or
- ii) for the purposes of Clause 12 [Measurement and Evaluation]; and
- d) the Contractor shall submit to the Engineer, within 30 days after the Commencement Date, a proposed breakdown of each lump sum price in the Schedules. The Architect may take account of the break down when preparing Payment Certificates but shall not be bound by it.
- Notwithstanding the provisions of subparagraph (b), Contractor's Equipment, including essential spare parts there for, imported by the Contractor for the sole purpose of executing the Contract shall not be exempt from the payment of import duties and taxes upon importation.

14.2 Advance Payment

- The Procuring Entity shall make an advance payment, as an interest-free loan for mobilization and cashflow support, when the Contractor submits a guarantee in accordance with this Clause. The total advance payment, the number and timing of installments (if more than one), and the applicable currencies and proportions, shall be as stated in the **Special Conditions of Contract.**
- Unless and until the Procuring Entity receives this guarantee, or if the total advance payment is not stated in the Special Conditions of Contract, this Sub-Clause shall not apply.
- The Architect shall deliver to the Procuring Entity and to the Contractor an Interim Payment Certificate for the advance payment or its first installment after receiving a Statement (under Sub-Clause 14.3 [Application for Interim Payment Certificates]) and after the Procuring Entity receives (i) the Performance Security in accordance with Sub-Clause 4.2 [Performance Security] and (ii) a guarantee in amounts and currencies equal to the advance payment. This guarantee shall be issued by a reputable bank or financial institutions elected by the Contractor and shall be in the form annexed to the Special Conditions or in another form approved by the Procuring Entity.
- The Contractor shall ensure that the guarantee is valid and enforceable until the advance payment has been repaid, but its amount shall be progressively reduced by the amount repaid by the Contractor as indicated in the Payment Certificates. If the terms of the guarantee specify its expiry date, and the advance payment has not been repaid by the date 30 days prior to the expiry date, the Contractor shall extend the validity of the guarantee until the advance payment has been repaid.
- Unless stated otherwise in **the Special Conditions of Contract**, the advance payment shall be repaid through percentage deductions from the interim payments determined by the Architect in accordance with Sub-Clause 14.6 [Issue of Interim Payment Certificates], as follows:
 - a) Deductions shall commence in the next interim Payment Certificate following that in which the total of all certified interim payments (excluding the advance payment and deductions and repayments of retention) exceeds 30 percent (30%) of the Accepted Contract Amount less Provisional Sums; and
 - b) deductions shall be made at the amortization rate stated in the **Special Conditions of Contract** of the amount of each Interim Payment Certificate (excluding the advance payment and deductions for its repayments as well as deductions for retention money) in the currencies and proportions of the advance payment until such time as the advance payment has been repaid; provided that the advance payment shall be completely repaid prior to the time when 90 percent (90%) of the Accepted Contract Amount less Provisional Sums has been certified for payment.
- 1426 If the advance payment has not been repaid prior to the issue of the Taking-Over Certificate for the Works or prior to termination under Clause 15 [Termination by Procuring Entity], Clause 16 [Suspension and Termination by Contractor] or Clause 19 [Force Majeure] (as the case may be), the whole of the balance then outstanding shall immediately become due and in case of termination under Clause 15 [Termination by Procuring Entity], except for Sub-Clause 14.2.7 [Procuring Entity's Entitlement to Termination for Convenience], payable by the Contractor to the Procuring Entity.

143 Application for Interim Payment Certificates

143.1 The Contractor shall submit a Statement (in number of copies indicated in the Special Conditions of

Contract) to the Architect after the end of each month, in a form approved by the Engineer, showing in detail the amounts to which the Contractor considers itself to be entitled, together with supporting documents which shall include the report on the progress during this month in accordance with Sub-Clause4.21 [Progress Reports].

- 1432 The Statement shall include the following items, as applicable, which shall be expressed in the various currencies in which the Contract Price is payable, in the sequence listed:
 - the estimated contract value of the Works executed and the Contractor's Documents produced up to the end of the month (including Variations but excluding items described in sub-paragraphs (b) to (g) below);
 - any amounts to be added and deducted for changes in legislation and changes in cost, in accordance with Sub-Clause 13.7 [Adjustments for Changes in Legislation] and Sub-Clause 13.8 [Adjustments for Changes in Cost];
 - c) any amount to be deducted for retention, calculated by applying the percentage of retention stated in the Special Conditions of Contract to the total of the above amounts, until the amount so retained by the Procuring Entity reaches the limit of Retention Money (if any) stated in the Special Conditions of Contract;
 - d) any amounts to be added for the advance payment and (if more than one installment) and to be deducted for its repayments in accordance with Sub-Clause 14.2 [Advance Payment];
 - e) any amounts to be added and deducted for Plant and Materials in accordance with Sub-Clause 14.5 [Plant and Materials intended for the Works];
 - f) any other additions or deductions which may have become due under the Contractor otherwise, including those under Clause 20 [Claims, Disputes and Arbitration]; and
 - g) the deduction of amounts certified in all previous Payment Certificates.

14.4 Schedule of Payments

- 14.4.1 If the Contract includes a schedule of payments specifying the installments in which the Contract Price will be paid, then unless otherwise stated in this schedule:
 - a) The installments quoted in this schedule of payments shall be the estimated contract values for the purposes of sub-paragraph (a) of Sub-Clause 14.3 [Application for Interim Payment Certificates];
 - b) Sub-Clause 14.5 [Plant and Materials intended for the Works] shall not apply; and
 - c) If these installments are not defined by reference to the actual progress achieved in executing the Works, and if actual progress is found to be less or more than that on which this schedule of payments was based, then the Architect may proceed in accordance with Sub-Clause 3.5 [Determinations] to agree or determine revised installments, which shall take account of the extent to which progress is less or more than that on which the installments were previously based.
- 14.42 If the Contract does not include a schedule of payments, the Contractor shall submit non-binding estimates of the payments which he expects to become due during each quarterly period. The first estimate shall be submitted within 42 days after the Commencement Date. Revised estimates shall be submitted at quarterly intervals, until the Taking-Over Certificate has been issued for the Works.

145 Plant and Materials intended for the Works

- 145.1 If this Sub-Clause applies, Interim Payment Certificates shall include, under sub-paragraph (e) of Sub-Clause 14.3, (i) an amount for Plant and Materials which have been sent to the Site for incorporation in the Permanent Works, and (ii) a reduction when the contract value of such Plant and Materials is included as part of the Permanent Works under sub-paragraph (a) of Sub-Clause 14.3 [Application for Interim Payment Certificates].
- If the lists referred to in sub-paragraphs (b)(i) or (c)(i) below are not included in the Schedules, this Sub-Clause shall not apply.

- 1453 The Architect shall determine and certify each addition if the following conditions are satisfied:
 - a) The Contractor has:
 - i) kept satisfactory records (including the orders, receipts, Costs and use of Plant and Materials) which are available for inspection, and
 - (ii) submitted statement of the Cost of acquiring and delivering the Plant and Materials to the Site, supported by satisfactory evidence;

and either:

- b) the relevant Plant and Materials:
 - i) are those listed in the Schedules for payment when shipped,
 - ii) have been shipped to Kenya, enroute to the Site, in accordance with the Contract; and
 - are described in a clean shipped bill of lading or other evidence of shipment, which has been submitted to the Architect together with evidence of payment of freight and insurance, any other documents reasonably required, and a bank guarantee in a form and issued by an entity approved by the Procuring Entity in amounts and currencies equal to the amount due under this Sub-Clause: this guarantee may be in a similar form to the form referred to in Sub-Clause14.2 [Advance Payment] and shall be valid until the Plant and Materials are properly stored on Site and protected against loss, damage or deterioration; or
- c) the relevant Plant and Materials:
 - i) are those listed in the Schedules for payment when delivered to the Site, and
 - ii) have been delivered to and are properly stored on the Site, are protected against loss, damage or deterioration and appear to be in accordance with the Contract.
- 145.4 The additional amount to be certified shall be the equivalent of eighty percent (80%) of the Architect determination of the cost of the Plant and Materials (including delivery to Site), taking account of the documents mentioned in this Sub-Clause and of the contract value of the Plant and Materials.
- 1455 The currencies for this additional amount shall be the same as those in which payment will become due when the contract value is included under sub-paragraph (a) of Sub-Clause 14.3 [Application for Interim Payment Certificates]. At that time, the Payment Certificate shall include the applicable reduction which shall be equivalent to, and in the same currencies and proportions as, this additional amount for the relevant Plant and Materials.

14.6 Issue of Interim Payment Certificates

- 14.6.1 No amount will be certified or paid until the Procuring Entity has received and approved the Performance Security. Thereafter, the Architect shall, within 30 days after receiving a Statement and supporting documents, deliver to the Procuring Entity and to the Contractor an Interim Payment Certificate which shall state the amount which the Architect fairly determines to be due, with all supporting particulars for any reduction or withholding made by the Architect on the Statement if any.
- However, prior to issuing the Taking-Over Certificate for the Works, the Architect shall not be bound to issue an Interim Payment Certificate in an amount which would (after retention and other deductions) be less than the minimum amount of Interim Payment Certificates (if any) stated in the Special Conditions of Contract. In this event, the Architect shall give notice to the Contractor accordingly.
- 1463 An Interim Payment Certificate shall not be withheld for any other reason, although:
 - if anything supplied or work done by the Contractor is not in accordance with the Contract, the cost
 of rectification or replacement may be withheld until rectification or replacement has been completed;
 and/or
 - b) if the Contractor was or is failing to perform any work or obligation in accordance with the Contract, and had been so notified by the Engineer, the value of this work or obligation may be withheld until the work or obligation has been performed.
- 4.6.4 The Architect may in any Payment Certificate make any correction or modification that should properly be made to any previous Payment Certificate. A Payment Certificate shall not be deemed to indicate the

Architect acceptance, approval, consent or satisfaction.

14.7 Payment

- 14.7.1 The Procuring Entity shall pay to the Contractor:
 - a) The advance payment shall be paid within 60 days after signing of the contract by both parties or within 60 days after receiving the documents in accordance with Sub-Clause 4.2 [Performance Security] and Sub-Clause 14.2 [Advance Payment], whichever is later;
 - b) The amount certified in each Interim Payment Certificate within 60 days after the Architect Issues Interim Payment Certificate; and
 - c) the amount certified in the Final Payment Certificate within 60 days after the Procuring Entity Issues Interim Payment Certificate; or after determination of any disputed amount shown in the Final Statement in accordance with Sub-Clause 16.2 [Termination by Contractor].
- Payment of the amount due in each currency shall be made into the bank account, nominated by the Contractor, in the payment country (forth is currency) specified in the Contract.

148 Delayed Payment

- If the Contractor does not receive payment in accordance with Sub-Clause 14.7 [Payment], the Contractor shall be entitled to receive financing charges (simple interest) monthly on the amount unpaid during the period of delay. This period shall be deemed to commence on the date for payment specified in Sub-Clause 14.7 [Payment], irrespective (in the case of its sub-paragraph (b) of the date on which any Interim Payment Certificate is issued.
- 14.82 These financing charges shall be calculated at the annual rate of three percentage points above the mean rate of the Central Bank in Kenya of the currency of payment, or if not available, the interbank offered rate, and shall be paid in such currency.
- The Contractor shall be entitled to this payment without formal notice and certification, and without prejudice to any other right or remedy.

149 Payment of Retention Money

- When the Taking-Over Certificate has been issued for the Works, the first half of the Retention Money shall be certified by the Architect for payment to the Contractor. If a Taking-Over Certificate is issued for a Section or part of the Works, a proportion of the Retention Money shall be certified and paid. This proportion shall behalf (50%) of the proportion calculated by dividing the estimated contract value of the Section or part, by the estimated final Contract Price.
- Promptly after the latest of the expiry dates of the Defects Liability Periods, the outstanding balance of the Retention Money shall be certified by the Architect for payment to the Contractor. If a Taking-Over Certificate was issued for a Section, a proportion of the second half of the Retention Money shall be certified and paid promptly after the expiry date of the Defects Notification Period for the Section. This proportion shall behalf (50%) of the proportion calculated by dividing the estimated contract value of the Section by the estimated final Contract Price.
- 1493 However, if any work remains to be executed under Clause 11 [Defects Liability], the Architects hall be entitled to withhold certification of the estimated cost of this work until it has been executed.
- When calculating these proportions, no account shall be taken of any adjustments under Sub-Clause 13.7 [Adjustments for Changes in Legislation] and Sub-Clause 13.8 [Adjustments for Changes in Cost].
- 1495 Unless otherwise stated in the Special Conditions, when the Taking-Over Certificate has been issued for the Works and the first half of the Retention Money has been certified for payment by the Engineer, the Contractor shall be entitled to substitute a Retention Money Security guarantee, in the form annexed to the Special Conditions or in another form approved by the Procuring Entity and issued by a reputable bank or financial institution selected by the Contractor, for the second half of the Retention Money.

149.6 The Procuring Entity shall return the Retention Money Security guarantee to the Contractor within 14 days after receiving a copy of the Completion Certificate.

14.10 Statement at Completion

- 14.10.1 Within 84 days after receiving the Taking-Over Certificate for the Works, the Contractor shall submit to the Architect three copies of a Statement at completion with supporting documents, in accordance with Sub- Clause 14.3 [Application for Interim Payment Certificates], showing:
 - a) the value of all work done in accordance with the Contract up to the date stated in the Taking-Over Certificate for the Works,
 - b) any further sums which the Contractor considers to be due, and
 - c) an estimate of any other amounts which the Contractor considers will become due to him under the Contract. Estimated amounts shall be shown separately in this Statement at completion.
- 14.102 The Architect shall then certify in accordance with Sub-Clause 14.6 [Issue of Interim Payment Certificates].

14.11 Application for Final Payment Certificate

- 14.11.1 Within 60 days after receiving the Completion Certificate, the Contractor shall submit, to the Engineer, six copies of a draft final statement with supporting documents showing in detail in a form approved by the Engineer:
 - a) The value of all work done in accordance with the Contract, and
 - b) Any further sums which the Contractor considers to be due to him under the Contractor otherwise.
- 14.112 If the Engineer disagrees with or cannot verify any part of the draft final statement, the Contractor shall submit such further information as the Architect may reasonably require within 30 days from receipt of said draft and shall make such changes in the draft as may be agreed between them. The Contractor shall then prepare and submit to the Architect the final statement as agreed. This agreed statement is referred to in these Conditions as the "Final Statement".
- 14.113 However, if, following discussions between the Architect and the Contractor and any changes to the draft final statement which are agreed, it becomes evident that a dispute exists, the Architect shall deliver to the Procuring Entity (with a copy to the Contractor) an Interim Payment Certificate for the agreed parts of the draft final statement. Thereafter, if the dispute is finally resolved under Sub-Clause 20.4 [Obtaining Dispute Board's Decision] or Sub-Clause 20.5 [Amicable Settlement], the Contractor shall then prepare and submit to the Procuring Entity (with a copy to the Engineer) a Final Statement.

14.12 Discharge

When submitting the Final Statement, the Contractor shall submit a discharge which confirms that the total of the Final Statement represents full and final settlement of all moneys due to the Contractor under or in connection with the Contract. This discharge may state that it becomes effective when the Contractor has received the Performance Security and the outstanding balance of this total, in which event the discharge shall be effective on such date.

14.13 Issue of Final Payment Certificate

- 14.13.1 Within 30days after receiving the Final Statement and discharge in accordance with Sub-Clause 14.11 [Application for Final Payment Certificate] and Sub-Clause 14.12 [Discharge], the Architect shall deliver, to the Procuring Entity and to the Contractor, the Final Payment Certificate which shall state:
 - a) The amount which he fairly determines is finally due, and
 - b) After giving credit to the Procuring Entity for all amounts previously paid by the Procuring Entity and for all sums to which the Procuring Entity is entitled, the balance (if any) due from the Procuring Entity to the Contractor or from the Contractor to the Procuring Entity, as the case may be.
- 14.132 If the Contractor has not applied for a Final Payment Certificate in accordance with Sub-Clause 14.11 [Application for Final Payment Certificate] and Sub-Clause 14.12 [Discharge], the Architect shall request the Contractor to do so. If the Contractor fails to submit an application within a period of 30 days, the

14.14 Cessation of Procuring Entity's Liability

- 14.14.1 The Procuring Entity shall not be liable to the Contractor for any matter or thing under or in connection with the Contract or execution of the Works, except to the extent that the Contractor shall have included an amount expressly for it:
 - a) in the Final Statement and also,
 - b) (except for matters or things arising after the issue of the Taking-Over Certificate for the Works) in the Statement at completion described in Sub-Clause 14.10 [Statement at Completion].
- 14.14.2 However, this Sub-Clause shall not limit the Procuring Entity's liability under his indemnification obligations, or the Procuring Entity's liability in any case of fraud, deliberate default or reckless misconduct by the Procuring Entity.

14.15 Currencies of Payment

The Contract Price shall be paid in the currency or currencies named in the Schedule of Payment Currencies. If more than one currency is so named, payments shall be made as follows:

- a) If the Accepted Contract Amount was expressed in Local Currency only:
 - i) the proportions or amounts of the Local and Foreign Currencies, and the fixed rates of exchange to be used for calculating the payments, shall be as stated in the Schedule of Payment Currencies, except as otherwise agreed by both Parties;
 - ii) payments and deductions under Sub-Clause 13.5 [Provisional Sums] and Sub-Clause 13.7 [Adjustments for Changes in Legislation] shall be made in the applicable currencies and proportions; and
 - iii) other payments and deductions under sub-paragraphs (a) to (d) of Sub-Clause 14.3 [Application for Interim Payment Certificates] shall be made in the currencies and proportions specified in sub-paragraph (a) (i) above;
- b) payment of the damages specified in the Special Conditions of Contract, shall be made in the currencies and proportions specified in the Schedule of Payment Currencies;
- c) other payments to the Procuring Entity by the Contractor shall be made in the currency in which the sum was expended by the Procuring Entity, or in such currency as may be agreed by both Parties;
- d) if any amount payable by the Contractor to the Procuring Entity in a particular currency exceeds the sum payable by the Procuring Entity to the Contractor in that currency, the Procuring Entity may recover the balance of this amount from the sums otherwise payable to the Contractor in other currencies; and
- e) if no rates of exchange are stated in the Schedule of Payment Currencies, they shall be those prevailing on the Base Date and determined by the Central Bank of Kenya.

15. TERMINATION BY PROCURING ENTITY

15.1 Notice to correct any defects or failures

If the Contractor fails to carry out any obligation under the Contract, the Architect may by notice require the Contractor to make good the failure and to remedy it within 30 days.

15.2 Termination by Procuring Entity

- 1521 The Procuring Entity shall be entitled to terminate the Contract if the Contractor breaches the contract based on following circumstances which shall include but not limited to:
 - a) fails to comply with Sub-Clause 4.2 [Performance Security] or with a notice under Sub-Clause 15.1 [Notice to Correct],
 - b) abandons the Works or otherwise plainly demonstrates the intention not to continue performance of his obligations under the Contract,

- c) without reasonable excuse fails:
 - to proceed with the Works in accordance with Clause 8 [Commencement, Delays and Suspension], or
 - ii) to comply with a notice issued under Sub-Clause 7.5 [Rejection] or Sub-Clause 7.6 [Remedial Work], within 30 days after receiving it,
- d) subcontracts the major part or whole of the Works or assigns the Contract without the consent of the Procuring Entity,
- e) becomes bankrupt or insolvent, goes into liquidation, has a receiving or administration order made against him, compounds with his creditors, or carries on business under a receiver, trustee or manager for the benefit of his creditors, or if any act is done or event occurs which (under applicable Laws) has a similar effect to any of these acts or events, or
- f) gives or offers to give (directly or indirectly) to any person any bribe, gift, gratuity, commission or other thing of value, as an induce mentor reward:
- i) for doing or for bearing to do any action in relation to the Contract, or
- ii) for showing or for bearing to show favor or disfavor to any person in relation to the Contract, or
- iii) if any of the Contractor's Personnel, agents or Subcontractors gives or offers to give (directly or indirectly) to any person any such induce mentor reward as is described in this sub-paragraph (f). However, lawful inducements and rewards to Contractor's Personnel shall not entitle termination, or
- g) If the contract or repeatedly fails to remedy delivers defective work,
- h) based on reasonable evidence, has engaged in Fraud and Corruption as defined in paragraph 2.2 of the Appendix B to these General Conditions, in competing for or in executing the Contract.
- In any of these events or circumstances, the Procuring Entity may, upon giving 14 days' notice to the Contractor, terminate the Contract and expel the Contractor from the Site. However, in the case of subparagraph (e) or (f) or (g) or (h), the Procuring Entity may by notice terminate the Contract immediately.
- The Procuring Entity's election to terminate the Contract shall not prejudice any other rights of the Procuring Entity, under the Contractor otherwise.
- 1524 The Contractor shall then leave the Site and deliver any required Goods, all Contractor's Documents, and other design documents made by or for him, to the Engineer. However, the Contractor shall use his best efforts to comply immediately with any reasonable instructions included in the notice (i) for the assignment of any subcontract, and (ii) for the protection of life or property or for the safety of the Works.
- After termination, the Procuring Entity may complete the Works and/ or arrange for any other entities to do so. The Procuring Entity and these entities may then use any Goods, Contractor's Documents and other design documents made by or on behalf of the Contractor.
- 1526 The Procuring Entity shall then give notice that the Contractor's Equipment and Temporary Works will be released to the Contractor at or near the Site. The Contractor shall promptly arrange their removal, at the risk and cost of the Contractor. However, if by this time the Contractor has failed to make a payment due to the Procuring Entity, these items may be sold by the Procuring Entity in order to recover this payment. Any balance of the proceeds shall then be paid to the Contractor.

153 Valuation at Date of Termination

As soon as practicable after a notice of termination under Sub-Clause 15.2 [Termination by Procuring Entity] has taken effect, the Architect shall proceed in accordance with Sub-Clause 3.5 [Determinations] to agree or determine the value of the Works, Goods and Contractor's Documents, and any other sums due to the Contractor for work executed in accordance with the Contract.

15.4 Payment after Termination

After a notice of termination under Sub-Clause 15.2 [Termination by Procuring Entity] has taken effect, the Procuring Entity may:

- a) Proceed in accordance with Sub-Clause 2.5 [Procuring Entity's Claims],
- b) withhold further payments to the Contractor until the costs of execution, completion and remedying of any defects, damages for delay in completion (if any), and all other costs incurred by the Procuring Entity, have been established, and/ or

c) recover from the Contractor any losses and damages incurred by the Procuring Entity and any extra costs of completing the Works, after allowing for any sum due to the Contractor under Sub-Clause 15.3 [Valuation at Date of Termination]. After recovering any such losses, damages and extra costs, the Procuring Entity shall pay any balance to the Contractor.

155 Procuring Entity's Entitlement to Termination for Convenience

The Procuring Entity shall be entitled to terminate the Contract, at any time at the Procuring Entity's convenience, by giving notice of such termination to the Contractor. The termination shall take effect 30 days after the later of the dates on which the Contractor receives this notice or the Procuring Entity returns the Performance Security. The Procuring Entity shall not terminate the Contract under this Sub-Clause in order to execute the Works itself or to arrange for the Works to be executed by another contractor or to avoid a termination of the Contract by the Contractor under Clause 16.2 [Termination by Contractor]. After this termination, the Contractor shall proceed in accordance with Sub-Clause 16.3 [Cessation of Work and Removal of Contractor's Equipment] and shall be paid in accordance with Sub-Clause 16.4 [Payment on Termination].

15.6 Fraud and Corruption

The Contractor shall ensure compliance with the Kenya Government's Anti-Corruption Laws and its prevailing sanctions.

15.7 Corrupt gifts and payments of commission

- 15.7.1 The Contractor shall not;
 - a) Offer or give or agree to give to any person in the service of the Procuring Entity any gift or consideration of any kind as an inducement or reward for doing or for bearing to door for having done or for borne to do any act in relation to the obtaining or execution of this or any other Contract for the Procuring Entity or for showing or for bearing to show favor or disfavor to any person in relation to this or any other contract for the Procuring Entity.
 - b) Enter into this or any other contract with the Procuring Entity in connection with which commission has been paid or agreed to be paid by him or on his behalf or to his knowledge, unless before the Contract is made particulars of any such commission and of the terms and conditions of any agreement for the payment there of have been disclosed in writing to the Procuring Entity.
- 15.72 Any breach of this Condition by the Contractor or by anyone employed by him or acting on his behalf (whether with or without the knowledge of the Contractor) shall be an offence under the provisions of the Public Procurement and Asset Disposal Act (2015) and the Anti-Corruption and Economic Crimes Act (2003) of the Laws of Kenya.

16. SUSPENSION AND TERMINATION BY CONTRACTOR

16.1 Contractor's Entitlement to Suspend Work

- 16.1 If the Architect fails to certify in accordance with Sub-Clause 14.6 [Issue of Interim Payment Certificates] or Sub-Clause 14.7 [Payment], or not receiving instructions that would enable the contractor to proceed with the works in accordance with the program, the Contractor may, after giving not less than 30 days' notice to the Procuring Entity, suspend work (or reduce the rate of work) unless and until the Contractor has received the Payment Certificate, reasonable evidence or payment, as the case may be and as described in the notice.
- 16.12 The Contractor's action shall not prejudice his entitlements to financing charges under Sub-Clause 14.8 [Delayed Payment] and to termination under Sub-Clause 16.2 [Termination by Contractor].
- 16.13 If the Contractor subsequently receives such Payment Certificate, evidence or payment (as described in the relevant Sub-Clause and in the above notice) before giving a notice of termination, the Contractor shall resume normal working as soon as is reasonably practicable.
- 16.14 If the Contractor suffers delay and/or incurs Cost as a result of suspending work (or reducing the rate of work) in accordance with this Sub-Clause, the Contractor shall give notice to the Architect and shall be entitled subject to Sub-Clause 20.1 [Contractor's Claims] to:

- a) an extension of time for any such delay, if completion is or will be delayed, under Sub-Clause 8.4 [Extension of Time for Completion], and
- b) payment of any such Cost-plus profit, which shall be included in the Contract Price.
- After receiving this notice, the Architect shall proceed in accordance with Sub-Clause 3.5 [Determinations] to agree or determine these matters.

163 Termination by Contractor

- 163.1 The Contractor shall be entitled to terminate the Contract if:
 - a) the Architect fails, within 60 days after receiving a Statement and supporting documents, to issue the relevant Payment Certificate,
 - b) the Contractor does not receive the amount due under an Interim Payment Certificate within 90 days after the expiry of the time stated in Sub-Clause1 4.7 [Payment] within which payment is to be made (except for deductions in accordance with Sub-Clause 2.5 [Procuring Entity's Claims]),
 - c) the Procuring Entity substantially fails to perform his obligations under the Contract in such manner as to materially and adversely affect the economic balance of the Contract and/or the ability of the Contractor to perform the Contract,
 - d) a prolonged suspension affects the whole of the Works as described in Sub-Clause 8.11 [Prolonged Suspension], or
 - e) the Procuring Entity becomes bankrupt or insolvent, goes into liquidation, has a receiving or administration order made against him, compounds with his creditors, or carries on business under a receiver, trustee or manager for the benefit of his creditors, or if any act is done or event occurs which (under applicable Laws) has a similar effect to any of these acts or events.
 - f) the Contractor does not receive the Architect instruction recording the agreement of both Parties on the fulfilment of the conditions for the Commencement of Works under Sub-Clause 8.1 [Commencement of Works].
- In any of these events or circumstances, the Contractor may, upon giving 14 days' notice to the Procuring Entity, terminate the Contract. However, in the case of sub-paragraph (f) or (g), the Contractor may by notice terminate the Contract immediately.
- 1633 The Contractor's election to terminate the Contract shall not prejudice any other rights of the Contractor, under the Contractor otherwise.

164 Cessation of Work and Removal of Contractor's Equipment

After a notice of termination under Sub-Clause 15.5 [Procuring Entity's Entitlement to Termination for Convenience], Sub-Clause 16.2 [Termination by Contractor] or Sub-Clause 19.6 [Optional Termination, Payment and Release] has taken effect, the Contractor shall promptly:

- a) cease all further work, except for such work as may have been instructed by the Architect for the protection of life or property or for the safety of the Works,
- b) hand over Contractor's Documents, Plant, Materials and other work, for which the Contractor has received payment, and
- c) remove all other Goods from the Site, except as necessary for safety, and leave the Site.

165 Payment on Termination

After a notice of termination under Sub-Clause 16.2 [Termination by Contractor] has taken effect, the Procuring Entity shall promptly:

- a) Return the Performance Security to the Contractor,
- b) pay the Contractor in accordance with Sub-Clause 19.6 [Optional Termination, Payment and Release], and
- c) pay to the Contractor the amount of any loss or damage sustained by the Contractor as a result of this termination.

17. RISK AND RESPONSIBILITY

17.1 Indemnities

- 17.1.1 The Contractor shall indemnify and hold harmless the Procuring Entity, the Procuring Entity's Personnel, and their respective agents, against and from all claims, damages, losses and expenses (including legal fees and expenses) in respect of:
 - a) Bodily injury, sickness, disease or death, of any person what so ever arising out of or in the course of or by reason of the Contractor's design (if any), the execution and completion of the Works and the remedying of any defects, unless attributable to any negligence, willful actor breach of the Contract by the Procuring Entity, the Procuring Entity's Personnel, or any of their respective agents, and
 - b) damage to or loss of any property, real or personal (other than the Works), to the extent that such damage or loss arises out of or in the course of or by reason of the Contractor's design (if any), the execution and completion of the Works and the remedying of any defects, unless and to the extent that any such damage or loss is attributable to any negligence, willful act or breach of the Contract by the Procuring Entity, the Procuring Entity's Personnel, their respective agents, or anyone directly or indirectly employed by any of them.
- 17.12 The Procuring Entity shall indemnify and hold harmless the Contractor, the Contractor's Personnel, and their respective agents, against and from all claims, damages, losses and expenses (including legal fees and expenses) in respect of (1) bodily injury, sickness, disease or death, which is attributable to any negligence, willful act or breach of the Contract by the Procuring Entity, the Procuring Entity's Personnel, or any of their respective agents, and (2) the matters for which liability may be excluded from insurance cover, as described in sub-paragraphs (d)(i), (ii) and (iii) of Sub-Clause 18.3 [Insurance Against Injury to Persons and Damage to Property], unless and to the extent that any such damage or loss is attributable to any negligence, willful actor breach of the Contract by the contractor, the contractor's Personnel, their respective agents, or anyone directly or indirectly employed by any of them.

17.2 Contractor's Care of the Works

- The Contractor shall take full responsibility for the care of the Works and Goods from the Commencement Date until the Taking-Over Certificate is issued (or is deemed to be issued under Sub-Clause 10.1 [Taking Over of the Works and Sections]) for the Works, when responsibility for the care of the Works shall pass to the Procuring Entity. If a Taking-Over Certificate is issued (or is so deemed to be issued) for any Section or part of the Works, responsibility for the care of the Section or part shall then pass to the Procuring Entity.
- After responsibility has accordingly passed to the Procuring Entity, the Contractor shall take responsibility for the care of any work which is outstanding on the date stated in a Taking-Over Certificate, until this outstanding work has been completed.
- If any loss or damage happens to the Works, Goods or Contractor's Documents during the period when the Contractor is responsible for their care, from any cause not listed in Sub-Clause 17.3 [Procuring Entity's Risks], the Contractor shall rectify the loss or damage at the Contractor's risk and cost, so that the Works, Goods and Contractor's Documents conform with the Contract.
- The Contractor shall be liable for any loss or damage caused by any actions performed by the Contractor after a Taking-Over Certificate has been issued. The Contractor shall also be liable for any loss or damage which occurs after a Taking-Over Certificate has been issued and which arose from a previous event for which the Contractor was liable.

17.3 Procuring Entity's Risks

The risks referred to in Sub-Clause 17.4 [Consequences of Procuring Entity's Risks] below, in so far as they directly affect the execution of the Works in Kenya, are:

- a) War hostilities (whether war be declared or not),
- b) rebellion, riot, commotion or disorder, terrorism, sabotage by persons other than the Contractor's Personnel.
- c) explosive materials, ionizing gradiation or contamination by radio-activity, except as may be attributable to the Contractor's use of such explosives, radiation or radio-activity,
- d) pressure waves caused by aircraft or other aerial devices traveling at sonic or supersonic speeds,

- use or occupation by the Procuring Entity of any part of the Permanent Works, except as may be specified in the Contract,
- f) design of any part of the Works by the Procuring Entity's Personnel or by others for whom the Procuring Entity is responsible, and
- g) any operation of the forces of nature which is Unforeseeable or against which an experienced contractor could not reasonably have been expected to have taken adequate preventive precautions.

17.4 Consequences of Procuring Entity's Risks

- 17.4.1 If and to the extent that any of the risks listed in Sub-Clause 17.3 above results in loss or damage to the Works, Goods or Contractor's Documents, the Contractor shall promptly give notice to the Architect and shall rectify this loss or damage to the extent required by the Engineer.
- 17.42 If the Contractor suffers delay and/ or incurs Cost from rectifying this loss or damage, the Contractor shall give a further notice to the Architect and shall be entitled subject to Sub-Clause 20.1 [Contractor's Claims] to:
- (a) An extension of time for any such delay, if completion is or will be delayed, under Sub-Clause 8.4 [Extension of Time for Completion], and
- (b) Payment of any such Cost, which shall be included in the Contract Price. In the case of sub-paragraphs (e)and
 - (g) of Sub-Clause 17.3 [Procuring Entity's Risks], Accrued Costs shall be payable.
- 17.43 After receiving this further notice, the Architect shall proceed in accordance with Sub-Clause 3.5 [Determinations] to agree or determine these matters.

17.5 Intellectual and Industrial Property Rights

- In this Sub-Clause, "infringement" shall refer to an infringement (or alleged infringement) of any patent, registered design, copyright, trade mark, trade name, trade secret or other intellectual or industrial property right relating to the Works; and "claim" shall refer to a claim (or proceedings pursuing a claim) alleging an infringement.
- Whenever a Party does not give notice to the other Party of any claim within 30 days of receiving the claim, the first Party shall be deemed to have waived any right to indemnity under this Sub-Clause.
- The Procuring Entity shall indemnify and hold the Contractor harmless against and from any claim alleging an infringement which is or was:
 - a) An un avoidable result of the Contractor's compliance with the Contract, or
 - b) A result of any Works being used by the Procuring Entity:
 - i) for a purpose other than that indicated by, or reasonably to be inferred from, the Contract, or
 - ii) in conjunction with anything not supplied by the Contractor, unless such use was disclosed to the Contractor prior to the Base Date or is stated in the Contract.
- 175.4 The Contractor shall indemnify and hold the Procuring Entity harmless again stand from any other claim which arises out of or in relation to (i) the manufacture, use, sale or import of any Goods, or (ii) any design for which the Contractor is responsible.
- 1755 If a Party is entitled to be indemnified under this Sub-Clause, the indemnifying Party may (at its cost) conduct negotiations for the settlement of the claim, and any litigation or arbitration which may arise from it. The other Party shall, at the request and cost of the indemnifying Party, assist in contesting the claim. This other Party (and its Personnel) shall not make any admission which might be prejudicial to the indemnifying Party, unless the indemnifying Party failed to take over the conduct of any negotiations, litigation or arbitration upon being requested to do so by such other Party.
- For operation and maintenance of any plant or equipment installed, the contractor shall grant a non-exclusive and non-transferable license to the Procuring Entity under the patent, utility models, or other intellectual rights owned by the contractor or a third party from whom the contract or has received the rights to grant sub-licenses and shall also grant to the Procuring Entity a non-exclusive and non-transferable rights (without the rights to sub-license) to use the knowhow and other technical information disclosed to the contract or under the contract. Nothing contained here-in shall be construed as transferring ownership of any patent, utility model, trademark, design, copy right, know-how or other intellectual rights from the contractor or any other third party to the Procuring Entity.

17.6 Limitation of Liability

- Neither Party shall be liable to the other Party for loss of use of anyW orks, loss of profit, loss of any contractor for any in director consequential loss or damage which may be suffered by the other Party in connection with the Contract, other than as specifically provided in Sub-Clause 8.7 [Delay Damages]; Sub-Clause 11.2 [Cost of Remedying Defects]; Sub-Clause 15.4 [Payment after Termination]; Sub-Clause 16.4 [Payment on Termination]; Sub-Clause 17.1 [Indemnities]; Sub-Clause 17.4(b) [Consequences of Procuring Entity's Risks] and Sub-Clause 17.5 [Intellectual and Industrial Property Rights].
- The total liability of the Contractor to the Procuring Entity, under or in connection with the Contract other than under Sub-Clause 4.19 [Electricity, Water and Gas], Sub-Clause 4.20 [Procuring Entity's Equipment and Free- Issue Materials], Sub-Clause 17.1 [Indemnities] and Sub-Clause 17.5 [Intellectual and Industrial Property Rights], shall not exceed the sum resulting from the application of a multiplier (less or greater than one) to the Accepted Contract Amount, as stated in **the Special Conditions of Contract**, or (if such multiplier or other sum is not so stated) the Accepted Contract Amount.
- 17.63 This Sub-Clause shall not limit liability in any case of fraud, deliberate default or reckless misconduct by the defaulting Party.

17.7 Use of Procuring Entity's Accommodation/Facilities

- 17.1. The Contractor shall take full responsibility for the care of the Procuring Entity provided accommodation and facilities, if any, as detailed in the Specification, from the respective dates of hand-over to the Contractor until cessation of occupation (where hand-over or cessation of occupation may take place after the date stated in the Taking-Over Certificate for the Works).
- 17.72 If any loss or damage happens to any of the above items while the Contractor is responsible for their care arising from any cause whatsoever other than those for which the Procuring Entity is liable, the Contractor shall, at his own cost, rectify the loss or damage to the satisfaction of the Engineer.

18. INSURANCE

18.1 General Requirements for Insurances

- 18.1.1 In this Clause, "insuring Party" means, for each type of insurance, the Party responsible for effecting and maintaining the insurance specified in the relevant Sub-Clause.
- 18.12 Wherever the Contractor is the insuring Party, each insurance shall be effected with insurers and in terms approved by the Procuring Entity. These terms shall be consistent with any terms agreed by both Parties before the date of the Letter of Acceptance. This agreement of terms shall take precedence over the provisions of this Clause.
- 18.13 Wherever the Procuring Entity is the insuring Party, each insurance shall be effected with insurers and in terms acceptable to the Contractor. These terms shall be consistent with any terms agreed by both Parties before the date of the Letter of Acceptance. This agreement of terms shall take precedence over the provisions of this Clause.
- If a policy is required to indemnify joint insured, the cover shall apply separately to each insured as though a separate policy had been issued for each of the joint insured. If a policy indemnifies additional joint insured, namely in addition to the insured specified in this Clause, (i) the Contractor shall act under the policy on behalf of these additional joint insured except that the Procuring Entity shall act for Procuring Entity's Personnel, (ii) additional joint insured shall not be entitled to receive payments directly from the insurer or to have any other direct dealings with the insurer, and (iii) the insuring Party shall require all additional joint insured to comply with the conditions stipulated in the policy.
- 18.15 Each policy insuring against loss or damage shall provide for payments to be made in the currencies required to rectify the loss or damage. Payments received from insurers shall be used for the rectification of the loss or damage.

- 18.1.6 The relevant insuring Party shall, within the respective periods stated in **the Special Conditions of Contract** (calculated from the Commencement Date), submit to the other Party:
 - a) Evidence that the insurances described in this Clause have been affected, and
 - b) copies of the policies for the insurances described in Sub-Clause 18.2 [Insurance for Works and Contractor's Equipment] and Sub-Clause 18.3 [Insurance against Injury to Persons and Damage to Property].
- When each premium is paid, the insuring Party shall submit evidence of payment to the other Party. Whenever evidence or policies are submitted, the insuring Party shall also give notice to the Engineer.
- 18.18 Each Party shall comply with the conditions stipulated in each of the insurance policies. The insuring Party shall keep the insurers informed of any relevant changes to the execution of the Works and ensure that insurance is maintained in accordance with this Clause.
- Neither Party shall make any material alteration to the terms of any insurance without the prior approval of the other Party. If an insurer makes (or at tempts to make) any alteration, the Party first notified by the insurer shall promptly give notice to the other Party.
- 18.1.10 If the insuring Party fails to effect and keep in force any of the insurances it is required to effect and maintain under the Contractor fails to provide satisfactory evidence and copies of policies in accordance with this Sub- Clause, the other Party may (at its option and without prejudice to any other right or remedy) effect insurance for the relevant coverage and pay the premiums due. The insuring Party shall pay the amount of these premiums to the other Party, and the Contract Price shall be adjusted accordingly.
- Nothing in this Clause limits the obligations, liabilities or responsibilities of the Contractor or the Procuring Entity, under the other terms of the Contractor otherwise. Any amounts not insured or not recovered from the insurers shall be borne by the Contractor and/or the Procuring Entity.
- 18.1.12 Procuring Entity in accordance with these obligations, liabilities or responsibilities. However, if the insuring Party fails to effect and keep in force an insurance which is available and which it is required to effect and maintain under the Contract, and the other Party neither approves the omission nor effects insurance for the coverage relevant to this default, any moneys which should have been recoverable under this insurance shall be paid by the insuring Party.
- 18.1.13 Payments by one Party to the other Party shall be subject to Sub-Clause 2.5 [Procuring Entity's Claims] or Sub-Clause 20.1 [Contractor's Claims], as applicable.
- 18.1.14 The Contractor shall be entitled to place all insurance relating to the Contract (including, but not limited to the insurance referred to Clause 18) with insurers from any eligible source country.

182 Insurance for Works and Contractor's Equipment

- The insuring Party shall insure the Works, Plant, Materials and Contractor's Documents for not less than the full reinstatement cost including the costs of demolition, removal of debris and professional fees and profit. This insurance shall be effective from the date by which the evidence is to be submitted under subparagraph (a) of Sub-Clause 18.1 [General Requirements for Insurances], until the date of issue of the Taking-Over Certificate for the Works.
- The insuring Party shall maintain this insurance to provide cover until the date of issue of the Performance Certificate, for loss or damage for which the Contractor is liable arising from a cause occurring prior to the issue of the Taking-Over Certificate, and for loss or damage caused by the Contractor in the course of any other operations (including those under Clause 11 [Defects Liability]).
- 1823 The insuring Party shall insure the Contractor's Equipment for not less than the full replacement value, including delivery to Site. For each item of Contractor's Equipment, the insurance shall be effective while it is being transported to the Site and until it is no longer required as Contractor's Equipment.
- 1824 Unless otherwise stated in the Special Conditions, insurances under this Sub-Clause:
 - a) Shal lbe effected and maintained by the Contractor as insuring Party,

- b) shall be in the joint names of the Parties, who shall be jointly entitled to receive payments from the insurers, payments being held or allocated to the Party actually bearing the costs of rectifying the loss or damage,
- c) shall cover all loss and damage from any cause not listed in Sub-Clause 17.3 [Procuring Entity's Risks],
- d) shall also cover, to the extent specifically required in the tendering documents of the Contract, loss or damage to a part of the Works which is attributable to the use or occupation by the Procuring Entity of another part of the Works, and loss or damage from the risks listed in sub-paragraphs (c), (g) and (h)of Sub-Clause 17.3 [Procuring Entity's Risks], excluding (in each case) risks which are not insurable at commercially reasonable terms, with deductibles per occurrence of not more than the amount stated in the Special Conditions of Contract (if an amount is not so stated, this sub-paragraph (d) shall not apply), and
- e) may however exclude loss of, damage to, and reinstatement of:
 - a part of the Works which is in a defective condition due to a defect in its design, materials or workmanship (but cover shall include any other parts which are lost or damaged as a direct result of this defective condition and not as described in sub-paragraph (ii) below),
 - ii) apart of the Works which is lost or damaged in order to reinstate any other part of the Works if this other part is in a defective condition due to a defect in its design, materials or workmanship,
 - iii) apart of the Works which has been taken over by the Procuring Entity, except to the extent that the Contractor is liable for the loss or damage, and
 - Goods while they are not in Kenya, subject to Sub-Clause 14.5 [Plant and Materials intended for the Works].
- If, more than one year after the Base Date, the cover described in sub-paragraph (d) above ceases to be available at commercially reasonable terms, the Contractor shall (as insuring Party) give notice to the Procuring Entity, with supporting particulars. The Procuring Entity shall then (i) be entitled subject to Sub-Clause 2.5 [Procuring Entity's Claims] to payment of an amount equivalent to such commercially reasonable terms as the Contractor should have expected to have paid for such cover, and (ii) be deemed, unless he obtains the cover at commercially reasonable terms, to have approved the omission under Sub-Clause 18.1 [General Requirements for Insurances].

183 Insurance against Injury to Persons and Damage to Property

- 183.1 The insuring Party shall insure against each Party's liability for any loss, damage, death or bodily injury which may occur to any physical property (except things insured under Sub-Clause 18.2 [Insurance for Works and Contractor's Equipment]) or to any person (except persons insured under Sub-Clause 18.4 [Insurance for Contractor's Personnel]), which may arise out of the Contractor's performance of the Contract and occurring before the issue of the Performance Certificate.
- This insurance shall be for a limit per occurrence of not less than the amount stated in **the Special**Conditions of Contract, with no limit on the number of occurrences. If an amount is not stated in the Special Conditions of Contract, this Sub-Clause shall not apply.
- 1833 Unless otherwise stated in the Special Conditions, the insurances specified in this Sub-Clause:
 - a) Shall be effected and maintained by the Contractor as insuring Party,
 - b) shall be in the joint names of the Parties,
 - shall be extended to cover liability for all loss and damage to the Procuring Entity's property (except things insured under Sub-Clause 18.2) arising out of the Contractor's performance of the Contract, and
 - d) may however exclude liability to the extent that it arises from:
 - i) the Procuring Entity's right to have the Permanent Works executed on, over, under, in or
 - ii) through any land, and to occupy this land for the Permanent Works,
 - iii) damage which is an unavoidable result of the Contractor's obligations to execute the
 - iv) Works and remedy any defects, and
 - v) a cause listed in Sub-Clause 17.3 [Procuring Entity's Risks], except to the extent that cover is available at commercially reasonable terms.

18.4 Insurance for Contractor's Personnel

- 1841 The Contractor shall effect and maintain insurance against liability for claims, damages, losses and expenses (including legal fees and expenses) arising from injury, sickness, disease or death of any person employed by the Contractor or any other of the Contractor's Personnel.
- 1842 The insurance shall cover the Procuring Entity and the Architect against liability for claims, damages, losses and expenses (including legal fees and expenses) arising from injury, sickness, disease or death of any person employed by the Contractor or any other of the Contractor's Personnel, except that this insurance may exclude losses and claims to the extent that they arise from any act or neglect of the Procuring Entity or of the Procuring Entity's Personnel.
- The insurance shall be maintained in full force and effect during the whole time that these personnel are assisting in the execution of the Works. For a Subcontractor's employees, the insurance may be effected by the Subcontractor, but the Contractor shall be responsible for compliance with this Clause.

19. FORCE MAJEURE

19.1 Definition of Force Majeure

- 19.1.1 In this Clause, "Force Majeure" means an exceptional event or circumstance:
 - a) Which is beyond a Party's control,
 - b) Which such Party could not reasonably have provided against before entering into the Contract,
 - c) which, having arisen, such Party could not reasonably have avoided or overcome, and
 - d) which is not substantially attributable to the other Party.
- 19.12 Force Majeure may include, but is not limited to, exceptional events or circumstances of the kind listed below, so long as conditions (a) to (d) above are satisfied:
 - a) war, hostilities (whether war be declared or not), invasion, act of foreign enemies,
 - b) rebellion, terrorism, sabotage by persons other than the Contractor's Personnel, revolution, insurrection, military or usurped power, or civil war,
 - c) riot, commotion, disorder, strike or lockout by persons other than the Contractor's Personnel,
 - munitions of war, explosive materials, ionizing radiation or contamination by radio-activity, except as may be attributable to the Contractor's use of such munitions, explosives, radiation or radioactivity, and
 - e) natural catastrophes such as earthquake, hurricane, typhoon or volcanic activity.

19.2 Notice of Force Majeure

- If a Party is or will be prevented from performing its substantial obligations under the Contract by Force Majeure, then it shall give notice to the other Party of the event or circumstances constituting the Force Majeure and shall specify the obligations, the performance of which is or will be prevented. The notice shall be given within 14 days after the Party became aware, or should have become aware, of the relevant event or circumstance constituting Force Majeure.
- The Party shall, having given notice, be excused performance of its obligations for so long as such Force Majeure prevents it from performing them.
- Notwithstanding any other provision of this Clause, Force Majeure shall not apply to obligations of either Party to make payments to the other Party under the Contract.

19.3 Duty to Minimize Delay

Each Party shall at all times use all reasonable endeavors to minimize any delay in the performance of the Contract as a result of Force Majeure. A Party shall give notice to the other Party when it ceases to be affected by the Force Majeure.

19.4 Consequences of Force Majeure

1941 If the Contractor is prevented from performing his substantial obligations under the Contract by Force Majeure of which notice has been given under Sub-Clause 19.2 [Notice of Force Majeure], and suffers delay and/or incurs Cost by reason of such Force Majeure, the Contractor shall be entitled subject to Sub-Clause 20.1 [Contractor's Claims] to:

- a) an extension of time for any such delay, if completion is or will be delayed, under Sub-Clause 8.4 [Extension of Time for Completion], and
- b) if the event or circumstance is of the kind described in sub-paragraphs (i) to (iv) of Sub-Clause 19.1 [Definition of Force Majeure] and, in sub-paragraphs (ii) to (iv), occurs in Kenya, payment of any such Cost, including the costs of rectifying or replacing the Works and/or Goods damaged or destroyed by Force Majeure, to the extent they are not indemnified through the insurance policy referred to in Sub- Clause 18.2 [Insurance for Works and Contractor's Equipment].
- 19.4.2 After receiving this notice, the Architect shall proceed in accordance with Sub-Clause 3.5 [Determinations] to agree or determine these matters.

19.5 Force Majeure Affecting Subcontractor

If any Subcontractor is entitled under any contract or agreement relating to the Works to relief from force majeure on terms additional to or broader than those specified in this Clause, such additional or broader force majeure events or circumstances shall not excuse the Contractor's non-performance or entitle him to relief under this Clause.

19.6 Optional Termination, Payment and Release

- 1961 If the execution of substantially all the Works in progress is prevented for a continuous period of 84 days by reason of Force Majeure of which notice has been given under Sub-Clause 19.2 [Notice of Force Majeure], or for multiple periods which total more than 140 days due to the same notified Force Majeure, then either Party may give to the other Party a notice of termination of the Contract. In this event, the termination shall take effect 7 days after the notice is given, and the Contractor shall proceed in accordance with Sub-Clause 16.3 [Cessation of Work and Removal of Contractor's Equipment].
- 1962 Upon such termination, the Architect shall determine the value of the work done and issue a Payment Certificate which shall include:
 - a) theamountspayableforanyworkcarriedoutforwhichapriceisstatedintheContract;
 - b) the Cost of Plant and Materials ordered for the Works which have been delivered to the Contractor, or of which the Contractor is liable to accept delivery: this Plant and Materials shall become the property of (and be at the risk of) the Procuring Entity when paid for by the Procuring Entity, and the Contractor shall place the same at the Procuring Entity's disposal;
 - c) other Cost or liabilities which in the circumstances were reasonably and necessarily incurred by the Contractor in the expectation of completing the Works;
 - the Cost of removal of Temporary Works and Contractor's Equipment from the Site and the return of these items to the Contractor's works in his country (or to any other destination at no greater cost);
 and
 - e) the Cost of repatriation of the Contractor's staff and lab or employed wholly in connection with the Works at the date of termination.

19.7 Release from Performance

Notwithstanding any other provision of this Clause, if any event or circumstance outside the control of the Parties (including, but not limited to, Force Majeure) arises which makes it impossible or unlawful for either or both Parties to fulfill its or their contractual obligations or which, under the law governing the Contract, entitles the Parties to be released from further performance of the Contract, then upon notice by either Party to the other Party of such event or circumstance:

- a) The Parties shall be discharged from further performance, without prejudice to the rights of either Party in respect of any previous breach of the Contract, and
- b) The sum payable by the Procuring Entity to the Contractor shall be the same as would have been payable under Sub-Clause 19.6 [Optional Termination, Payment and Release] if the Contract had been terminated under Sub-Clause 19.6.

20. SETTLEMENT OF CLAIMS AND DISPUTES

20.1 Contractor's Claims

- 20.1.1 If the Contractor considers itself to be entitled to any extension of the Time for Completion and/or any additional payment, under any Clause of these Conditions or otherwise in connection with the Contract, the Contractor shall give Notice to the Engineer, describing the event or circumstance giving rise to the claim. The notice shall be given as soon as practicable, and not later than 30 days after the Contractor became aware, or should have become aware, of the event or circumstance.
- 20.12 If the Contractor fails to give notice of a claim within such period of 30 days, the Time for Completion shall not be extended, the Contractor shall not be entitled to additional payment, and the Procuring Entity shall be discharged from all liability in connection with the claim. Otherwise, the following provisions of this Sub-Clause shall apply.
- 20.13 The Contractor shall also submit any other notices which are required by the Contract, and supporting particulars for the claim, all as relevant to such event or circumstance.
- 20.14 The Contractor shall keep such contemporary records as may be necessary to substantiate any claim, either on the Site or at another location acceptable to the Engineer. Without admitting the Procuring Entity's liability, the Architect may, after receiving any notice under this Sub-Clause, monitor the record-keeping and/ or instruct the Contractor to keep further contemporary records. The Contractor shall permit the Architect to inspect all these records and shall (if instructed) submit copies to the Engineer.
- 20.15 Within 42days after the Contractor became aware (or should have become aware) of the event or circumstance giving rise to the claim, or within such other period as may be proposed by the Contractor and approved by the Engineer, the Contractor shall send to the Architect fully detailed claim which includes full supporting particulars of the basis of the claim and of the extension of time and/ or additional payment claimed. If the event or circumstance giving rise to the claim has a continuing effect:
 - a) This fully detailed claim shall be considered as interim;
 - b) The Contractor shall send further interim claims at monthly intervals, giving the accumulated delay and/ or amount claimed, and such further particulars as the Architect may reasonably require; and
 - c) The Contractor shall send a final claim within 30 days after the end of the effects resulting from the event or circumstance, or within such other period as may be proposed by the Contractor and approved by the Engineer.
- 20.16 Within 42 days after receiving a Notice of a claim or any further particulars supporting a previous claim, or within such other period as may be proposed by the Architect and approved by the Contractor, the Architect shall respond with approval, or with disapproval and detailed comments. He may also request any necessary further particulars but shall nevertheless give his response on the principles of the claim within the above defined time period.
- 20.1.7 Within the above defined period of 42 days, the Architect shall proceed in accordance with Sub-Clause 3.5 [Determinations] to agree or determine (i) the extension (if any) of the Time for Completion (before or after its expiry) in accordance with Sub-Clause 8.4 [Extension of Time for Completion], and/or (ii) the additional payment (if any) to which the Contractor is entitled under the Contract.
- 20.18 Each Payment Certificate shall include such additional payment for any claim as has been reasonably substantiated as due under the relevant provision of the Contract. Unless and until the particulars supplied are sufficient to substantiate the whole of the claim, the Contractor shall only be entitled to payment for such part of the claim as he has been able to substantiate.
- 20.19 If the Architect does not respond within the time frame defined in this Clause, either Party may consider that the claim is rejected by the Architect and any of the Parties may refer the dispute for amicable settlement in accordance with Clause 20.3.
- 20.1.10 The requirements of this Sub-Clause are in addition to those of any other Sub-Clause which may apply to a claim. If the Contractor fails to comply with this or another Sub-Clause in relation to any claim, any extension of time and/ or additional payment shall take account of the extent (if any) to which the failure has prevented or prejudiced proper investigation of the claim, unless the claim is excluded under the second paragraph of this Sub-Clause 20.3.

20.2 Procuring Entity's Claims

- If the Procuring Entity considers itself to be entitled to any payment under any Clause of these Conditions or otherwise in connection with the Contract, and/or to any extension of the Defects Notification Period, the Procuring Entity or the Architect shall give notice and particulars to the Contractor. However, notice is not required for payments due under Sub-Clause 4.19 [Electricity, Water and Gas], under Sub-Clause 4.20 [Procuring Entity's Equipment and Free-Issue Materials], or for other services requested by the Contractor.
- The notice shall be given as soon as practicable and no longer than 30 days after the Procuring Entity became aware, or should have become aware, of the event or circumstances giving rise to the claim. A notice relating to any extension of the Defects Notification Period shall be given before the expiry of such period.
- The particulars shall specify the Clause or other basis of the claim and shall include substantiation of the amount and/or extension to which the Procuring Entity considers itself to be entitled in connection with the Contract. The Architect shall then proceed in accordance with Sub-Clause 3.5 [Determinations] to agree or determine (i) the amount (if any) which the Procuring Entity is entitled to be paid by the Contractor, and/or (ii) the extension (if any) of the Defects Notification Period in accordance with Sub-Clause 11.3 [Extension of Defects Notification Period].
- This amount may be included as a deduction in the Contract Price and Payment Certificates. The Procuring Entity shall only be entitled to set off against or make any deduction from an amount certified in a Payment Certificate, or to otherwise claim against the Contractor, in accordance with this Sub-Clause.

203 Amicable Settlement

Where a notice of a claim has been given, both Parties shall attempt to settle the dispute amicably before the commencement of arbitration. However, unless both Parties agree otherwise, the Party giving a notice of a claim in accordance with Sub-Clause 20.1 above should move to commence arbitration after 60 days from the day on which a notice of a claim was given, even if no attempt at an amicable settlement has been made.

20.4 Matters that may be referred to arbitration

Notwithstanding anything stated herein the following matters may be referred to arbitration before the practical completion of the Works or abandonment of the Works or termination of the Contract by either party:

- a) Whether or not the issue of an instruction by the Architect is empowered by these Conditions.
- Whether or not a certificate has been improperly withheld or is not in accordance with these Conditions.
- c) Any dispute arising in respect risks arising from matters referred to in Clause 17.3 and Clause 19.
- e) All other matters shall only be referred to arbitration after the completion or alleged completion of the Works or termination or alleged termination of the Contract, unless the Procuring Entity and the Contractor agree otherwise in writing.

20.5 Arbitration

- 205.1 Any claim or dispute between the Parties arising out of or in connection with the Contract not settled amicably in accordance with Sub-Clause 20.3 shall be finally settled by arbitration.
- 2052 No arbitration proceedings shall be commenced on any claim or dispute where notice of a claim or dispute has not been given by the applying party within ninety days of the occurrence or discovery of the matter or issue giving rise to the dispute.
- 2053 Notwithstanding the issue of a notice as stated above, the arbitration of such a claim or dispute shall not commence unless an attempt has in the first instance been made by the parties to settle such claim or dispute amicably with or without the assistance of third parties. Proof of such attempt shall be required.
- 2054 The Arbitrator shall, without prejudice to the generality of his powers, have powers to direct such measurements, computations, tests or valuations as may in his opinion be desirable in order to determine the rights of the parties and assess and a ward any sums which ought to have been the subject of or included

in any certificate.

- 2055 The Arbitrator shall, without prejudice to the generality of his powers, have powers to open up, review and revise any certificate, opinion, decision, requirement or notice and to determine all matters in dispute which shall be submitted to him in the same manner as if no such certificate, opinion, decision require mentor notice had been given.
- 2056 The arbitrators shall have full power to open up, review and revise any certificate, determination, instruction, opinion or valuation of the Engineer, relevant to the dispute. Nothing shall disqualify representatives of the Parties and the Architect from being called as a witness and giving evidence before the arbitrators on any matter whatsoever relevant to the dispute.
- 205.7 Neither Party shall be limited in the proceedings before the arbitrators to the evidence, or to the reasons for dissatisfaction given in its Notice of Dissatisfaction.
- Arbitration may be commenced prior to or after completion of the Works. The obligations of the Parties, and the Architect shall not be altered by reason of any arbitration being conducted during the progress of the Works.
- 2058 The terms of the remuneration of each or all the members of Arbitration shall be mutually agreed upon by the Parties when agreeing the terms of appointment. Each Party shall be responsible for paying one-half of this remuneration.

20.6 Arbitration with National Contractors

- If the Contract is with national contractors, arbitration proceedings will be conducted in accordance with the Arbitration Laws of Kenya. In case of any claim or dispute, such claim or dispute shall be notified in writing by either party to the other with a request to submit it to arbitration and to concur in the appointment of an Arbitrator within thirty days of the notice. The dispute shall be referred to the arbitration and final decision of a person to be agreed between the parties. Failing agreement to concur in the appointment of an Arbitrator, the Arbitrator shall be appointed, on the request of the applying party, by the Chairman or Vice Chairman of any of the following professional institutions;
 - i) Architectural Association of Kenya
 - ii) Institute of Quantity Surveyors of Kenya
 - iii) Association of Consulting Engineers of Kenya
 - iv) Chartered Institute of Arbitrators (Kenya Branch)
 - v) Institution of Engineers of Kenya
- 20.62 The institution written to first by the aggrieved party shall take precedence over all other institutions.

20.7 Arbitration with Foreign Contractors

- 20.7.1 Arbitration with foreign contractors shall be conducted in accordance with the arbitration rules of the United Nations Commission on International Trade Law (UNCITRAL); or with proceedings administered by the International Chamber of Commerce (ICC) and conducted under the ICC Rules of Arbitration; by one or more arbitrators appointed in accordance with said arbitration rules.
- 20.72 The place of arbitration shall be a location specified in the SCC; and the arbitration shall be conducted in the language for communications defined in Sub-Clause 1.4 [Law and Language].

20.8 Alternative Arbitration Proceedings

Alternatively, the Parties may refer the matter to the Nairobi Centre for International Arbitration (NCIA) which offers a neutral venue for the conduct of national and international arbitration with commitment to providing institutional support to the arbitral process.

20.9 Failure to Comply with Arbitrator's Decision

- 209.1 The award of such Arbitrator shall be final and binding up on the parties.
- In the event that a Party fails to comply with a final and binding Arbitrator's decision, then the other Party may, without prejudice to any other rights it may have, refer the matter to a competent court of law.

20.10 Contract operations to continue

Notwithstanding any reference to arbitration herein,

- 1.1.1 the parties shall continue to perform their respective obligations under the Contract unless they otherwise agree; and
- 1.12 the Procuring Entity shall pay the Contractor any monies due the Contractor.

APPENDIX TO FORM OF TENDER

(This appendix forms part of the bid)

SECTION IX - SPECIAL CONDITIONS OF CONTRACT

The following Special Conditions shall supplement the GCC. Whenever there is a conflict, the provisions here in shall prevail over those in the GCC.

Part A - Contract Data

Conditions	Sub-Clause	Data	
Procuring Entity's name and	Heading	NATIONAL MINING CORPORATION	
address		P.O. BOX 30009-00100 NAIROBI - KENYA	
Name and Reference No. of the	Heading and	PROPOSED OFFICE	
Contract	3.1.1	PARTITIONING AND	
		REFURBISHMENT WORKS TO	
		CREATE OFFICE SPACE ON 3 RD	
		AND 4TH FLOORS AT KWFT	
		CENTRE - NAIROBI	
		Tender No.:	
Project Manager's Name and	Heading and	Tender No.:	
Address	3.1.1	NAIROBI REGION	
		STATE DEPARTMENT FOR PUBLIC WORKS	
		P.O. BOX 42267-00100	
Contractor's Representative's	4.3.1	NAIROBI, KENYA	
name	4.3.1		
Key Personnel names	6.9.1		
Time for Completion	1.1.	3 Months from Site Possession	
Defects Liability Period	1.1	6 Months after the practical completion	
Works	1.1	The Contract Works consist of: Proposed Office Partitioning and Refurbishment Works to create office space on 3 rd and 4 th floors at KWFT Centre -Nairobi	
Sections	1.1	There are No Sectional Completions	
Electronic transmission systems	1.3		
Time for the Parties entering into a Contract Agreement	1.6	Within 14 days after the Contractor receives the Contract Agreement	
Commencement date	8.1.1	To be Agreed with the Project Manager	
Time for access to the site	2.1	No later than the Commencement Date, and not later than 14 days after Commencement Date	
Architects Duties and Authority	3.1.6(b) (ii)	Variations resulting in increase of the accepted Contract Amount in excess of 25% shall require approval of the Procuring Entity	
Performance Security	4.2.1	The performance security will be in the form of a Performance Bond in the amount(s) of 5% of the accepted Contract Amount and in the same currency (ies) of the Accepted Contract Amount	
Normal working hours	6.5	0800 - 1700 HOURS	
Delay damages for the Works	8.7 & 14.15(b)	0.025% of the Contract Price per day	

Maximum amount of delay damages	8.7	2% of the Final Contract Price
		National Mining Corporation, Works Building 2 nd floor Ngong Road, Opp. P.O. Box 30009 - 00100 NAIROBI The Contractor's address is:
		Name
		P.O Box
		City/Town
		Email:
		Telephone

Ciamatuma of Tandaman	Date	
Signature of Tenderer		

Conditions	Sub-Clause	Data
Provisional Sums	13.5. (b)(ii)	[If there are Provisional Sums, insert a percentage for adjustment of Provisional Sums} %
Adjustments for Changes in Cost	13.8	Period "n" applicable to the adjustment multiplier "Po":[Insert the period if different from one (1) month; if period "n" is one (1) month, insert "not applicable"}
Total advance payment	14.2.1	The shall be no Advance Payments
Repayment amortization rate of advance payment	14.2.5 (b)	N/A
Percentage of Retention	14.3.2 (c)	10%
Limit of Retention Money	14.3.2 (c)	5% of the Accepted Contract Amount
	14.5(b)(i)	If Sub-Clause 14.5 applies: Plant and Materials for payment Free on Board
		N/A
	14.5(C)(i)	Plant and Materials for payment when delivered to the Site. Plant And Materials to be Incorporated into Permanent Work
Minimum Amount of Interim Payment Certificates	14.6	3.0% of the Accepted Contract Amount.
Publishing source of commercial interest rates for financial charges in case of delayed payment	14.8	Specify% rate per month of delayed payment. 3 percentage points above the Central Bank of Kenya's average rate for base lending prevailing as of the first day the payment becomes overdue
Maximum total liability of the Contractor to the Procuring Entity	17.6	The product of <i>zero point one</i> (0.10) times the Accepted Contract Amount,
Periods for submission of insurance: a. Evidence of insurance. b. Relevant policies	18.1	14 days 14 days
Maximum amount of deductibles for insurance of the Procuring Entity's risks	18.2.4 (d)	NIL
Minimum amount of third- party insurance	18.3	Contract Price
The place of Arbitration	20.7.2	The Chairperson, Chartered Institute of Arbitrators - Kenya.

. SECTION X - CONTRACT FORMS

FORM No. 1 - NOTIFICATION OF INTENTION TO AWARD

FORM NO. 2 – REQUEST FOR REVIEW

FORM No. 3-LETTEROF AWARD

FORM No. 4 - CONTRACT AGREEMENT

FORM No. 5 - PERFORMANCE SECURITY [Option 1 - Unconditional Demand Bank Guarantee]

FORM No. 6- PERFORMANCE SECURITY [Option 2– Performance Bond]

FORM No. 7 - ADVANCE PAYMENT SECURITY

FORM No. 8 - RETENTION MONEY SECURITY

FORM No 1: NOTIFICATION OF INTENTION TOAWARD OF CONTRACT

This Notification of Award shall be sent to each Tenderer that submitted a Tender and was not successful. Send this Notification to the Tenderer's Authorized Representative named in the Tender Information Form on the format below.

FORMAT

1.	For t	he attention of Tenderer's Authorized Representative
	i)	Name: [insert Authorized Representative's name]
	ii)	Address: [insert Authorized Representative's Address]
	iii)	Telephone: [insert Authorized Representative's telephone/fax numbers]
	iv)	Email Address: [insert Authorized Representative's email address]
		PORTANT: insert the date that this Notification is transmitted to Tenderers. The Notification must be sent l Tenderers simultaneously. This means on the same date and as close to the same time as possible.]
2.	Date	of transmission: [email] on [date] (local time)
	This	Notification is sent by (Name and designation)
3.	<u>Notif</u>	fication of Award
	i)	Procuring Entity: [insert the name of the ProcuringEntity]
	ii)	Project: [insert name ofproject]
	iii)	Contract title: [insert the name of thecontract]
	iv)	ITT No: [insert ITT reference number from ProcurementPlan]
		Notification of Intention to Award (Notification) notifies you of our decision to award the above contract. transmission of this Notification begins the Standstill Period. During the Standstill Period, you may:
4.		nest a debriefing in relation to the evaluation of your tender by submitting a Procurement-related uplaint in relation to the decision to award the contracts.
	a)	The successful tenderers
	i)	Name of successful Tender
	ii)	Address of the successful Tender
	iii)	Contract price of the successful Tender Kenya Shillings
	,	(in words)
		b) The reasons for your tender being unsuccessful are as follows:
		c) OtherTenderers
	Man	and a little dament that authorities do Transland If the Translands against once analysis of include the conducted against

Names of all Tenderers that submitted a Tender. If the Tender's price was evaluated include the evaluated price as well as the Tender price as read out.

SNo	Name of Tender	Tender Price as read out	Tender's evaluated price (Note a)	One Reason Why Not Evaluated
1				
2				
3				
4				
5				

(Note a) State NE if not evaluated

5. How to request a debriefing

- a) DEADLINE: The dead line to request a debriefing expires at midnight on [insert date] (local time).
- b) You may request a debriefing in relation to the results of the evaluation of your Tender. If you decide to request a debriefing your written request must be made within three (5) Business Days of receipt of this Notification of Intention to Award.
- c) Provide the contract name, reference number, name of the Tenderer, contact details; and address the request for debriefing as follows:
 - i) Attention: [insert full name of person, if applicable]
 - ii) Title/position: [insert title/position]
 - iii) Agency: [insert name of Procuring Entity]
 - iv) Email address: [insert email address]
- d) If your request for a debriefing is received within the 3 Days deadline, we will provide the debriefing within five (3) Business Days of receip tof your request. If we are unable to provide the debriefing within this period, the Standstill Period shall be extended by five (3) Days after the date that the debriefing is provided. If this happens, we will notify you and confirm the date that the extended Standstill Period will end.
- e) The debriefing may be in writing, by phone, video conference call or in person. We shall promptly advise you in writing how the debriefing will take place and confirm the date and time.
- f) If the deadline to request a debriefing has expired, you may still request a debriefing. In this case, we will provide the debriefing as soon as practicable, and normally no later than fifteen (15) Days from the date of publication of the Contract Award Notice.

6. How to make a complaint

- a) Period: Procurement-related Complaint challenging the decision to award shall be submitted by midnight, [insert date] (local time).
- b) Provide the contract name, reference number, name of the Tenderer, contact details; and address the Procurement-related Complaint as follows:
 - i) Attention: [insert full name of person, if applicable]
 - ii) Title/position: [insert title/ position]
 - iii) Agency: [insert name of Procuring Entity]
 - iv) Email address: [insert email address]
- c) At this point in the procurement process, you may submit a Procurement-related Complaint challenging the decision to award the contract. You do not need to have requested, or received, a debriefing before making this complaint. Your complaint must be submitted within the Standstill Period and received by us before the Standstill Period ends.
- d) Further information: For more information refer to the Public Procurement and Disposals Act 2015 and its Regulations a vailable from the Website www.ppra.go.ke.

You should read these documents before preparing and submitting your complaint.

- e) There are four essential requirements:
 - You must be an 'interested party'. In this case, that means a Tenderer who submitted a Tender in this tendering process and is the recipient of a Notification of Intention to Award.
 - ii) The complaint can only challenge the decision to award the contract.
 - iii) You must submit the complaint within the period stated above.
 - iv) You must include, in your complaint, all of the information required to support your complaint.

7. Standstill Period

- i) DEADLINE: The Standstill Period is due to end at midnight on [insert date] (local time).
- ii) The Standstill Period lasts ten (14) Days after the date of transmission of this Notification of Intention to Award.
- iii) The Standstill Period may be extended as stated in paragraph Section 5(d) above.

If you have any questions regarding this Notification please do not hesitate to contact us. On behalf of the Procuring Entity:

Signature:	_
Name:	-
Title/position:	_
Telephone:	_

FORM NO. 2- REQUEST FOR REVIEW

FORM FOR REVIEW (r.203(1))

PUBLIC PROCUREMENT ADMINISTRATIVE REVIEW BOARD
APPLICATION NOOF20
BETWEEN
APPLICANTAND
RESPONDENT (Procuring Entity)
Request for review of the decision of the
REQUEST FOR REVIEW
I/We,the above named Applicant(s), of address: Physical addressP. O. Box No
1.
2.
By this memorandum, the Applicant requests the Board for an order/orders that:
1.
2.
SIGNED(Applicant) Dated onday of/20
FOR OFFICIAL USE ONLY Lodged with the Secretary Public Procurement Administrative Review Board onday of20
SIGNED
Board Secretary

FORM NO 3: LETTER OF AWARD

l	etterhead paper of the Procuring Entity]
[[date]
	To: [name and address of the Contractor]
	This is to notify you that your Tender dated [date] for execution of the [name of the Contract and identification number, as given in the Contract Data] for the Accepted Contract Amount [amoun tin numbers and words] [name of currency], as corrected and modified in accordance with the Instructions to Tenderers, is here by accepted by(name of Procuring Entity).
	You are requested to furnish the Performance Security within in accordance with the Conditions of Contract, using, for that purpose, one of the Performance Security Forms included in Section VIII, Contract Forms, of the Tender Document.
	Authorized Signature:
	Name and Title of Signatory:
	Name of Procuring Entity:
	Attachment: Contract Agreement:

FORM NO 4: CONTRACT AGREEMENT

			ereinafter "the Procuring
the Contract	ne one part, and or"), of the other part:	01	(hereinafter
the contract	or), or the other part.		
executed by the	the Procuring Entity desires that the Works the Contractor, and has accepted a Tender termedying of any defects there in,	sknownas r by the Contractor for the executio	should be n and completion of these
The Procuring	g Entity and the Contractor agree as follow	ws:	
	greement words and expressions shall ha ract documents referred to.	eve the same meanings as are respec	tively assigned to them in
	owing documents shall be deemed to fore ent shall prevail over all other Contract de		t of this Agreement. This
a) the	Notification of Award		
b) the	e Form of Tender		
c) the	e addenda Nos(if any)		
	e Special Conditions of Contract		
e) the	e General Conditions of Contract;		
f) the	e Specifications		
	e Drawings; and		
0,	e completed Schedules and any other docu	uments forming part of the contract.	
Agreeme	deration of the payments to be made by ent, the Contractor here by covenants wi herein in conformity in all respects with t	th the Procuring Entity to execute	
of the We	curing Entity here by covenants to pay the orks and the remedying of defects there in the provisions of the Contract at the times a	n, the Contract Price or such other su	ım as may become payable
	IESS where of the parties here to have cau Kenya on the day, month and year specif		in accordance with the
Signeda	nd sealed by	(for	the Procuring Entity)
Signed a	nd sealed by	(f	For the Contractor).

FORM NO. 5 - PERFORMANCE SECURITY

[O _]	[Option 1 - Unconditional Demand Bank Guarantee]	
[Gı	[Guarantor letterhead]	
Bei	Beneficiary: [insert name and Address of Procuring Entity]	
Da	Date:[Insert date of issue]	
Gu	Guarantor: [Insert name and address of place of issue, unless indicated in the letterhead]	
1.	1. We have been informedthat	(hereinafter called "the
	1. We have been informedthat Contractor") has entered into Contract No dated	with (name of
	Procuring Entity)(the Procuring Entity as the Beneficiary), for the execution of
	(hereinafter called "the Contract").	
2.	2 Furthermore, we understand that, according to the conditions of the Contract, a performa	ince guarantee is required
3.	3. Atthe request of the Contractor, we as Guarantor, here by irrevocably undertake to pay to or sums not exceeding in total an amount of	ayable in the types and us of the Beneficiary's f or in a separate signed each of its obligation(s)
4.	4. This guarantee shall expire, no later than the	-
5.	5. The Guarantor agrees to a one-time extension of this guarantee for a period not to extension, inresponse to the Beneficiary's written request for such extension, such request Guarantor before the expiry of the guarantee."	t to be presented to the
	[Name of Authorized Official, signature(s) and seals/stamps]	
	Note: All italicized text (including footnotes) is for use in preparing this form and shall to product.	be deleted from the final

The Guarantor shall insert an amount representing the percentage of the Accepted Contract Amount specified in the Letter of Acceptance, less provisional sums, if any, and denominated either in the currency of the Contract or a freely convertible currency acceptable to the Beneficiary.

²Insert the date twenty-eight days after the expected completion date as described in GC Clause 11.9. The Procuring Entity should note that in the event of an extension of this date for completion of the Contract, the Procuring Entity would need to request an extension of this guarantee from the Guarantor. Such request must be in writing and must be made prior to the expiration date established in the guarantee.

FORM No. 6- PERFORMANCE SECURITY

[Option 2- Performance Bond]

[Note: Procuring Entities a readvised to use Performance Security – Unconditional Demand Bank Guarantee in stead of Performance Bond due to difficulties involved in calling Bond holder to action]

[G	uara	antor letterhead or SWIFT identifier code]		
Be	nefic	ciary: [insertnameandAddressofProcuringEntity	y <i>]</i>	
Da	te:_	[Insert date of issue]		
PE	RFC	ORMANCE BONDNo.:	_	
Gı	ıaraı	ntor: [Insert name and address of place of issue,	unless indicated in the letterhead]	
1.	By	this Bond	as Principal (hereinafter called "the Contractor") and] as Surety (hereinafter called Obligee (hereinafter called "the Procuring Entity") in the	
	type the	ount offor the contract of the contract	the payment of which sum well and truly to be made in the ontract Price is payable, the Contractor and the Surety bind uccessors and assigns, jointly and severally, firmly by these	
2.	of_ spe		n Agreement with the Procuring Entity dated thedayin accordance with the documents, plans, e extent here in provided for, are by reference made part here	
3.	NOW, THEREFORE, the Condition of this Obligation is such that, if the Contractor shall promptly and faithfully perform the said Contract (including any amendments thereto), then this obligation shall be null and void otherwise, it shall remain in full force and effect. Whenever the Contractor shall be, and declared by the Procuring Entity to be, in default under the Contract, the Procuring Entity having performed the Procuring Entity's obligations there under, the Surety may promptly remedy the default, or shall promptly:			
	a)	Complete the Contract in accordance with its te	rms and conditions; or	
	b)	the Contract in accordance with its terms and and the Surety of the lowest responsive Tender Procuring Entity and make a vailable as wor succession of defaults under the Contract or sufficient funds to pay the cost of completion including other costs and damages for which the first paragraph hereof. The term "Balance of the	erers for submission to the Procuring Entity for completing conditions, and upon determination by the Procuring Entity lerers, arrange for a Contract between such Tenderer, and ck progresses (even though there should be a default or a Contracts of completion arranged under this paragraph) less the Balance of the Contract Price; but not exceeding, e Surety may be liable hereunder, the amount set forth in the ne Contract Price," as used in this paragraph, shall mean the ontractor under the Contract, less the amount properly paid	
	c)	Pay the Procuring Entity the amount required with its terms and conditions upto a total not ex	by Procuring Entity to complete the Contract in accordance acceeding the amount of this Bond.	
4.	The	e Surety shall not be liable for a greater sum than	the specified penalty of this Bond.	
5.	Tak oth	king-Over Certificate. No right of action shall accr	the expiration of one year from the date of the issuing of the use on this Bond to or for the use of any person or corporation the heirs, executors, administrators, successors, and assigns of	
6.	thes	se presents to be sealed with his corporate seal d	set his hand and affixed his seal, and the Surety has caused uly at tested by the signature of his legal representative, this	

SIGNED ON	on behalf of	
By	in the capacity of	
Inthepresenceof		
SIGNED ON	_on behalf of	
Ву	in the capacity of	
Inthepresence of		

FORM NO. 7 - ADVANCE PAYMENT SECURITY

_	emand Bank Guarantee] uarantor letterhead]
Be	neficiary:[Insert name and Address of ProcuringEntity]
Da	te:[Insert date of issue]
ΑD	OVANCE PAYMENT GUARANTEE No.: [Insert guarantee reference number]
Gu	narantor: [Insert name and address of place of issue, unless indicated in the letterhead]
1.	We have been informed that(hereinafter called "the Contractor") has entered into Contract Nowith the Beneficiary, for the execution of(hereinafter called" the Contract").
2.	Furthermore, we understand that, according to the conditions of the Contract, an advance payment in the sum(in words) is to be made against an advance payment guarantee.
3.	At the request of the Contractor, we as Guarantor, here by irrevocably undertake to pay the Beneficiary any sum or sums not exceeding in total an amount of
	a) Has used the advance payment for purposes other than the costs of mobilization in respect of the Works; orb) Has failed to repay the advance payment in accordance with the Contract conditions, specifying the amount which the Applicant has failed to repay.
4.	A demand under this guarantee may be presented as from the presentation to the Guarantor of a certificate from the Beneficiary's bank stating that the advance payment referred to above has been credited to the Contractor on its account number at
5.	The maximum amount of this guarantee shall be progressively reduced by the amount of the advance payment repaid by the Contractor as specified in copies of interim statements or payment certificates which shall be presented to us. This guarantee shall expire, at the latest, upon our receipt of a copy of the interim payment certificate indicating that ninety (90) percent of the Accepted Contract Amount, less provisional sums, has been certified for payment, oronthe
6.	The Guarantor agrees to a one-time extension of this guarantee for a period not to exceed [six months] [one year], in response to the Beneficiary's written request for such extension, such request to be presented to the Guarantor before the expiry of the guarantee.
	[Name of Authorized Official, signature(s) and seals/stamps]
	Note: All italicized text (including footnotes) is for use in preparing this form and shall be deleted from the final product.

¹The Guarantor shall insert an amount representing the amount of the advance payment and denominated either in the currency of the advance paymen tas specified in the Contract.

Insert the expected expiration date of the Time for Completion. The Procuring Entity should note that in the event of an extension of the time for completion of the Contract, the Procuring Entity would need to request an extension of this guarantee from the Guarantor. Such request must be in writing and must be made prior to the expiration date established in the guarantee.

FORM NO. 8 - RETENTION MONEY SECURITY

[D	emand Bank Guarantee]
[G	uarantor letterhead]
Be	neficiary:[Insert name and Address of Procuring Entity]
Da	te:[Insert date of issue]
Ad	vance payment guarantee no. [Insert guarantee reference number]
Gι	uarantor: [Insert name and address of place of issue, unless indicated in the letterhead]
1.	We have been informed that[insert name of Contractor, which in the case of a joint venture shall be the name of the joint venture] (hereinafter called "the Contractor") has entered into Contract No[insert reference number of the contract] dated with the Beneficiary, for
	the execution of
2.	Furthermore, we understand that, according to the conditions of the Contract, the Beneficiary retains moneys upto the limit set forth in the Contract ("the Retention Money"), and that when the Taking-Over Certificate has been issued under the Contract and the first half of the Retention Money has been certified for payment, and payment of [insert the second half of the Retention Money] is to be made against a Retention Money guarantee.
3.	At the request of the Contractor, we, as Guarantor, hereby irrevocably undertake to pay the Beneficiary any sum or sums not exceeding in total an amount of [insert amount in figures] ([insert amount in words]) upon receipt by us of the Beneficiary's complying demands upported by the Beneficiary's statement, whether in the demand itself or in a separate signed document accompanying or identifyingthedemand, stating that the Contractor is in breach of its obligation(s) under the Contract, without your needing to prove or showgrounds for your demand or the sum specified there in.
4.	A demand under this guarantee may be presented as from the presentation to the Guarantor of a certificate from the Beneficiary's bank stating that the second half of the Retention Money as referred to above has been credited to the Contractor on its account numberat[insert name and address of Applicant's bank].
5.	This guarantee shall expire no later than the
6.	The Guarantor agrees to a one-time extension of this guarantee for a period not to exceed [six months] [one year], in response to the Beneficiary's written request for such extension, such request to be presented to the Guarantor before the expiry of the guarantee.
	[Name of Authorized Official, signature(s) and seals/stamps]
	Note: All italicized text (including footnotes) is for use in preparing this form and shall be deleted from the final product.

^{&#}x27;The Guarantor shall insert an amount representing the amount of the second half of the Retention Money.

Insert a date that is twenty-eight days after the expiry of retention period after the actua lcompletion date of the contract. The Procuring Entity should note that in the event of an extension of this date for completion of the Contract, the Procuring Entity would need to request an extension of this guarantee from the Guarantor. Such request must be in writing and must be made prior to the expiration date established in the guarantee.

FORM NO. 9 BENEFICIAL OWNERSHIP DISCLOSURE FORM

(Amended and issued pursuant to PPRA CIRCULAR No. 02/2022)

INSTRUCTIONS TO TENDERERS: DELETE THIS BOX ONCE YOU HAVE COMPLETED THE FORM

This Beneficial Ownership Disclosure Form ("Form") is to be completed by the successful tenderer pursuant to Regulation 13 (2A) and 13 (6) of the Companies (Beneficial Ownership Information) Regulations, 2020. In case of joint venture, the tenderer must submit a separate Form for each member. The beneficial ownership information to be submitted in this Form shall be current as of the date of its submission.

n (tenderer) or arrang	gements or a natural pers		ducted,
		[insert identification	
Γitle/Description:		[insert name of the	
[insert	complete name of Proci	uring Entity]	
n beneficial ownershi	p:	elect one option as applicable and dele	
	icial ownership informati	on.	
Directly or indirectly holding25% or more of the shares (Yes / No)	Directly or indirectlyholding 25 % or more of the Voting Rights (Yes / No)	Directly or indirectly having the right to appoint a majority of the board of the directors or an equivalent governing body of the Tenderer (Yes / No)	
re of the shares. Dire	ectly or indirectly holding	25% or more of the voting rights. Di	rectly or
tly holding 25% or m	nore of the shares. Direct	ly or indirectly holding25% or more of the	he voting
	o appoint a majority of th	e board of directors or equivalent govern	ning body
	Title/Description:	Title/Description:	Directly or indirectly holding 25 % or more of the shares (Yes / No) The of the shares Directly or indirectly holding 25 % or more of the shares. Directly or indirectly holding 25% or more of the shares. Directly or indirectly holding 25 % or more of the shares. Directly or indirectly holding 25 % or more of the shares. Directly or indirectly holding 25% or more of the voting right. Directly or indirectly holding 25% or more of the voting rights. Directly or indirectly holding 25% or more of the following conditions: directly or indirectly holding 25% or more of the following conditions: directly or indirectly holding 25% or more of the following conditions: directly or indirectly holding 25% or more of the following conditions: directly or indirectly holding 25% or more of the following conditions: directly or indirectly holding 25% or more of the following conditions: directly or indirectly holding 25% or more of the following conditions: directly or indirectly holding 25% or more of the following conditions: directly or indirectly holding 25% or more of the following conditions: directly or indirectly holding 25% or more of the following conditions: directly or indirectly holding 25% or more of the following conditions: directly or indirectly holding 25% or more of the following conditions: directly or indirectly holding 25% or more of the following conditions: directly or indirectly holding 25% or more of the following conditions: directly or indirectly holding 25% or more of the following conditions: directly or indirectly holding 25% or more of the following conditions: directly or indirectly holding 25% or more of the following conditions: directly or indirectly holding 25% or more of the following conditions: directly or indirectly holding 25% or more of the following conditions: directly or indirectly holding 25% or more of the following conditions: directly or indirectly holding 25% or more of the following conditions: directly or indirectly holding 25% or more of the following conditions: directly o

Name of the Tenderer.....*[insert complete name of the Tenderer]_____

Name of the person duly authorized to sign the Tender on behalf of the Tenderer: ** [insert complete name of
person duly authorized to sign the Tender]
Designation of the person signing the Tender: [insert complete title of the person signing the
Tender]
Signature of the person named above [insert signature of person whose name and capacity are
shown above]
Date this





PROPOSED OFFICE PARTITIONING AND REFURBISHMENT WORKS TO CREATEOFFICE SPACE ON 3RD AND 4TH FLOORS AT KWFT CENTRE - NAIROBI

TENDER NO.: NMC/OT/002/2023-2024

TENDER SPECIFICATIONS AND BILL OF QUANTITIES

FOR

SUPPLY, INSTALLATION, TESTING AND COMMISSIONING OF ELECTRICAL INSTALLATION WORKS

Volume 2 of 4

Electrical Installation works

CLIENT

Chief Executive Officer National Mining Corporation P.O. Box 30009–00100 Nairobi, Kenya.

PROJECT MANAGER

REGIONAL WORKS OFFICER

STATE DEPARTMENT FOR PUBLIC WORKS, MINISTRY OF LANDS, PUBLIC WORKS, HOUSING, & URBAN DEVELOPMENT P.O BOX 42267 – 00100.

NAIROBI

ARCHITECT

REGIONAL ARCHITECT

STATE DEPARTMENT FOR PUBLIC WORKS, MINISTRY OF LANDS, PUBLIC WORKS, HOUSING, & URBAN DEVELOPMENT P.O BOX 42267 – 00100,

NAIROBI

ELECTRICAL ENGINEER

REGIONAL ENGINEER (ELECTRICAL)

STATE DEPARTMENT FOR PUBLIC WORKS, MINISTRY OF LANDS, PUBLIC WORKS, HOUSING, & URBAN DEVELOPMENT P.O BOX 42267 – 00100, NAIROBI

November, 2023

QUANTITY SURVEYOR

REGIONAL ENGINEER (STRUCTURAL)

STATE DEPARTMENT FOR PUBLIC WORKS, MINISTRY OF LANDS, PUBLIC WORKS, HOUSING & URBAN DEVELOPMENT P.O BOX 42267 – 00100,

NAIROBI

MECHANICAL ENGINEER

REGIONAL ENGINEER (MECHANICAL (BS))

STATE DEPARTMENT FOR PUBLIC WORKS, MINISTRY OF LANDS, PUBLIC WORKS, HOUSING & URBAN DEVELOPMENT P.O BOX 42267-00100,

NAIROBI

a) MANDATORY REQUIREMENTS FOR DOMESTIC ELECTRICAL SUB-CONTRACTOR

Bidders must provide the following for Domestic electrical sub contractors;

S/No	MANDATORY REQUIREMENTS(MR)		
MR1	Valid Copy of certificate of incorporation/ Registration- Certified by commissioner for Oaths		
MR2	Valid Current Tax Compliance Certificate - Statement of tax compliance from Bidding Company.		
MR3	Latest Valid CR12 form showing the list of directors/shareholding and their national identity cards (issued within tendering period) or National Identity Card(s) for Sole Proprietorship / Partnership within last 6 months		
MR4	• • • • • • • • • • • • • • • • • • • •		
MR5	Valid annual contractors practicing license from NCA (Certified by commissioner for Oaths) for works listed in item MR4		
MR6	Copy of valid License from Energy and Petroleum Regulatory Authority (EPRA) – Class C and above (Certified by commissioner for Oaths)		
MR 7	Original Manufacturer's authorization certificate for Fire alarm system components, electrical cables, switchgear and LED lighting fittings being Offered. The certificate should be specific to this tender and it must be addressed to the procuring entity as defined in this tender document.		
MR9	Duly filled, signed and stamped Statement of compliance. In the Electrical Bills of Quantities Section.		
MR10	Valid Copy of Current Single Business permit from County government (Certified by commissioner for Oaths)		

N/B

1. All Copies of original certificates submitted must be certified by Commissioner for Oaths as a true copy of the original

The employer may seek further clarification/ confirmation if necessary; to confirm authenticity/ compliance to any condition of the tender.

b) TECHNICAL EVALUATION

The evaluation shall be carried out in two parts:

i. Compliance to Technical Specifications

The purpose of this evaluation will be to determine whether the of the equipment/items proposed by the bidders meet the technical specifications in **Specifications Section and Bills of Quantities in Section**.

In order to comply with technical specifications, the tenderers shall be required to *supply equipments/items* which comply with the technical specifications set out in the bid document. In this regard, the bidders shall be required to **submit relevant technical literature**, **brochures/catalogues/datasheets** with the tender document highlighting the Catalogue/part/page Numbers of the proposed items.

Such technical literature, brochures/catalogues/datasheets should indicate comprehensive relevant data of the proposed equipment/items which should include but not limited to the following:

- (i) Standards of manufacture;
- (ii) Performance ratings/characteristics;
- (iii) Material of manufacture;
- (iv) Electrical power ratings; and
- (v) Any other necessary requirements (Specify).

The bid will then be analyzed, using the information in the technical literature, brochures/catalogues/datasheets, to determine compliance with <u>key technical specifications</u> for the equipments/items as indicated in the tender document.

Bidders <u>not complying with any</u> of the key technical specifications shall be rendered non-compliant hence disqualified from further evaluation while those <u>meeting all</u> the key technical specifications shall be evaluated further. (Evaluation committee may add more key requirements from the bid technical specifications).

The tenderer <u>shall also fill in the Technical Schedule of Items to be Supplied</u> as specified in the tender document for Equipment and Items indicating the Country of Origin, Model/Make/Manufacturer and catalogue numbers of the Items/Equipments they propose to supply.

Only tenderers whose equipment meet or exceed the minimum technical specifications provided in the tender document for each shall proceed to the next stage of evaluation

The table below will be used to determine compliance with technical specifications:

Item	Equipment	Required technical specs	Compliance or Non Compliance
1	LED Light Fittings	 Power Factor: ≥0.9 for all fittings except down lighters which is at least 0.65 Operating freq. range: 45-55Hz Operating Voltage Range: 130-300Vac Operating hours: ≥25,000Hrs Correlated Colour Temperature (CCT): 6000K Total Harmonic Distortion (THD): < 15% 	
2	LED EXIT SIGN	 voltage: 240 V ac frequency: 50 Hz Power factor ≥ 0.9 lagging Wattage: 3 W Emergency operation ≥ 3 hours Ambient temperature range -10 to +35 °Operating Operation: Switchable between Maintained and non-Maintained IP Rating: IP 20 	
3	Fire Alarm Panel	 Loops: 2 with over 150 addresses per loop Events Buffer with Date and time stamp: 9000 Network capability with multiple panels Integral battery and power supply Languages: English To be supplied complete with software and programming kits Mains supply 240 VAC Terminals for connection of external contacts 	

 Battery running time ≥ 3 hrs. IP 20 or better Panel to be supplied by Integral printer Standards: EN 54 Parts 2-3 Operating Temperatures: -5°-40° Wall Sounders with LED flashing Beacon Standards: EN 54 Part 3 Standby Current: ≤350 μA Operating Temperatures: -5°-40° Tones: Continuous, Pulsed, Two tone, slow whoop etc Sound Output: Low, medium and High volumes 	
 Panel to be supplied by Integral printer Standards: EN 54 Parts 2-3 Operating Temperatures: -5°-40° Wall Sounders with LED flashing Beacon Standards: EN 54 Part 3 Standby Current: ≤350 μA Operating Temperatures: -5°-40° Tones: Continuous, Pulsed, Two tone, slow whoop etc Sound Output: Low, medium and High volumes 	
 Standards: EN 54 Parts 2-3 Operating Temperatures: -5°-40° Wall Sounders with LED standby Current: ≤350 μA Operating Temperatures: -5°-40° Tones: Continuous, Pulsed, Two tone, slow whoop etc Sound Output: Low, medium and High volumes 	
Properating Temperatures: -5°-40° Wall Sounders with LED Standards: EN 54 Part 3 Standby Current: ≤350 μA Properating Temperatures: -5°-40° Tones: Continuous, Pulsed, Two tone, slow whoop etc Sound Output: Low, medium and High volumes	
4 Wall Sounders with LED flashing Beacon Standards: EN 54 Part 3 ➤ Standby Current: ≤350 μA ➤ Operating Temperatures: -5°-40° ➤ Tones: Continuous, Pulsed, Two tone, slow whoop etc ➤ Sound Output: Low, medium and High volumes	
with LED flashing Beacon Standby Current: ≤350 μA → Operating Temperatures: -5°-40° → Tones: Continuous, Pulsed, Two tone, slow whoop etc → Sound Output: Low, medium and High volumes	
flashing Beacon Departing Temperatures: -5°-40° Tones: Continuous, Pulsed, Two tone, slow whoop etc Sound Output: Low, medium and High volumes	
 Tones: Continuous, Pulsed, Two tone, slow whoop etc Sound Output: Low, medium and High volumes 	
➤ Sound Output: Low, medium and High volumes	J
➤ IP 20 or better	
➤ LED Flashing Color: Red	
To be complete with Base and all accessories.	
5 Standards: EN 54 Part 3	
Manual Call ➤ Operating Voltage: 24 VDC	
points > To have integrals short circuit isolator	
➤ Standby Current: ≤250 μA	
➤ Operating Temperatures: -5°-40°	
➤ IP 20 or better	
➤ To be complete with Base and all accessories.	
6 > Standards: EN 54 Part 12 & 17	
Beam ➤ Operating Voltage: 24 VDC	
Detectors	
➤ Detection Range At least 70 meters	
➤ Tolerance to Misalignment of beam: Detector ± 0.8°, Prism	
± 5.0°	
> Optical Wavelength: 880 nm	
➤ Operating Temperatures: -5°-40°	
➤ IP 20 or better	
➤ To be complete with Base and all accessories.	
7 Smoke > Standards: EN 54 Part 7	
Detectors ➤ Operating Voltage: 24 VDC	
> To have integrals short circuit isolator	
➤ Auto address modes	
➤ Standby Current: ≤250 μA	
Area of coverage at least 75 sq m	
➤ Indication: 360°	
➤ Operating Temperatures: -5°-40°	
➤ IP 20 or better	
To be complete with Base and all accessories	

ii. Tenderer's Technical Capacity to Carry Out the Works

The purpose of this evaluation will be to determine whether the of the bidder has the necessary professional qualifications, technical competence and experience to carry out the works.

The following Table shall be used for the evaluation:

Capability	Requirement	Compliance	Reference
Key Personnel		(Yes/ No)	Page
	O aliferation At l		
Site Manager	Qualification: At least a		
	Bachelors degree in Electrical		
	Engineering or equivalent from a		
	recognized institution with general		
	experience of at least 6 years.		
	Must be registered as a		
	Professional Engineer (PE) by the		
	Engineers Board of Kenya (EBK)		
	and must be currently licensed to		
	practice		
Site Supervisor	Qualification: At least a		
P	Diploma in relevant engineering		
	or equivalent from a recognized		
	institution with general		
	experience of at least 4 years.		
Work Experience			
Completed Projects	At least Three (3) Contracts		
dompieted 110jects	similar in nature, complexity and		
	magnitude to the project being		
	bided completed in the last		
	_		
	three (3) years		
0 : .	(Attach Completion Certificates)		
On-going projects	At least one (1) on-going projects		
	similar in nature, complexity and		
	magnitude to the project being		
	bided		
	(Attach evidence)		
Contractor's			
Tools			
Installation Tools	At least five (5) installation		
	equipment and five (5) installation		
	tools.		
	(Attach evidence of ownership or		
	lease)		
	Tools may be the following:		
	A. Earth resistance tester		
	B. Earth Loop impedance		
	tester		
	C. Phase sequence		
	D. Lux meter		
	E. Digital Multimeter		
	F. Insulation resistance tester		
	G. Phase sequence Tester		
	H. LED Lamp test Kit		
	I. Electrical Installations		
	toolbox		

PART II - WORKS REQUIR	REMENTS

BILLS OF QUANTITIES FOR ELECTRICAL INSTALLATION WORKS

A. Notes and Sample Items for Preparing a Bill of Quantities

- 1. These Notes for Preparing a Bill of Quantities are intended only as information for the Procuring Entity or the person drafting the Tender Documents. Priced Bills of Quantities shall be part and parcel of the Contract Documents.
- 2. The objectives and purpose of the Bills of Quantities are to provide sufficient information on the specifications, descriptions and quantities of Works to be performed to enable tenders to be prepared efficiently and accurately and when a contract has been entered into, to provide a priced Bill of Quantities for use in the periodic valuation of Works executed. In order to attain these objectives, Works should be itemized in the Bill of Quantities insufficient detail to distinguish between the different classes of Works, or between Works of the same nature carried out in different locations or in other circumstances which may give rise to different considerations of cost. Consistent with these requirements, the layout and content of the Bill of Quantities should be as simple and clear as possible.
- 3. The Bills of Quantities should be divided generally into the following sections:
 - a) Preambles
 - b) Preliminary items
 - c) Work Items
 - c) Day work Schedule; and
 - d) Provisional items
 - e) Summary.

4. NOTES TO PREPARING PREAMBLES

- 4.1 The Preambles should include only those items that constitute the cost of the works but would not be priced separately as they are expected to be included in the unit prices. Care should be taken to ensure that these items are not are petition of the conditions of contract. The Preambles should indicate the inclusiveness of the unit prices and should state the methods of measurement that have been adopted in the preparation of the Bill of Quantities, that are to be used for the measurement of any part of the Works. The units of measurement and abbreviations should be defined and any mandatory national units defined and described. The methods of and procedure for re- measurement should be described in the Preambles.
- 42 Units of Measurement The following units of measurement and abbreviations shall be used, unless other national units are mandatory in Kenya.

nit	Abbreviation	Unit	Abbreviation
cubic meter	m³or cu mt	millimetre	mm

- The Bills of Quantities shall be read in conjunction with the Instructions to Tenders, General and Special Conditions of Contract, Technical Specifications, and Drawings.
- 44. The quantities given in the Bills of Quantities are estimated and partly provisional and are given to provide a common basis for tendering. The basis of payment will be the actual quantities of work ordered and carried out, as measured by the Contractor and verified by the Architect and valued at the rates and prices tender in the priced

- Bills of Quantities, where applicable, and otherwise at such rates and prices as the Architect may fix within the terms of the Contract.
- 45. The rates and prices tender in the priced Bills of Quantities shall, except in so far as it is otherwise provided under the Contract, include all Constructional Plant, labour, supervision, materials, erection, maintenance, insurance, profit, taxes, and duties, together with all general risks, liabilities, and obligations set out or implied in the Contract.
- A rate or price shall be entered against each item in the priced Bill of Quantities, whether quantities are stated or not. The cost of Items against which the Contractor has failed to enter a rate or price shall be deemed to be covered by other rates and prices entered in the Bill of Quantities.
- 47. The whole cost of complying with the provisions of the Contract shall be included in the Items provided in the priced Bills of Quantities, and where no Items are provided, the cost shall be deemed to be distributed among the rates and prices entered for the related Items of Work.
- 48. General directions and descriptions of work and materials are not necessarily repeated nor summarized in the Bills of Quantities. References to the relevant sections of the Contract documents shall be made before entering prices against each item in the priced Bills of Quantities.
- 49 Provisional Sums and contingency sums included and so designated in the Bills of Quantities shall be expended in whole or in part at the direction and discretion of the Architect in accordance with Sub-Clause 13.5 and Clause 13.6 of the General Conditions of contract.
- 4.10 In preparing the Bills of Quantities, notes should be removed as they are intended to guide the person preparing the Tender Documents. The Contractor must allow in his rates for any costs associated with and complying with the requirements in the Preambles.
- 4.1 Should a tenderer/contractor not price any item in any section of the Bills of Quantities including Preliminary items, it will be assumed that he/she has spread its cost in other areas that he/she will have priced. Therefore, the item or items will be executed without any additional costs or without being treated like variations.

5. NOTES ON PREPARING BILLS OF QUANTITIES

- 5.1 The <u>Preliminary Items</u> should be limited to tangible items that should be priced by the tenderer, are identifiable and can be priced separately and included in the interim valuations precisely. Such items may include such items as site office, notice boards, and other temporary works, otherwise items such as security for the Works which are primarily part of the Contractor's obligations should be included in the Contractor's rates.
- 52 The work items in the Bills of Quantities should be grouped into sections to distinguish between those parts of the Works which by nature, location, access, timing, or any other special characteristics may give rise to different methods of construction, or phasing of the Works, or considerations of cost. Such groups could be ground excavations, structures, external works, services, etc. General items common to all parts of the Works may be grouped as a separate section in the Bill of Quantities.
- Quantities should be computed net from the Drawings, unless directed otherwise in the Contract, and no allowance should be made for bulking, shrinkage or waste. Quantities should be rounded up where appropriate.
- Where the measured items a redeemed not to be exact because of the likelihood that the scope can change during the execution of the works, such items could be subject to re-measurement, the word "provisional" should be used to identify such cases. Where whole sections of the work items fall in this class, for example foundations, they should be labelled "Provisional Quantities" or "Provisional Items" so that the Tenderer/Contractor is advised up front that such items are subject to re-measurement to done before such work is cover-up.
- All items that have not been measured and therefore not subject to tenders pricing should be listed in the Bills of Quantities as **Provisional Sums** for particular item or class of Work, which may be subject to a nominated subcontract or separate measurements at a later date during the execution of the works. For example, if it is deemed not possible to measure electrical works before going to tender because detail designs are not ready, a provisional sum can be allowed in the Bills of Quantities for "Installation of Electrical Works" to be executed later when actual design details are completed. To the extent not covered

- above, there should be in the Bills of Quantities a general provision for physical and financial contingencies made as a "Provisional Sum for Contingencies" and "Provisional Sum for Fluctuations". The inclusion of such provisional sums often facilitates budgetary approval by avoiding the need to request periodic supplementary approvals as the future need arises.
- Provisional sums to cover specialized works normally carried out by Nominated Sub Contractors should be avoided and instead Bills of Quantities of the specialized Works should be included as a section of the main Bills of Quantities to be priced by the Main Contractor. The Main Contractor should be required to indicate the name(s) of the specialized firms he proposes to engage to carry out the specialized Works as his approved domestic sub-contractors. Only provisional sums to cover specialized Works by statutory authorities should be included in the Bills of Quantities.
- 5.7 A Day work Schedule should be included if the probability of unforeseen work, outside the items included in the Bill of Quantities, is relatively high. To facilitate checking by the Procuring Entity of the realism of rates quoted by the tenderers, the Day work Schedule should normally comprise:
 - i) A list of the various classes of labor, and materials for which basic.
 - ii) Day work rates and prices for various categories of labor are to be inserted by the tenderer, together with a statement of the conditions under which the Contractor will be paid for Work executed on a Day work basis.
 - iii) A percentage to be entered by the tenderer against each basic Day work item.
 - iv) Subtotal amount for labor, materials and plant representing the Contractor's profit, overheads, supervision and other charges.
- The Summary should contain a tabulation of the separate parts of the Bills of Quantities carried forward, with provisional sums for Day work, Provisional sums and Contingencies, and provision for Total Costing. The last line should allow for tenderer to indicate any discounts before arriving at a total cost carried forward to the Form of Tender.

BILLS OF OUANTITIES

(a) Preambles

- 1. The method of measurement of completed work for payment shall be in accordance with *The Standard Method of Measurements for Building Works and Associated Civil Works for Eastern Africa* (2nd edition) of 2008 prepared by The Architectural Association of Kenya (Quantity Surveyors Chapter)
- 2. The Site is situated in KWFT Centre, Kiambere-Masaba Road Junction, Upper hill Nairobi. Access to the site shall be Kiambere or Masaba Road
- 3. Which is an existing public road. Any damage caused to the surfaces of this road shall be made good at the Contractor's expense. The Contractor shall visit the site and acquaint itself with its nature and position, the nature of the ground, substrata and other local conditions, positions of existing power, water and other extractions access roads or any other limitations that might affect his cost or progress. No claim for extras shalbe considered on account of lack of knowledge in this respect.
- 4. The Contractor shall obtain the Architect's approval on the siting of all temporary buildings, spoil heaps, temporary access path, and storage of materials. The Contractor shall also obtain the Architect approval and direction regarding the use of any materials found on the Site.
- 5. The drawings used in the preparation of these Bills of Quantities can be inspected at the offices of the Procuring Entity or Procuring Entity's Representative during normal working hours. Two sets of the Workin Prawings shall be provided to the contractor but additional copies shall be provided at a cost to be determined the Engineer.
- 6. The Contractor shall allow for the payment of all bank charges in connection with the procurement of Bank Guarantees and stamp charges in connection with this contract Agreement.
- 7. The Contractor shall carry out the various sections of the Works in such an order as the Architect May direct. The Procuring Entity reserves the right to occupy the Works by sections on completion provided that such occupation is considered to be both practical and reasonable and will not interfere with the Works. The Contractor shall allow any costs associated with such occupation.
- 8. The main Contractor will be fully responsible for paying his Sub-Contractor but the Procuring Entity reserves the right in very exceptional circumstances to make such payments direct in the interests of the project whertehe completion thereof might be jeopardized by any dispute or vicariousness between the Contractor and the Contractor involve.
- 9. The Contractor shall complete and deliver the Works in the period inserted in the Form of Tender as his timfeor completion of the Works from the date for Possession, to be agreed with the Engineer. The Contract Perioids presumed to have been calculated making due allowance for seasonal inclement weather conditions. Ncolaim for extension of time due to the normal inclement weather for this area shall be entertained.
- 10. The Contractor shall, upon receiving instructions to proceed with the Works, draw up a Programme and Progress Chart setting out the order in which the Works are to be carried out, with the appropriate dates thereof. This Chart shall be agreed with the Architect and no deviation from the order set out in it will be permitted without the written consent of the Engineer. The Contractor will be responsible for arranging the above programme with all his sub-Contractors and Specialties. The Contractor shall allow in his rates for carryinogut this exercise, and for updating it as required.
- 11. The Contractor shall submit to the Architect on the first day of each week or such longer period as the Architectrom time to time direct, a Progress Report and any information for the proceeding period, showing the progress during the period and the up-to-date cumulative progress on all important items of each section or portion of the Works.
- 12. The Contractor shall arrange for photographs of the Site to be taken by a professional photographer approved the Engineer. The Photographs shall provide a record of the Site and adjacent are as prior to the commencement of the Works and shall cover such portion of the works in progress and completion as the chiect shall direct. All prints shall be full plate size, unmounted, and marked on the reverse side with the theate of exposure, identification reference and brief description. The copyright of all photographs shall be ested in the Procuring Entity. The negatives and four prints from each negative shall be delivered to the

Architect within two weeks of exposure.

- 13. Figured dimensions are to be followed in preference to dimensions scaled from the Drawings, but whenever possible dimensions are to be taken on the Site or from the buildings. Before any work is commenced by Sub-Contractors or Specialist Firms, dimensions must be checked on the site comparable dimensions shown on the drawings. The Contractor shall be responsible for the accuracy of such dimensions.
- 14. Prior to commencement of any work the Contractor is to ascertain from the relevant Authorities the exact position, depth and level of all existing electric cables, water pipes or other services in the area and he shall make whatever provisions may be required by the Authorities concerned for the support and protection of such services. Any damage or disturbance caused to any services shall be reported immediately to the Architect and the relevant Authority and shall be made good to their satisfaction at the Contractor's expense. Where appropriate the Contractor shall open up the ground in advance of the main work by hand digging if necessary, to locate precisely the position and details of the services which are likely to affect his operations.
- 15. The Contractor shall include in his prices for the transport of materials, workmen, etc./, to and from the site of the proposed works, at such hours and by such route as are permitted by the Authorities.
- 16. The Contractor will be required to make good, at his own expense and damage he may cause to the present road surface and pavements within or beyond the boundary of the Site, during the period of the works. All existing paths, storm water channels, etc., that may be destroyed or damaged during the progress of the Works shall be reinstated by the Contractor to the satisfaction of the Engineer.
- 17. The Contractor is to allow for complying with all instructions and regulations of the Police Authorities.
- 18. All water shall be fresh, clean and pure, free from earthly, vegetable or organic matter, acid or alkaline substance in solution. The Contractor shall provide at his own risk and cost all water for use in connection with the Works, (including works of sub–contractors). If need be, he shall make arrangements with the Local Water Authority for the installation of a separate meter for all water used by him throughout the Contract and pay all cost and fees in connection therewith. He shall also provide temporary storage tanks and tubing, etc., as may be necessary, and clear away at completion.
- 19. The Contractor shall provide all artificial lighting and power for his own use on the Works, (including Sub Contractor's) including all temporary connections, wiring, fittings, etc., and clearing away on completion. The Contractor shall pay all fees and obtain all permits in connection there with.
- 20. The Contractor shall constantly keep on the Works a Literate English-speaking Agent or Representative, competent and experienced in the kind of work involved, who shall give his whole time to the superintendence of the works. (Including works of sub contractors). Such Agent or Representative shall receive on behalf of the Contractor directions and instruction from the Engineer, and such directions and instructions shall be deemed to be given to the contractor in accordance with the Conditions of Contract. The Agent shall not be replaced without the specific approval of the Engineer.
- 21. The Contractor shall ensure that the safety of his work people and all authorized visitors to the site are protected at all times. In particular, there shall be the proper provision of guard–rails to scaffolding, protection against falling materials, tools on site, dust, nail and other sharp objects. The site shall be kept tidy and clear of dangerous rubbish. The Architect shall be empowered to suspend work on site should it be considered this condition is not being observed and no claim arising from such suspension will be allowed.
- 22. They are as available to the Contractor for work yards, offices and other facilities shall be directed by the Architect and any existing features to remain shall be protected from damage throughout the Contract Period and handed back in good condition when they are vacated at the end of the Contract. If additional areas are required, the contractor shall source then at own cost.
- 23. The Contractor shall give the Architect reasonable notice of the intention to set out or take levels for any part of the Works so that arrangements may be made for checking the work. The accuracy of setting out and leveling shall be within the tolerances specified in the Specifications or on the Drawings. The checking of setting out or leveling by the Architect shall not relieve the Contractor of his duties or responsibilities under the Contract.
- 24. The Contractor must take steps necessary to safe guard and shall beheld fully responsible for any damage caused to existing and adjacent property, including buildings that are not a subject of demolition. He shall make good at his own cost damage to persons and property caused there on, and he shall indemnify the

Procuring Entity against any loss or claim that may arise.

- 25. The Contractor shall take such steps and exercise such care and diligence as to minimize nuisance arising from dust, noise or any other cause to the occupiers of the existing and adjacent property. He must provide such temporary and special screens and tarpaulins or gummy bags, hoarding, barriers, warning signs etc. as he considers necessary and sufficient for the protection of the existing and adjacent property and or prevention of nuisance etc. as directed by Engineer.
- 26. The Contractors attention is drawn to the standards levy order which was amended on 15thOctober 1998.Legal notice No.154 of 1998. The Contractor is required to pay a monthly level of 0.2% of his factory price of construction works with effect from January 1999. Tenderer shall allow for this in the build-upo f his rates.
- 27. The Contractor shall provide temporary sheds, offices mess rooms, sanitary, accommodation and other temporary buildings for the use of the contractor and sub-contractors, including lighting furniture equipment and attendance.
- 28. Contractor shall provide/build labor camp sat areas to be agreed with the Engineer. Labor camps shall be complete with sanitary accommodation and fencing gates.
- 29. The Contractor must provide the necessary toilet facilities to the requirement and satisfaction of the Health Authorities and maintain the same in a thoroughly clean and sanitary condition and pay all conservancy fees during the period of the Works and remove when no longer required.
- 30. The Contractor shall provide at his own risk and cost all watching and lighting as necessary to safeguard the Works, Plant and materials against damage and theft.
- 31. The Contractor shall provide all necessary hoists, tackle, plant, equipment, vehicles, tools and appliances of every description for the due and satisfactory completion of the Works and shall remove the same on completion. All such plant, tools and equipment shall comply with all regulations in force throughout the period of the Contract and shall be altered or adopted during the Contract period as may be necessary to comply with any amendments in or additions to such regulations.
- 32. Provide, erect and maintain all necessary scaffolding, sufficiently strong and efficient for the due performance of the works, including Sub-Contract Works, provide special scaffolding as required by Sub-Contractors, alter and adopt all scaffolding as and when required during the Works, and remove on completion. No scaffolding is measured here in after and the Contractor must allow in his rates for this.
- 33. The Contractor shall take all necessary precautions such as temporary fencing, hoarding fans, planked footways, guard–rails gantries screen, etc., for the safe custody of the Works, materials and public protection and adjacent properties.
- 34. Cover up all and protect from damage, including damage from inclement weather, all finished work and unfixed materials, including that of Sub-Contractors, etc., to the satisfaction of the Architect until the completion of the Contract.
- 35. The Contractor shall, after completion of the works, at his own expense, remove and clear away all surplus excavated demolition materials, plant, rubbish and unused materials and shall leave the whole of the Site and Works in a clean and tidy state to the satisfaction of the Engineer, sheds, camps, etc. Particular care shall be taken to leave clean all floors and windows and tore move all paint and cement all rubbish and dirt as it accumulates. The Contractor is to find his own dump and shall pay all charges in connection there with.
- 36. Concrete test cubes shall be prepared in a set of three, as described including testing fees, labor and materials, making molds, transport, handling, etc. Allow in your rates for making at least four cubes on each occasion, from different batches; the concrete being taken from the point of deposit.
- 37. The Contractors hall furnish at the earliest possible opportunity before work commences, and at his own cost, any samples of materials and workmanship that may be called for by the Architect for the approval or rejection, and any further samples in the case of rejection, until such samples are approved by the Engineer. Such samples, when approved, shall be the minimum standard for the work to which they apply. The procedure for submitting samples of materials for testing or approval and the method of marking for identification shall be as laid down by the Engineer. The Contractor shall allow in his Tender for such samples and tests, including those in connection with his Sub-Contractors work.

- 38. The Contractors attention is drawn to the Finance Bill of the year 2000/2001 on withholding tax on contractual payment section 35(7)(i)(ii) which became effective on 1st July 2000. A 3% withholding tax will be applicable to all interim payments exceeding Kshsfor work done in respect of building or civil works. The contractor shall allow for any costs arising resulting there from in the build-up of rates.
- 39. Blasting will only be allowed with the express permission of the Architect in writing. All blasting operations shall be carried out at the Contractor's sole risk and cost, in accordance with any Government regulations in force for the time being, and any special regulations laid down by the Architect governing the use and storage of explosives.
- 40. The National Construction Authority is a state corporation established under the national construction authority Act No.14 of 2011. The broad Mandate of the Authority is to oversee the construction industry and coordinate its development. The National Construction Authority Regulations 2014 with an effective date of 6thJune 2014, regulation 25, Allow 0.5% of the tender sum/contract sum for construction levy.
- 41. The Contractor attention is drawn to Finance Bill of 1993 where VAT was introduced in all contracts for construction services. The tenderer is also drawn to VAT Act Cap 476 clause 19(9). The tenderer must allow for VAT 1.19 as instructed elsewhere.
- 42. The contractor shall allow and pay for all insurance to cover risks and indemnities required Items 17 and 18 of the Conditions of contract and also specified in the Special Conditions of Contract.

Statement of Compliance

a)	I confirm compliance of all clauses of the General Conditions, General Specifications and Particular Specifications in this tender.
b)	I confirm I have not made and will not make any payment to any person, who can be perceived as an inducement to win this tender.
Signed	Ifor and on behalf of the Tenderer
Date:	
Officia	al Rubber Stamp:

BILL NO. 1 - PRELIMINARY ITEMS

ITEM No.	DESCRIPTION	AMOUNT
1.	[OPTIONAL] The Contractor shall provide, or erect and maintain an approved lock-up office for the sole use of the Engineer and his own site staff. The office, which will have a total floor area of not less than	
	4 No. desks with chairs; 1 No. large table with sufficient number of chairs; drawing table along the full length of one side with plan drawers and drawing stools: 4 No. waste paper baskets: sufficient number of pin boards: and any additional furniture and fittings as may reasonably be required during the Contract period. The Contractor shall provide the Architect and site staff with computer sets or laptops, printers and telephones all that are necessary for project use.	
	The office furniture and equipment shall all be to the approval of the Engineer. The Cotractor shall also provide all labor, equipment and consumable stores equipment throughout the currency of the contract.	
2	[OPTIONAL] Cotractor shall provide a house for Engineers site agent, which shall be one bedroomed temporary house with a sitting room, toilet, bathroom and a kitchen complete with electrical and sanitary installations and provide maintenance and paying of bills of water and electricity up to and including end of the contract period.	
3	[OPTIONAL] Provide a signboard not less thansquare meters in size of a design type, and with lettering and coloring and in a position approved by the Engineer. The signboard shall be for the display of the Main Contractor's name and the names of all his Sub-Contractors, with the Procuring Entity's name painted thereon. All Consultants names be printed in letters not exceeding 50 mm high. No other signboard or advertising shall be allowed. The signboard shall be fully maintained during the Contract Period and shall be pulled down and removed at the end of the contract.	
4	Scope of contract works; The contractor shall supply, deliver, unload, hoist, fix, test, commission and hand-over in satisfactory working order the complete installations specified hereinafter and/or as shown on the Contract Drawings attached hereto, including the provision of labour, transport and plant for unloading material and storage, and handling into position and fixing, also the supply of ladders, scaffolding the other mechanical devices to plant, installation, painting, testing, setting to work, the removal from site from time to time of all superfluous material and rubbish caused by the works. The Cotractor shall supply all accessories, whether of items or equipment	
	specified by the Builders Works Contractor but to be fixed and commissioned under this contract.	
5	Samples and materials generally: The Cotractor shall, when required, provide for approval at no extra cost, samples of all materials to be incorporated in the works. Such samples, when approved, shall be retained by the Engineer and shall form the standard for all such materials incorporated.	

Supervision by Engineer and Site Meetings: - A competent Project Engineer appointed by the Engineer as his representative shall supervise the Contract works. The Project Engineer shall be responsible for issuing all the site instructions in any variations to the works and these shall be delivered through the Contractor with the authority of the Project Manager. Any instructions given verbal shall be confirmed in writing. The project engineer and (or) the Engineer shall attend management meetings arranged by the Project Manager and for which the Cotractor or his representative shall also attend. For the purpose of supervising the project, provisional sums are provided to cover for transport and allowances. The Cotractor shall in his tender allow for the provision of management meetings and site inspections, as instructed by the Engineer, and also profit and attendance on these funds. The funds shall be expended according to Project Manager's instructions to the contractor. Maintenance Manual Upon Practical Completion of the Sub-contract Works, the Sub-contractor shall furnish the Engineer four copies of a Maintenance Manual relating to the installation forming part of all of the Sub-contract Works.	200,000.00
Supervision by Engineer and Site Meetings: - A competent Project Engineer appointed by the Engineer as his representative shall supervise the Contract works. The Project Engineer shall be responsible for issuing all the site instructions in any variations to the works and these shall be delivered through the Contractor with the authority of the Project Manager. Any instructions given verbal shall be confirmed in writing. The project engineer and (or) the Engineer shall attend management meetings arranged by the Project Manager and for which the Cotractor or his representative shall also attend. For the purpose of supervising the project, provisional sums are provided to cover for transport and allowances. The Cotractor shall in his tender allow for the provision of management meetings and site inspections, as instructed by the Engineer, and also profit and attendance on these funds. The funds shall be expended according to Project Manager's instructions to the contractor.	200,000.00
Supervision by Engineer and Site Meetings: - A competent Project Engineer appointed by the Engineer as his representative shall supervise the Contract works. The Project Engineer shall be responsible for issuing all the site instructions in any variations to the works and these shall be delivered through the Contractor with the authority of the Project Manager. Any instructions given verbal shall be confirmed in writing. The project engineer and (or) the Engineer shall attend management meetings arranged by the Project Manager and for which the Cotractor or his representative shall also attend. For the purpose of supervising the project, provisional sums are provided to cover for transport and allowances. The Cotractor shall in his tender allow for the provision of management meetings and site inspections, as instructed by the Engineer, and also profit and attendance on these funds. The funds shall be expended according to	200,000.00
Supervision by Engineer and Site Meetings: - A competent Project Engineer appointed by the Engineer as his representative shall supervise the Contract works. The Project Engineer shall be responsible for issuing all the site instructions in any variations to the works and these shall be delivered through the Contractor with the authority of the Project Manager.	200,000.00
contractor as a correct record of the installation of the Sub-contract Works.	
Record Drawings, may, subject to the approval of the Engineer, include approved Working Drawings adjusted as necessary and certified by the Sub-	
During the execution of the Sub-contract Works the Sub-contractor shall, in a manner approved by the Engineer record on Working or other Drawings at site all information necessary for preparing Record Drawings of the installed Sub-contract Works. Marked-up Working or other Drawings and other documents shall be made available to the Engineer as he may require for inspection and checking.	
Record Drawings (As Installed) drawings	
Working Drawings: The Cotractor shall prepare such Working Drawings. Three copies of all working drawings shall be submitted to the Engineer for approval. One copy of the working drawings submitted to the Engineer for approval shall be returned to the contractor indicating approval or amendment therein.	
The Contract Drawings are not intended to be Working Drawings and shall not be used unless exceptionally they are released for this purpose	
Contract Drawings: The Contract Drawings when read in conjunction with the text of the Specification, have been completed in such detail as was considered necessary to enable competitive tenders to be obtained for the execution and completion of the Sub-contract works.	
Details of the lettering of the labels and the method of mounting or supporting shall be forwarded to the Engineer for approval prior to manufacture.	
Identification of plant components: The Cotractor shall supply and fix identification labels to all plant, starters, switches and items of control equipment including valves, with white traffolyte or equal labels engraved in red lettering denoting its name, function and section controlled. The labels shall be mounted on equipment and in the most convenient positions. Care shall be taken to ensure the labels can be read without difficulty. This requirement shall apply also to major components of items of control equipment.	
	identification labels to all plant, starters, switches and items of control equipment including valves, with white traffolyte or equal labels engraved in red lettering denoting its name, function and section controlled. The labels shall be mounted on equipment and in the most convenient positions. Care shall be taken to ensure the labels can be read without difficulty. This requirement shall apply also to major components of items of control equipment. Details of the lettering of the labels and the method of mounting or supporting shall be forwarded to the Engineer for approval prior to manufacture. Contract Drawings: The Contract Drawings when read in conjunction with the text of the Specification, have been completed in such detail as was considered necessary to enable competitive tenders to be obtained for the execution and completion of the Sub-contract works. The Contract Drawings are not intended to be Working Drawings and shall not be used unless exceptionally they are released for this purpose Working Drawings: The Cotractor shall prepare such Working Drawings. Three copies of all working drawings shall be submitted to the Engineer for approval. One copy of the working drawings submitted to the Engineer for approval shall be returned to the contractor indicating approval or amendment therein. Record Drawings (As Installed) drawings During the execution of the Sub-contract Works the Sub-contractor shall, in a manner approved by the Engineer record on Working or other Drawings at site all information necessary for preparing Record Drawings of the installed Sub-contract Works. Marked-up Working or other Drawings and other documents shall be made available to the Engineer as he may require for inspection and checking. Record Drawings, may, subject to the approval of the Engineer, include

	The Engineer reserves the right to inspect and test or witness of all manufactured plant equipment and materials.	
	The right of the Engineer relating to the inspection, examination and testing of plant during manufacture shall be applicable to Insurance companies and inspection authorities so nominated by the Engineer.	
	The Cotractor shall give two weeks' notice to the Engineer of his intention to carry out any inspection or tests and the Engineer or his representative shall be entitled to witness such tests and inspections	
	Six copies of all test certificates and performance curves shall be submitted as soon as possible after the completion of such tests, to the Engineer for his approval.	
	Plant or equipment which is shipped before the relevant test certificate has been approved by the Engineer shall be shipped at the Cotractor's own risk and should the test certificate not be approved new tests may be ordered by the Engineer at the contractor's expense.	
13	Testing and Inspection -Installation	
	Allow for testing each section of the contract Works installation as described hereinafter to the satisfaction of the Engineer.	
14	Initial Maintenance	
	The Cotractor shall make routine maintenance once a month during the liability for the Defects Period and shall carry out all necessary adjustments and repairs, cleaning and oiling of moving parts. A monthly report of the inspection and any works done upon the installation shall be supplied to the Engineer.	
	The Cotractor shall also provide a 24 -hour break-down service to attend to faults on or malfunctioning of the installation between the routine visits of inspection.	
	The Cotractor shall allow in the contract Sum of the initial maintenance, inspection and break-down service and shall provide for all tools, instruments, plant and scaffolding and the transportation thereof, as required for the correct and full execution of these obligations and the provision, use or installation of all materials as oils, greases, sandpaper, etc., or parts which are periodically renewed such as brake linings etc., or parts which are faulty for any reason whatsoever excepting always Acts of God such as storm, tempest, flood, earthquake and civil revolt, acts of war and vandalism	
15	Protection	
	The Cotractor shall adequately cover up and protect his own work to prevent injury and also to cover up and protect from damage all parts of the building or premises where work is performed by him under the Contract.	
16	PAYMENT FOR MATERIALS ON SITE	
	All materials for incorporation in the works must be stored on site before payment is effected, unless specifically exempted by the Project Manager. This is to include materials of the Contractor, nominated sub-Contractors and nominated suppliers.	
17	INSURANCE The Contractor shall insure as required in the Conditions of contract by production of an insurance Policy or and Insurance Certificate that the provision of the foregoing Insurance Clause have been complied with in all respects. Thereafter the "PROJECT MANAGER" shall from time to time ascertain that the premiums are duly paid up by the Contractor, who, if called upon to do so, shall produce receipted premium renewals for the "PROJECT MANAGER" is inspection.	
18	PROGRESS CHART/WORKS PROGRAMME. The Contractor shall provide within two weeks of Possession of Site and in agreement	

	with the "PROJECT MANAGER" a Progress Chart for the whole of the works	
	including the works of Sub- Contractors; one copy to be handed to the "PROJECT	
	MANAGER" and a further copy to be retained site. Progress to be recorded and chart	
	to be amended as necessary as the work proceeds.	
10	SANITATION OF THE WORKS	
19	The Sanitation of the works shall be arranged and maintained by the Contractor to the	
	satisfaction of the Government and/or Local Authorities, Labour Department and the	
	"PROJECT MANAGER"	
20	WATER AND ELECTRICITY SUPPLY FOR THE WORKS	
20	The Contractor shall provide at his own risk and cost all necessary water, electric light	
	and power required for use in the works. The Contractor must make his own	
	arragements for connection to the nearest suitable water main and for metering the	
	water used. He must also provide temporary tanks and meters at his own cost and clear	
	away when no longer required and make good on completion to the entire satisfaction	
	of the "PROJECT MANAGER" The Contractor shall pay all charges in connection	
	herewith. No guarantee is given or implied that sufficient water will be available from	
	from mains and the Contractor must make his own arrangements for augmenting this	
	supply at his cost.	
2.1	EXISTING PROPERTY.	
21	The Contractor shall take every precaution to avoid damage to all existing property	
	including roads, cables, drains and other services and he will be held responsible for	
	and shall make good all such damage arising from the execution of this contract at his	
	own expense to the satisfaction of the "PROJECT MANAGER"	
	SECURITY OF WORKS ETC.	
22	The Contractor shall be entirely responsible for the security of all the works, stores,	
	materials, plant, personnel, etc., both his own and sub-contractors' and must provide all	
	necessary watching, lighting and other precautions as necessary to ensure security	
	against theft, loss or damage and the protection of the public.	
	GOVERNMENT ACTS REGARDING WORKPEOPLE ETC.	
23	Allow for complying with all Government Acts, Orders and Regulations in connection	
	with the employment of Labour and other matters related to the execution of the works.	
	In particular the Contractor's attention is drawn to the provisions of the Factory Act	
	1950 and his tender must include for all costs arising or resulting from compliance	
	with any Act, Order or Regulation relating to Insurances, pensions and holidays for	
	workpeople or to the safety, health and welfare of the workpeople. The Contractor	
	must make himself fully acquainted with current Acts and Regulations, including	
	Police Regulations regarding the movement, housing, security and control of labour,	
	labour camps, passes for transport, etc. It is important that the contractor, before	
	tendering, shall obtain from the relevant Authority the fullest information regarding all	
	such regulations and/or restrictions which may affect the organisation of the works,	
	supply and control of labour, etc., and allow accordingly in his tender. No claim in	
	respect of want of knowledge in this connection will be entertained.	
24	STORAGE OF MATERIALS	
24	The Contractor shall provide at his own risk and cost where directed on the site	
	weatherproof lockup sheds for the safe storage and custody of materials for the works	
	and for the use of workmen engaged thereon and shall remove such sheds and make	
	good damaged or disturbed surfaces upon completion to the satisfaction of the	
	"PROJECT MANAGER". Nominated Sub-Contractors are to be made liable for the	
	cost of any storage accommodation provided especially for their use.	
25	PERFORMANCE BOND	
25	A bond of 5% of the contract sum will be required in accordance with Conditions of	
	Contract. No payment will be made without the required performance security.	
	TOTAL CARRIED TO GRAND SUMMARY	

BILL NO. 2 - ELECTRICAL INSTALLATIONS WORKS SCHEDULE NO. 1 - 3rd Floor

	DULE NO. 1 - 3rd Floor	ı _			
Item	Description	Qty	Unit	Rate (Ksh)	Amount (Ksh)
	Supply, install, test and commission the following ;-				
	•				
	All cables should be as East African Cables, Metsec or approved equivalent . All conduits should be as HG Metro Plastics or approved equivalent.)- ALL ELECTRICAL MATERIALS AND FITTINGS SHOULD BE				
	ALL PRICES MUST BE VAT INCLUSIVE:				
	LIGHTING POINTS				
1.01	Rearrangment and shifting of exisiting electrical fittings and accessories as appropriate in the newly defined/partitioned office spaces / partitions	1	LOT		
1.02	Carefully remove, store and arrange for handing over to client of any unutilised exisiting electrical fittings and accessories.	1	LOT		
1.03	Lighting points wired in 1.5 mm ² SC CU cables drawn in concealed 20mm diameter HG P.V.C conduits for:-				
	a) one way switching	50	No.		
	b) two way switching	15	No.		
	d) Unswitched	16	No		
	SWITCHES				
1.04	10Amps, ARCHITRAVE switch plate complete with pattress box and all accessories,(allow for choice of finished colour by Engineer, Architect, Client) as SCHNEIDER, LEGRAND, MK or approved equivalent as				
	a) one gang one way	18	No.		
	b)two gang one way	1	No.		
	c) two gang 2 way	2	No.		
	f) one gang 2 way	10	No.		
1.05	Occupancy Sensor as PHILIPS or approved equivalent and as described in Technical Specifications.	10	No.		
	SUB TOTAL C/F TO NEXT PAGE				
	, -				l

SCHEDULE NO. 1 CONT'D - 3rd Floor

	SCHEDULE NO. 1 CONT'D		Hoor		
Item	Description	Qty	Unit	Rate (Ksh)	Amount (Ksh)
	Supply, install, test and commission the following ;-				
	SUBTOTAL B/F FROM PREVIOUS PAGE				
	LIGHTING FITTINGS				
1.06	Lighting fittings complete with bulbs, tubes or lamps as PHILIPS or approved equivalent and as specified in technical/particular specification, as follows:-				
	a) TYPE A- Florescent	1	No.		
	b) PANEL	30	No.		
	c) TYPE C downlighter	15	No.		
	d) DITTO But with 3 hours Emergency Kit	10	No.		
	e) TYPE E thorn club	15	No.		
	f) TYPE G exit	6	No.		
	g) TYPE K pendant	4	No		
	SOCKET OUTLETS AND OTHER POWER POINTS				
1.07	13 Amps socket outlet points wired ring comprising of 3x2.5 mm sq. single core PVCI copper cables drawn in concealed 25mm HG PVC conduits and steel Trunking.	20	No.		
1.08	13 Amps Clean Power socket outlet points wired ring comprising of 3x2.5 mm sq. single core PVCI copper cables drawn in concealed 25mm HG PVC conduits and steel Trunking.	22	No.		
1.09	13 Amps. Moulded plate switched socket outlet with neon indicator as SCHNEIDER, LEGRAND, MK or approved equivalent				
	a) twin, Standard outlets and finishes	20	No.		
	b) twin with universal ports and USB outlets	0	No.		
	c) clean power sockets clearly labelled	22	No.		
	CUR TOTAL C/F TO NEVT DAGE				
SUB TOTAL C/F TO NEXT PAGE					

SCHEDULE NO. 1 CONT'D - 3rd Floor

	SCHEDULL NO. 1 CONT D		<u> </u>	l		
Item	Description	Qty	Unit	Rate (Ksh)	Amount (Ksh)	
	Supply, install, test and commission the following ;-					
	SUBTOTAL B/F FROM PREVIOUS PAGE					
1.10	Airtight FLOORBOX/PEDESTAL complete with wiring/cabling and fittings for 4No twin sockets, 4No data & telephone dual plate and 1 No HDMI 1, No VGA connectors complete with all accessories.	2	No.			
1.11	Hand drier/shower/undersink heater/Air conditioner/Signage point comprising wiring in 3x4.0mm ² PVC-SC-CU cables in concealed PVC conduits	2	No.			
1.12	20A DP switch with LED indicator as SCHNEIDER, LEGRAND, MK or approved equivalent for items above	2	No.			
1.13	Cooker Unit power points comprising wiring in 3x6mm2 PVC/SC/CU cables drawn in 32mm diameter HG/PVC conduit complete with all necessary accessories	1	No.			
1.14	45A Cooker control unit complete with 13A socket outlet and pilot lamps as SCHNEIDER, LEGRAND, MK or approved equivalent.	1	No.			
1.15	Cooker Connecter for above item	1	No.			
				-		
	<u>DISTRIBUTION BOARDS</u>					
1.16	6 ways TP&N, flush mounted Distribution Board complete with 125A integral isolator as SCHNEIDER, LEGRAND, MK or approved equivalent complete with all accessories but excluding MCBs	1	No.			
1.17	12 ways SPN, SURFACE mounted Consumer Unit complete with 100A integral isolator as SCHNEIDER, LEGRAND, MK or approved equivalent complete with all accessories but excluding MCBs.	2	No.			
	SUB TOTAL C/F TO NEXT PAGE					

SCHEDULE NO. 1 CONT'D - 3rd Floor

Item	Description	Qty	Unit	Rate	Amount
	Supply, install, test and commission the following ;-			(Ksh)	(Ksh)
	SUBTOTAL B/F FROM PREVIOUS PAGE				
1.18					
	(a) 10A, SP	5	No.		
	(b) 20A, SP	30	No.		
	(c) 30A, SP	8	No.		
	(c) 45A, SP	2	No.		
	(e) Blanking plates	2	No.		
1.19	3 cores 16 mm2 unarmored cable from Distribution Board to Consumer Unit.	40	LM		
1.20	5 core 25 mm2 unarmored cable from LV Board in duct to DB	25	LM		
	PROVISIONS				
1.21		90	No.		
1.22	CCTV/Access control points comprising of 25 mm diameter conduit and draw wire	20	No.		
	TRUNKING				
1.23	200x50mm two compartment Powder coated, antirusting trunking as per details shown complete with covers, bends, face plates for both power sockets and data paltes and all fixing accessories. The trunking to angular section fixed at skirting level. Allow for colour change to client's detail.	75	LM		
	FIRE ALARM SYSTEM				
1.24	Rearrangement of exisiting fire alarm components	1	Item		
1.25	Fire alarm points wired in 3x2.5mm2 Heat resistant SC PVC copper cables drawn in concealed HG PVC conduits	29	No		
1.26	Intelligent addressible LED flushing sounder beacon complete with all necessary accessories as EATON or approved equivalent.	2	No		
1.27	Intelligent addressible Smoke detectors/Heat detector complete with all necessary accessories as EATON or approved equivalent.	25	No		
1.28	Intelligent addressible Fire break glass Manual call point unit as EATON or approved equivalent complete with all necessary accessories	2	No		
	SUB TOTAL C/F TO GRAND SUMMARY PAGE	l	<u> </u>		

BILL NO. 2 - ELECTRICAL INSTALLATIONS WORKS SCHEDULE NO.2 - 4th Floor

Item	Dule NO.2 - 4th Floor Description	Otv	Unit	Data	Amount (Ksh)
цеш	Description	Qty	Offic	Rate (Ksh)	Amount (KSH)
	Supply, install, test and commission the following ;-				
	All cables should be as East African Cables, Metsec or approved equivalent . All conduits should be as HG Metro Plastics or approved equivalent.)- ALL ELECTRICAL MATERIALS AND FITTINGS SHOULD BE				
	ALL PRICES MUST BE VAT INCLUSIVE:				
	<u>LIGHTING POINTS</u>				
2.01	Rearrangment and shifting of exisiting electrical fittings and accessories as appropriate in the newly defined/partitioned office spaces / partitions	1	LOT		
2.02	Carefully remove, store and arrange for handing over to client of any unutilised exisiting electrical fittings and accessories.	1	LOT		
2.03	Lighting points wired in 1.5 mm ² SC CU cables drawn in concealed 20mm diameter HG P.V.C conduits for:-				
	a) one way switching	90	No.		
	b) two way switching	60	No.		
	d) Unswitched	38	No		
	SWITCHES				
2.04	10Amps, ARCHITRAVE switch plate complete with pattress box and all accessories, (allow for choice of finished colour by Engineer, Architect, Client) as SCHNEIDER, LEGRAND, MK or approved equivalent as				
	a) one gang one way	20	No.		
	b)two gang one way	10	No.		
	c) two gang 2 way	15	No.		
	f) one gang 2 way	5	No.		
2.05	Occupancy Sensor as PHILIPS or approved equavalent and as described in Technical Specifications.	15	No.		
	SUB TOTAL C/F TO NEXT PAGE				

SCHEDULE NO. 2 CONT'D - 4th Floor

Item	Description			Data	Amount (Vch)
цеш	Description	Qty	Unit	Rate (Ksh)	Amount (Ksh)
	Supply, install, test and commission the				
	following ;-				
	SUBTOTAL B/F FROM PREVIOUS PAGE				
	<u>LIGHTING FITTINGS</u>				
2.06	Lighting fittings complete with bulbs, tubes or				
	lamps as PHILIPS or approved equivalent and				
	as specified in technical/particular specification,				
	as follows:-				
	a) TYPE A- Florescent	1	No.		
	b) TYPE B Spotlight	18	No.		
	c) PANEL	54	No.		
	d) TYPE C downlighter	45	No.		
	e) DITTO But with 3 hours Emergency Kit	20	No.		
	f) TYPE E thorn club	28	No.		
	g) TYPE G exit	12	No.		
	h) TYPE K pendant	8	No		
	i) LED STRIP	20	LM		
	j) Mirror lights	2	No		
	k) Shaver Units	2	No		
	SOCKET OUTLETS AND OTHER POWER				
	POINTS				
2.07	13 Amps socket outlet points wired ring				
	comprising of 3x2.5 mm sq. single core PVCI	25	NI -		
	copper cables drawn in concealed 25mm HG	35	No.		
	PVC conduits and steel Trunking.				
2.08	13 Amps Clean Power socket outlet points				
	wired ring comprising of 3x2.5 mm sq. single	- 4	No		
	core PVCI copper cables drawn in concealed	54	No.		
	25mm HG PVC conduits and steel Trunking.				
2.09	13 Amps. Moulded plate switched socket outlet				
	with neon indicator as SCHNEIDER, LEGRAND,				
	MK or approved equivalent				
	a) twin, Standard outlets and finishes	15	No.		
	b) twin with universal ports and USB outlets	10	No.		
	c) clean power sockets clearly labelled	54	No.		
	d) Twin, USB, Decorative polished finishes as				
	Silver, Bronze, Chrome or a combined colour to	10	No.		
	clients preference and approval				
	SUB TOTAL C/F TO NEXT PAGE	•	. L		
	SUB TOTAL C/F TO NEXT PAGE				

SCHEDULE NO. 2 CONT'D - 4th Floor

Item	Description	Qty	Unit	Rate (Ksh)	Amount (Ksh)
	Supply, install, test and commission the following ;-				
	SUBTOTAL B/F FROM PREVIOUS PAGE				
2.10	Airtight FLOORBOX/PEDESTAL complete with wiring/cabling and fittings for 4No twin sockets, 4No data & telephone dual plate and 1 No HDMI 1, No VGA connectors complete with all accessories.	10	No.		
2.11	Panic alarm point complete with, HDMI, VGA, LAN outlet points and plates and cabling from the various control points to airtight floor box ,mounting kits and all other accessories	2	No.		
2.12	Hand drier/shower/undersink heater/Air conditioner/Signage point comprising wiring in 3x4.0mm ² PVC-SC-CU cables in concealed PVC conduits	10	No.		
2.13	20A DP switch with LED indicator as SCHNEIDER, LEGRAND, MK or approved equivalent for items above	10	No.		
2.14	Cooker Unit power points comprising wiring in 3x6mm2 PVC/SC/CU cables drawn in 32mm diameter HG/PVC conduit complete with all necessary accessories	1	No.		
2.15	45A Cooker control unit complete with 13A socket outlet and pilot lamps as SCHNEIDER, LEGRAND, MK or approved equivalent.	1	No.		
2.16	Cooker Connecter for above item	1	No.		
2 17	DISTRIBUTION BOARDS				
2.17	6 ways TP&N, flush mounted Distribution Board complete with 125A integral isolator as SCHNEIDER, LEGRAND, MK or approved equivalent complete with all accessories but excluding MCBs	2	No.		
2.18	12 ways SPN, SURFACE mounted Consumer Unit complete with 100A integral isolator as SCHNEIDER, LEGRAND, MK or approved equivalent complete with all accessories but excluding MCBs.	2	No.		
	SUB TOTAL C/F TO NEXT PAGE				

Item	Description	Qty	Unit	Rate (Ksh)	Amount (Ksh)
	Supply, install, test and commission the following ;-				
	SUBTOTAL B/F FROM PREVIOUS PAGE				
2.19	MCB's for item above				
	(a) 10A, SP	5	No.		
	(b) 20A, SP	30	No.		
	(c) 30A, SP	8	No.		
	(c) 45A, SP	2	No.		
	(e) Blanking plates	2	No.		
2.20	3 cores 16 mm2 unarmored cable from Distribution Board to Consumer Unit.	40	LM		
2.21	5 core 25 mm2 unarmored cable from LV Board in duct to DB	25	LM		
	PROVISIONS				
2.22	Data/Telephone/TV/WIFI point comprising of concealed 20 mm dia. HG PVC conduits plus draw wire.	90	No.		
2.23	CCTV/Access control points comprising of 25 mm diameter conduit and draw wire	20	No.		
	TRUNKING				
2.24	200x50mm two compartment Powder coated, antirusting trunking as per details shown complete with covers, bends, face plates for both power sockets and data paltes and all fixing accessories. The trunking to angular section fixed at skirting level. Allow for colour change to client's detail.	150	LM		
	FIRE ALARM SYSTEM				
2.25	Rearrangment of exisiting fire alarm components	1	Item		
2.26	Fire alarm points wired in 3x2.5mm2 Heat resistant SC PVC copper cables drawn in concealed HG PVC conduits	47	No		
2.27	Intelligent addressable LED flushing sounder beacon complete with all necessary accessories as EATON or approved equivalent.	3	No		
2.28	Intelligent addressable Smoke detectors/Heat detector complete with all necessary accessories as EATON or approved equivalent.	40	No		
2.29	Intelligent addressable Fire break glass Manual call point unit as EATON or approved equivalent complete with all necessary accessories	3	No		
2.30	2 loop, Intelligent addressable Fire alarm control panel complete with Battery and charger as EATON or approved equivalent	1	No		
	SUB TOTAL C/F TO GRAND SUMMARY PAGE	<u> </u>	<u> </u>		

Item	Description	Qty	Unit	Rate (KShs)	Amount (KShs)
3.01	Provisional sum for relevant TESTING AND COMMISSIONING TOOLS	1	Item	50,000	50,000
3.01a	Allow for VAT on item 3.01 above	1	Item		
3.01b	Allow for profit and attendance on item 3.01 above%	1	Item		
3.02	Provisional sum for Engineer's STATIONERY	1	Item	200,000	200,000
3.02a	Allow for VAT on item 3.02 above	1	Item		
3.02b	Allow for profit and attendance on item 3.02 above%	1	Item		
3.03	Provisional sum for Supervision and CPD Training for Electrical Engineers	1	Item	100,000	100,000
3.02a	Allow for VAT on item 3.03 above	1	Item		
3.02b	Allow for profit and attendance on item 3.03 above %	1	Item		
	SUB-TOTAL FOR PROVISIONAL SUMS (GRAND SUMMARY I		ED FO	RWARD TO	

GRAND SUMMARY

SUMMARY ITEMS	PAGE	AMOUNT
BILL NO. 1: Preliminary Items		
Bill no. 2: Work Items- Electrical Installation Works		
i. SCHEDULE NO. 1 - 3rd Floor		
ii. SCHEDULE NO. 2 - 4th Floor		
Bill No.3: Provisional Sums		
Subtotal for Bills no. 1-3		
Allow for Discounts ⁱ		
TOTAL TENDER PRICE CARRIED FORWARD TO BUILDERS WORKS GRAND SUMMARY		

(i) If a percentage used, it should be indicated on which Bill No. items but not on Bill No.3 – Provisional Sums.

GRAND TOTAL OF PRICES CARRIED FORWARD TO BUILDERS WORKS GRAND SUMMARY					
Foreign currency, if any, on which the Tender is based on					
Exchange rate applied(But contractor will be paid in					
Kenya Shillings)					
Total amount in words: Kenya Shillings					
Signed by Tenderer					
P.I.NVAT Reg. No					
Date					
Official rubber stamp					
Signed by Witness					
Name of Witness					
Address					
Date					

SCHEDULE OF UNIT RATES

- 1. The tenderer shall insert unit rates against the items in the following schedules and may add such other items as he considers appropriate.
- 2. The unit rates shall include for supply, transport, insurance, delivery to site, storage as necessary, assembling, cleaning, installing, connecting, profit and maintenance in defects liability and any other obligation under this contract.
- 3. The unit rates will be used to assess the value of additions or omissions arising from authorised variations to the contract works.
- 4. Where trade names or manufacturer's catalogue numbers are mentioned in the specification, the reference is intended as a guide to the type of article or quality of material required. Alternative brands of equal and approved quality will be accepted.

FORM G SCHEDULE OF UNIT RATES (Mandatory, to be filled by the Tenderer)

NO	DESCRIPTION	UNIT RATE (KSHS)
2	PVC/SWA/PVC Copper cables per metre a) 2.5mm sq. 2 core b) 4.0 mm sq 4 core c) 10 mm sq 4 core d) 16.0 mm sq 4 core e) 25.0 mm sq 4 core f) 35.0 mm sq 4 core g) 50 mm sq 4 core h) 70 mm sq 4 core	
3	IP 65 rated Isolators as KATKO, 3 Phase a) 20A b) 32A c) 63A d) 100A e) 200A	
4	Manual Bypass Switches as KATKO a) 30A TP b) 63A TP c) 100A TP	
5	Distribution Boards a) 16 Ways TPN b) 9 Ways TPN	
6	Industrial Sockets outlets, 5 pin a) 20A b) 32A	
	Industrial Sockets outlets, 3 pin a) 20A b) 32A	

SPECIFICATIONS

A. GENERAL SPECIFICATIONS OF MATERIALS AND WORKS

2.1	General
2.2	Standard of Materials
2.3	Workmanship
2.4	Procurement of Materials
2.5	Shop Drawings
2.6	Record Drawings
2.7	Regulations and Standards
2.8	Setting out Works
2.9	Position of Electrical Plant and Apparatus
2.10	M.C.B Distribution Panels and Consumer Units
2.11	Fused Switchgear and Isolators
2.12	Conduits and Conduit Runs
2.13	Conduit Boxes and Accessories
2.14	Labels
2.15	Earthing
2.16	Cables and Flexible Cords
2.17	Armoured PVC Insulated and Sheathed Cables
2.18	Cable Supports; Markers and Tiles
2.19	PVC Insulated Cables
2.20	Heat Resisting Cables
2.21	Flexible Cords
2.22	Cable Ends and phase Colours
2.23	Cable Insulation Colours
2.24	Sub-circuit Wiring
2.25	Space Factor
2.26	Insulation
2.27	Lighting Switches
2.28	Sockets and Switched sockets

2.29 Fused Spur Boxes 2.30 Cooker Outlets 2.31 Connectors 2.32 Lamp holders 2.33 Lamps 2.34 lighting Fittings Street Lighting Lanterns 2.35 Position of Points and Switches 2.36 Street/Security Lighting Columns 2.37 Timing Control Switch 2.38 Wiring System for Street Lighting 2.39 Metal control Pillar 2.40 Current Operated Earth leakage circuit breaker 2.41 MV Switchboard 2.42

Steel Conduits and Steel Trunking

Testing on Site

2.43

2.1 GENERAL

This specification is to be read in conjunction with the drawings which are issued with it. Bills of quantities shall be the basis of all additions and omissions during the progress of the works.

2.2 STANDARD OF MATERIALS

Where the material and equipment are specifically described and named in the Specification followed by approved equal, they are so named or described for the purpose of establishing a standard to which the subcontractor shall adhere.

Should the Sub-contractor install any material not specified herein before receiving approval from the proper authorities, the Engineer shall direct the Sub-contractor to remove the material in question immediately. The fact that this material has been installed shall have no bearing or influence on the decision by the Engineer.

All materials condemned by the Engineer as not approved for use, are to be removed from the premises and suitable materials delivered and installed in their place at the expense of the Sub-contractor. All materials required for the works shall be new and the best of the respective kind and shall be of a uniform pattern.

2.3 WORKMANSHIP

The workmanship and method of installation shall conform to the best standard practice. All work shall be performed by a skilled tradesman and to the satisfaction of the Engineer. Helpers shall have qualified supervision.

Any work that does not in the opinion of the Engineer conform to the best standard practice will be removed and reinstated at the Sub-contractor's expense.

Permits, Certificates or Licenses must be held by all tradesmen for the type of work; in which they are involved where such permits, certificates or licenses exist under Government legislation.

2.4 PROCUREMENT OF MATERIALS

The sub-contractor is advised that no assistance can be given in the procurement or allotment of any materials or products to be used in and necessary for the construction and completion of the work.

Sub-contractors are warned that they must make their own arrangements for the supply of materials and/or products specified or required.

2.5 SHOP DRAWINGS

Before manufacture or Fabrication is commenced the sub-contractor shall submit Two copies of detailed drawings of all control pillars, meter cubicles, medium voltage switchboards including their components showing all pertinent information including sizes, capacities, construction details, etc., as may be required to determine the suitability of the equipment for the approval of the Engineer. Approval of the detailed drawings shall not relieve the sub-contractor of the full responsibility of errors or the necessity of checking the drawings himself or of furnishing the materials and equipment and performing the work required by the plans and specifications.

2.6 RECORD DRAWINGS

These diagrams and drawings shall show the completed installation including sizes, runs and arrangements of the installation. The drawings shall be to scale not less than 1:50 and shall include plan views and section.

The drawings shall include all the details which may be useful in the operation, maintenance or subsequent modifications or extensions to the installation.

Three sets of diagrams and drawings shall be provided, all to the approval of the Engineer.

One coloured set of line diagrams relating to operating and maintenance instructions shall be framed and, mounted in a suitable location.

2.7 REGULATIONS AND STANDARDS

All work executed by the Sub-contractor shall comply with the current edition of the "Regulations" for the Electrical Equipment of Buildings, issued by the Institution of Electrical Engineers, and with the Regulations of the Local Electricity Authority.

Where the two sets of regulations appear to conflict, they shall be clarified with the Engineers. All materials used shall comply with relevant Kenya Bureau of Standards Specification.

2.8 SETTING OUT WORK

The sub-contractor at his own expenses; is to set out works and take all measurements and dimensions required for the erection of his materials on site; making any modifications in details as may be found necessary during the progress of the works, submitting any such modifications or alterations in detail to the Engineer before proceeding and must allow in his Tender for all such modifications and for the provision of any such sketches or drawings related thereto.

2.9 POSITIONS OF ELECTRICAL PLANT AND APPARATUS

The routes of cables and approximate positions of switchboards etc, as shown on the drawings shall be assumed to be correct for purpose of Tendering, but exact positions of all electrical Equipment and routes of cables must be agreed on site with the Engineer before any work is carried out.

2.10 MCB DISTRIBUTION PANELS AND CONSUMER UNITS

All cases of MCB Panels and consumer units shall be constructed in heavy gauge sheet with hinged covers.

Removable undrilled gland plates shall be provided on the top and bottom of the cases. Miniature circuit breakers shall be enclosed in moulded plastic with the tripping mechanism and arc chambers separated and sealed from the cable terminals.

The operating dolly shall be trip free with a positive movement in both make and break position. Clear indication of the position of the handle shall be incorporated.

The tripping mechanism shall be on inverse characteristic to prevent tripping in temporary overloads and shall not be affected by normal variation in ambient temperature.

A locking plate shall be provided for each size of breaker; A complete list of circuit details on typed cartridge paper glued to stiff cardboards and covered with a sheet of Perspex, and held in position with four suitable fixings, shall be fitted to the inner face of the lids of each distribution panel. The appropriate MCB ratings shall be stated on the circuit chart against each circuit in use: Ivorine labels shall be secured to the insulation barriers in such a manner as to indicate the number of the circuits shown on the circuit chart.

Insulated barriers shall be fitted between phases, and neutrals in all boards, and to shroud live parts.

Neutral cables shall be connected to the neutral bar in the same sequence as the phase cables are connected to the MCB's. This shall also apply to earth bars when installed.

2.11 FUSED SWITCHGEAR AND ISOLATORS

All fused switchgear and isolators whether mounted on machinery, walls or industrial panels shall conform to the requirements of KS 04 - 226 PART: 1: 1985.

All contacts are to be fully shrouded and are to have a breaking capacity on manual operations as required by KS 04 - 182: 1980.

Fuse links for fused switches are to be of high rupturing capacity cartridge type, conforming to KS 04-183: 1978.

Isolators shall be load breaking/fault making isolators.

Fused switches and isolators are to have separate metal enclosures. Mechanical interlocks are to be provided between the door and main switch operating mechanism so arranged that the door may not be opened with the switch in the 'ON' position. Similarly; it shall not be possible to close the switch with the door open except that provision to defeat the mechanical interlock and close the switch with the door in the open position for test purposes.

The 'ON' and 'OFF' positions of all switches and isolators shall be clearly indicated by a mechanical flag indicator or similar device. In T.P & N fused switch units, bolted neutral links are to be fitted.

2.12 CONDUITS AND CONDUIT RUNS

Conduit systems are to be installed so as to allow the loop-in system of wiring:

All conduits shall be black rigid super high impact heavy gauge class 'A' PVC in accordance with KS 04 – 179: 1988 and IEE Regulations. No conduit less than 20mm in diameter shall be used anywhere in this installation.

Conduit shall be installed buried in plaster work and floor screed except when run on wooden or metal surface when they will be installed surface supported with saddles every 600mm. Conduit run in chases shall be firmly held in position by means of substantial pipe hooks driven into wooden plugs.

The Sub-contractor's attention is drawn to the necessity of keeping all conduits entirely separate from other piping services such as water and no circuit connections will be permitted between conduits and such pipes. All conduits systems shall be arranged wherever possible to be self-draining to switch boxes and conduit outlet points for fittings:

The systems, when installed and before wiring shall be kept plugged with well-fitting plugs and when short conduit pieces are used as plugs, they shall be doubled over and tied firmly together with steel wire; before wiring all conduit, systems shall be carried out until the particular section of the conduit installation is complete in every respect.

The sets and bends in conduit runs are to be formed on site using appropriate size bending springs and all radii of bends must not be less than 2.5 times the outside diameter of the conduit. No solid or inspection bends, tees or elbows will be used.

Conduit connections shall either be by a demountable (screwed up) assembly or adhesive fixed and water tight by solution. The tube and fittings must be clean and free of all grease before applying the adhesive. When connections are made between the conduit and switch boxes, circular or non-screwed boxes, care shall be taken that no rough edges of conduit stick out into the boxes.

Runs between draw in boxes are not to have more than two right angle bends or their equivalent. The sub-contractor may be required to demonstrate to the Engineers that wiring in any particular run is easily withdrawable and the sub-contractor may, at no extra cost to the contract; be required to install additional draw-in boxes required. If conduit is installed in straight runs in excess of 6000mm, expansion couplings as manufactured by Egatube shall be used at intervals of 6000mm.

Where conduit runs are to be concealed in pillars and beams, the approval of the Structural Engineer, shall be obtained. The sub-contractor shall be responsible for marking the accurate position of all hole's chases etc., on site, or if the Engineer so directs, shall provide the Main Contractor with dimensional drawings to enable him to mark out and form all holes and chases. Should the sub-contractor fail to inform the main contractor of any inaccuracies in this respect they shall be rectified at the sub-contractor's expense.

It will be the Sub-contractor's responsibility to ascertain from site, the details of reinforced concrete or structural steelwork and check from the builder's drawings the positions of walls, structural concrete and finishes. No reinforced concrete or steelwork may be drilled without first obtaining the written permission of the Structural Engineer.

The drawings provided with these specifications indicate the appropriate positions only of points and switches, and it shall be the Sub-Contractors responsibility to mark out and centre on site the accurate positions where necessary in consultation with the Architect and the Engineer. The sub-contractor alone shall be responsible for the accuracy of the final position.

2.13 CONDUIT BOXES AND ACCESSORIES

All conduit outlets and junction boxes are to be either malleable iron and of standard circular pattern of the appropriate type to suit saddles being used or super high impact PVC manufactured to KS 04 - 179: 1983.

Small circular pattern boxes are to be used with conduits up to and including 25mm outside diameter. Rectangular pattern adaptable boxes are to be used for conduits of 32mm outside diameter and larger. For drawing in of cables in exposed runs of conduit, standard pattern through boxes are to be used:

Boxes are to be not less than 50mm deep and of such dimensions as will enable the largest appropriate number of cables for the conduit sizes to be drawn in without excessive bending.

Outlet boxes for lighting fittings are to be of the loop-in type where conduit installation is concealed and the sub-contractor shall allow one such box per fitting, except where fluorescent fittings are specified when two such boxes per fitting shall be fitted flush with ceiling and if necessary fitted with break joint rings. Pattresses shall be fitted where required to outlets on surface conduit runs.

Adaptable boxes are two of PVC or mild steel (of not less than 12swg) and black enameled or galvanized finish according to location. They shall be of square or oblong shape location. They shall be of square or oblong shape complete with lids secured by four 2 BA brass roundhead screws; No adaptable box shall be less than 75mm x 75mm x 50mm or larger than 300mm x 300mm x 75mm and shall be adequate in depth in relation to the size of conduit entering it. Conduits shall only enter boxes by means of conduit bushes.

2.14 LABELS

Labels fitted to switches and fuse boards: -

- (i) Shall be Ivorine engraved black on white.
- (ii) Shall be secured by R.H brass screws of same manufacturing throughout.
- (iii) Shall be indicated on switches:
 - a) Reference number of switch
 - b) Special current rating
 - c) Item of equipment controlled
- (iv) Shall indicate on MCB panels
 - a) Reference number
 - b) Type of board, i.e.; lighting, sockets, etc.
 - c) Size of cable supplying panel
 - d) where to isolate feeder cable
- (v) Shall be generally not less than 75mm x 50mm.

2.15 EARTHING

The earthing of the installation shall comply with the following requirements; -

- (i) It shall be carried out in accordance with the appropriate sections of the current edition of the Regulations, for the Electrical Equipment of Buildings issued by Institute of Electrical Engineers of Great Britain.
- (ii) At all main distribution panels and main service positions a 25mm x 3mm minimum cross-sectional area Copper tape shall be provided and all equipment including the lead sheath and armouring of cables, distribution boards and metal frames shall be bonded thereto.
- (iii) The earth tape in Sub-clause (ii) shall be connected by means of a copper tape or cable of suitable cross-sectional area to an earth electrode which shall be a copper earth rod (see later sub-clause).
- (iv) All tapes to be soft high conductivity copper, untinned except where otherwise specified and where run underground on or through walls, floors, etc., it shall be served with corrosion resisting tape or coated with corrosion compound and braided
- (v) Where the earth electrode is located outside the building a removable test link shall be provided inside the building as near as possible to the point of entry to the tape, for isolating the earth electrode for testing purposes.
- (vi) Earthing of sub-main equipment shall be deemed to be satisfactory where the sub-main cables are M.I.C.S. or conduit with separate earth wire, and installation is carried out in accordance with the figures stated in the current edition of the I.E.E Regulations.
- (vii) Where an earth rod is specified (see Sub-clause (iii) it shall be proprietary manufacture, solid hand drawn copper of 15mm diameter driven into the ground to a minimum depth of 3.6M. It shall be made up to 1.2m sections with internal screw and socket joints and fitted with hardened steel tip and driving cap.
- (viii) Earth plates will not be permitted

- (ix) Where an earth rod is used the earth resistance shall be tested in the manner described in the current edition of the IEE Regulations, by the Sub-Contractor in the presence of the Engineer and the Sub-Contractor shall be responsible for the supply of all test equipment.
- (x) Where copper tape is fixed to the building structure it shall be by means of purpose made non-ferrous saddles which space the conductor away from the structure a minimum distance of 20mm. Fixings, shall be made using purpose made plugs; No fixings requiring holes to be drilled through the tape will be accepted.
- (xi) Joints in copper tape shall be tinned before assembly riveted with a minimum of two copper rivets and seated solid.
- (xii) Where holes are drilled in the earth tape for connection to items of equipment the effective cross-sectional area must not be less than required to comply with the IEE regulations.
- (xiii) Bolts, nuts and washers for any fixing to the earth tape must be of non-ferrous material.
- (xiv) Attention is drawn to the need for the earthing metal parts of lighting fittings and for bonding ball joint suspension in lighting fittings.

2.16 CABLES AND FLEXIBLE CORDS

All cables used in this Sub-Contract shall be manufactured in accordance with the current appropriate Kenya standard Specification which are as follows: -

P.V.C. Insulated Cables and Flexible Cords --- Ks 04-192:1988

P.V.C Insulated Armoured Cables --- Ks 04-194:1990

Armouring of Electric cables --- Ks 04-290:1987

The successful Sub-Contractor will, at the Engineers discretion be required to submit samples of cables for the Engineers approval; the Engineer reserves the right to call for the cables of an alternative manufacture without any extra cost being incurred.

P.V.C. insulated cables shall be 500/1000-volt grade. No cables smaller than 1.5mm² shall be used unless otherwise specified. The installation and the finish of cables shall be as detailed in later clauses. The colour of cables shall conform to the details stated in the "Cable Braid and insulation Colours" Clause.

2.17 ARMOURED P.V.C. INSULATED AND SHEATHED CABLES:

Shall be 600/1000-volt grade manufactured to Ks 04-194:1988 and Ks 04-187/188 with copper stranded conductors.

The wire armour of the cable shall be used wholly as an earth continuity conductor and the resistance of the wire armour shall have a resistance not more than twice of the largest current carrying conductor of the cable.

P.V.C./S.W.A./P.V.C. cables shall be terminated using "Telecom" "B" type or approved equal or approved equal glands and a P.V.C. tapered sleeve shall be provided to shroud each gland.

2.18 CABLE SUPPORTS, MARKERS AND TILES

All PVC/SWA/PVC cables run inside the building shall be fixed in rising ducts or on ceilings by means of die cast cable hooks or clamps, of appropriate size to suit cables, fixed by studs and back nuts to their channel sections.

Alternatively, fixing shall be by BICC claw type cleating system with die-cast cleats and galvanised mild steel back straps or similar approved equal method. For one or two cables run together the cleats shall be fixed a special channel section supports or backstraps described above which shall in turn be secured to walls or ceilings of ducts by rawbolts.

In excessively damp or corrosive atmospheric conditions special finishes may be required and the Sub-contractor shall apply to the Engineer for further instructions before ordering cleats and channels for such areas.

The above type of hooks and clamps and channels or cleats and blackstrap shall also be used for securing cables in vertical ducts.

Cables supports shall be fixed at 600mm maximum intervals, the supports being supplied and erected under this Sub-contract. Saddles shall not be used for supporting cables nor any other type of fixing other than one of the two methods described above or other system which has received prior approval of the Engineer;

Cables are to be kept clear of all pipe work and the Sub-contractor shall work in close liaison with other services Sub-contractors.

The Sub-Contractor shall include for the provision of fixing of approved type coloured slip on cables end markers to indicate permanently the correct phase and neutral colours on all ends.

Provision shall be made for supplying and fixing approved non-corrosive metal cable markers to be attached to the outside of all PVC/SWA/PVC cables at 15mm intervals indicating cable size and distinction.

Where PVC/SWA/PVC cables are outside the building they shall be laid underground 750mm deep with protecting concrete interlocking cover tiles laid over which shall be provided and laid under this Sub-contract.

All necessary excavations and reinstatement of ground including sanding or trenches will be carried out by the Sub-Contractor, unless otherwise stated.

2.19 PVC INSULATED CABLES

Shall be of non-braided type as CMA reference 6491 x 600/1000/1000-volt grade cables, or equal approved.

PVC cables shall conform to the details of the "Cables and Flexible cords" and "Cable Braid and Insulation Colours" clauses.

2.20 HEAT RESISTING CABLES

Final connections to cookers, water heaters, etc., shall be made using butyl rubber insulated cable as CMA reference 610 butyl (Single core 600/1000 Volt).

This type of cable shall be used in all instances where a temperature exceeding 100°F, but not exceeding 150°F is likely to be experienced. Final connections to all lighting fittings (and other equipment where a temperature in excess of 150°c likely to be experienced) shall be made using silicon rubber insulated cable or equal and approved.

2.21 FLEXIBLE CORDS

Shall be in accordance with the "Cable and Flexible Cords" clause. No cord shall be less than 24/0.2mm in size unless otherwise specified.

Circular white twin TRS flex shall be used for plain pendant fittings up to 100 watts. For all other types of lighting fittings, the flexible cable shall be silicone rubber insulated.

No polythene insulated flexible cable shall be used in any lighting fitting or other appliance (see "Heat Resisting Cables" Clause 30).

2.22 CABLE ENDS AND PHASE COLOURS

All cable ends connected up in switchgear, MCB panels etc., shall have the insulation carefully cut back and the ends sealed with Hellerman rubber slip on cable end markers.

The markers shall be of appropriate phase colour for switch and all other live feeds to the details of the "Cable Insulation Colours" clause. Black cable with black end markers shall only be used for neutral cables.

2.23 CABLE INSULATION COLOURS

Unless otherwise stated in later clauses the insulation colours shall be in accordance with the following table.

Where other systems are installed the cable colours shall be in accordance with the details stated in the appropriate clause.

	<u>SYSTEM</u>	INSUL	ATION COLOUR	CABLE END
1)	Main and Sub-Main		Red	MARKER Pod
	a) Phase	••	Reu	Red
	b) Neutral		Black	Black
2)	Sub-Circuits Single Phase a) Phase	se	Red	Red
	b) Neutral		Black	Black

2.24 SUB-CIRCUIT WIRING

For all lighting and sockets wiring shall be carried out in the "looping in" system and there shall be no joints whatsoever. No lighting circuits shall comprise more than 20 points when protected by 10A MCB. Cables with different cross-section area of copper shall not be used in combination.

Lighting circuits P.V.C. cable.

(i) 1.5mm² for all lighting circuits indicated on the drawing.

Power circuits P.V.C cable (minimum sizes).

- (ii) 2.5mm² for one, two or three 5Amp sockets wired in parallel.
- (iii) 2.5mm² for one 15Amp socket.
- (iv) 2.5mm² for maximum of ten switched 13 Amp sockets wired from 30 Amp MCB.

The wiring sizes for lighting circuits and sockets are shown on the drawings. In such cases, the sizes shown on the drawings shall prevail over the sizes specified.

Wiring sizes for other appliances shall be shown on the drawing or specified in later clauses of this specification.

2.25 SPACE FACTOR

The maximum number of cables that may be accommodated in a given size of conduit or trunking or duct is not to exceed the number in Tables B.5 and B.6 or as stated in Regulation B.91, B.117 and B.118 of the I.E.E Regulations whichever is appropriate.

2.26 INSULATION

The insulation resistance to earth and between poles of the whole wiring system, fittings and lumps, shall not be less than the requirements of the latest edition of the I.E.E Regulations. Complete tests shall be made on all circuits by the Sub-contractor before the installations are handed over.

A report of all tests shall be furnished by the Sub-Contractor to the Engineer. The Engineer will then check test with his own instruments if necessary.

2.27 LIGHTING SWITCHES

These shall be mounted flush with the walls, shall be contained in steel or alloy boxes and shall be of the gangs' ratings and type shown in the drawings. They shall be as manufactured by M.K. Electrical Ltd., or other equal and approved to KS 04 - 247: 1988

2.28 SOCKETS AND SWITCHED SOCKETS

These shall be flush pattern in steel/pvc box and shall be of the gangs and type specified in the drawings.

They shall be 13- Amp, 3-pin, shuttered, switched and as manufactured by "M.K. Electrical Co. Ltd.", or other approved equal to KS 04 - 246: 1987

2.29 FUSED SPUR BOXES

These shall be flush, D.P switched as in steel/pvc box and of type and make specified in the drawings complete with pilot light and as manufactured by "M. K. Electrical Company Ltd", or other approved equal. KS 04 – 247: 1988

2.30 COOKER OUTLETS

These shall be flush mounted with 13-A switched socket outlet and neon indicator Lamps.

The cooker control units shall be as manufactured by "M.K. Electrical Company Ltd", or other approved equal $KS\ 04-247$: 1988

2.31 CONNECTORS

Shall be specified in the drawings and appropriate rating. These shall be fitted at all conduit box lighting point outlets for jointing of looped P.V.C cables with flexible cables of specified quality.

2.32 LAMPHOLDERS

Shall be of extra heavy H.O skirted and shall be provided for every specified lighting fitting and shall be B.C; E.S; or G.E.S as required. All E.S. and G.E.S. holders shall be heavy brass type (except for plain pendants where the reinforced bakelite type shall be used). The screwed cap of the E.S and G.E.S. holders shall be connected to the neutral.

Where lamp holders are supported by flexible cable, the holders shall have "cord grip" arrangements and in the case of metal shades earthing screws shall be provided on each of the holders.

The Sub-Contractor must order the appropriate type of holder when ordering lighting fittings, to ensure that the correct types of holders are provided irrespective of the type normally supplied by the manufacturers.

2.33 **LAMPS**

All lamps shall be suitable for normal stated supply voltage and the number and sizes of lamps detailed on the drawings shall be supplied and fixed. The Sub-Contractor must verify the actual supply voltage with the supply authority before ordering the lamps.

Tungsten filament lamps shall be manufactured in accordance with KS 04 - 112:1978 for general service lamps and KS 04 - 307:1985 for lamps other than general services. Tubular fluorescent lamps shall comply with KS 04 - 464:1982

Pearl lamps shall be used in all fittings unless otherwise specified.

2.34 LIGHTING FITTINGS AND STREET LIGHTING LANTERNS

This Sub-Contract shall include for the provision, handling charges, taking the delivery, safe storage, wiring (including internal wiring) assembling and erecting of all lighting fittings shown on the drawings.

All fittings and pendants shall be fixed to the conduit boxes with brass R/H screws. These to be in line with metal finish of fittings. The lighting fittings are detailed for the purpose of establishing a high standard of finish and under no circumstances will substitute fittings be permitted.

In case of rectangular shaped ceiling fittings, the extreme ends of the fittings shall be secured to suitable support in addition to the central conduit box fittings. Supports shall be provided and fixed by the Sub-Contractor.

The whole of the metal work of each lighting fittings shall be effectively bonded to earth. In the case of ball and/or knuckle joints short lengths of flexible cable shall be provided, bonded to the metal work on either side of the joints. If the above provisions are not made by the manufacturers -, the Sub-contractor shall include cost of additional work necessary in his tender. See "Flexible Cords" clause for details of internal wiring of lighting fittings.

Minimum size of internal wiring shall be 20/0.20mm (23/0067). Each lighting fitting shall be provided with number type and size of lamps as detailed on the drawings. It is to be noted that some fittings are suspended as shown on the drawings.

Where two or more points are shown adjacent to each other on the drawings, e.g. socket outlet and telephone outlet, they shall be lined up vertically or horizontally on the centre lines of the units concerned.

Normally, the units shall be lined up on vertical centre lines, but where it is necessary to mount units at low level, they shall be lined up horizontally.

2.35 POSITIONS OF POINTS AND SWITCHES

Although the approximate positions of all points are shown on the drawings, enquiry shall be made as to the exact positions of all M.C.B panels, lighting points, socket outlets etc., before work is actually commenced. The Sub-contractor must approach the Architect with regard to the final layout of all lights on the ceiling and walls.

The Sub-contractor must consult with the Engineer in liaison with the Clerk of Works, or the General Foreman on site regarding the positions of all points before fixing any conduit etc. The Sub-Contractor shall be responsible for all alterations made necessary by the non-compliance with the clause.

2.36 STREET/SECURITY OUTDOOR LIGHTING COLUMNS:

The column shall be at a minimum of 225mm in the ground on 75mm thick concrete foundations and the pole up to 150mm shall be surrounded with concrete. The top bracket and plain section of the columns shall be common to and interchangeable with all brackets with maximum mismatching tolerance of 3mm between any pole and bracket. After manufacture and before erection the columns shall be treated with an approved mordant solution which shall be washed off and the whole allowed to dry. Thereafter, the columns shall be painted with one undercoat and two coats of gloss paint to an approved colour. All columns shall be complete with fused cut-outs.

2.37 TIMING CONTROL SWITCH

These shall be installed where shown on the drawings. Photocell timing control circuits which will operate 'on' with a specified level of darkness and 'off' with a given level of light. The initial adjustment will be done with approval of the Electrical Engineer.

2.38 WIRING SYSTEM FOR STREET LIGHTING

Cables shall be as indicated on the drawings, and shall be laid in a cable trench 450mm deep along the road sides and 600mm deep across the roads and 900mm away from the road kerb or 1500mm away from the edges of the road. 'Loop-in' and 'Loop-out' arrangement shall be used at every pole. Wiring to the lanterns on each pole shall be with 1.5mm² PVC twin insulated and sheathed cable with earth wire shall be laid at least 600mm below the finished road level on a compact bed of murram at least 50mm thick and covered with a concrete surrounded 150mm thick.

2.39 METAL CONTROL PILLAR

These shall be metal clad and fabricated as per contract drawings and specification. The Sub-Contractor shall supply, install, test and commission control pillars including supplying, fixing connecting switchgears as detailed on the appropriate drawings.

2.40 CURRENT OPERATED EARTH LEAKAGE CIRCUIT BREAKER

Current operated earth leakage circuit breaker shall conform to B.S.S. 4293:68 rated at 240 volts D.P. 50 cycles A.C. Mains.

The breaker shall be provided with test switch and fitted in weather proof enclosure for surface mounting. The rated load current and earth fault operating current shall be as specified in the drawings.

These shall be as manufactured by Crabtree, Siemens or other equal and approved.

2.41 M.V. SWITCHBOARD AND SWITCHGEAR

The switchboard shall be manufactured in accordance with KS04-226 which co-ordinates the requirements for electrical power switchgear and associated apparatus. It is not intended that this K.S. should cover the requirements for specified apparatus for which separate Kenyan Standard exist. All equipment and material used in the switchboard shall be in accordance with the appropriate Kenya Standard.

The switchboard shall comprise the equipment shown on the drawings together with all current transformers, auxiliary fuses, labels, small wiring and interconnections necessary for the satisfactory operation of the switchboard.

The Switchboard shall be of the flush fronted, enclosed, metal clad type with full front or rear access as called for in the particular specifications, suitable for indoor use, sectionalized as necessary to facilitate transport and erection. The maximum height of the switchboard is to be approximately 2.0 metres. A suitable connection chamber containing all field terminals shall be provided at the top or bottom of the switchboard as appropriate.

Before manufacture, the Sub-Contractor shall submit to the consulting Engineer for approval of detailed drawings showing the layout, construction and connection of the switchboard.

All bus-bars and bus-bar connections shall consist of high conductivity copper and be provided in accordance with KS 04-226: 1985. The bus-bars shall be clearly marked with the appropriate phase and neutral colours which should be red, yellow, blue for the phases and black for neutral. The bus-bars shall be so arranged in the switchboard that the extensions to the left and right may be made in the future with ease should the need arise.

Small wiring, which will be neatly arranged and cleated, shall be executed in accordance with B.S. 158 and the insulation of the wiring shall be coloured according to the phase or neutral connection.

Switches and fuse switches, shall be in strict accordance with KS04-183:1978 Class 2 switches. Means of locking the switch in the "OFF" position shall be provided.

All fuse switches shall comply with KS04-183:1978, PARTS 2 and 3 a fault rating at least equal to the fault rating of the switchboard in which they are installed. Cartridge fuse links to KS 04-183:1978 category A.C. 46, class Q1 and fusing factor not exceeding 1.5 shall be supplied with each fused switch.

Mounting arrangements shall be such that individual complete fuse switches may be disconnected and withdrawn when necessary without extensive dismantling work.

When switches are arranged in their formation all necessary horizontal and vertical barriers shall be provided to ensure segregation from adjacent units. Means of locking the switch in the "OFF" position shall be provided.

2.42 STEEL CONDUITS AND STEEL TRUNKING

Conduits shall be of heavy gauge class "B" welded to Standard specification KS 04-180:1985. In no case will conduit smaller than 20mm diameter be used on the works. Conduits installed within buildings shall be black enameled finish except where specified otherwise. Where installed externally or in damp conditions they shall be galvanised. Conduit fittings, accessories or equipment used in conjunction with galvanised conduits shall also be galvanised or otherwise as approved by the service engineer.

Metal trunking shall be fabricated from mild steel of not less than 18 swg. All sections of trunking shall be rigidly fixed together and attached to the framework or fabric or the building at intervals of not less than 1.2m. Joint trunking shall not overhang fixing points by more than 0.5m.

All trunking shall be made electrically continuous by means of 25 x 3mm copper links across each joint and where the trunking is galvanised, the links shall be made by galvanised flat iron strips.

All trunking fittings (i.e. Bends, tees, etc.) shall leave the main through completely clear of obstructions and continuously open except through walls and floors at which points suitable fire resisting barriers shall be provided as may be necessary. The inner edge of bends and tees shall be chamfered where cables larger than 35mm² are employed.

Where trunking passes through ceilings and walls the cover shall be solidly fixed to 150mm either side of ceilings and floors and 50mm either side of walls.

Screws and bolts securing covers to trunking or sections of covers together shall be arranged so that damage to cables cannot occur either when fixing covers or when installing cables in the trough.

Where trunking is used to connect switchgear of fuse boards, such connections shall be made by trunking fittings manufactured for this purpose and not by multiple conduit couplings.

Where vertical sections of trunking are used which exceed 4.5m in length, staggered tie off points shall be provided at 4.5m intervals to support the weight of cables.

Unless otherwise stated, all trunking systems shall be painted as for conduit.

Where a wiring system incorporates galvanized conduit and trunking, the trunking shall be deemed to be galvanised unless specified otherwise.

The number of cables to be installed in trunking shall be such as to permit easy drawing in without damage to the cables, and shall in no circumstances be such that a space factor of 45% is exceeded.

Conduit and trunking shall be mechanically and electrically continuous. Conduit shall be tightly screwed between the various lengths so that they butt at the socketed joints. The internal edges of conduit and all fittings shall be smooth, free from burrs and other defects.

Oil and any other insulating substance shall be removed from the screw threads; where conduits terminate in fuse-gear, distribution boards, adaptable boxes, non-spouted switchboxes, etc., they shall, unless otherwise stated, be connected thereto by means of smooth bore male brass bushes, compression washers and sockets. All exposed threads and abrasions shall be painted using an oil paint for black enameled tubing and galvanizing paint for galvanised tubing immediately after the conduits are erected. All bends and sets shall be made cold without altering the section of the conduit.

The inner radius of the bed shall not be less than four (4) times the outside diameter of the conduit. Not more than two right angle bends will be permitted without the inter-position of a draw-in-box. Where straight runs of conduit are installed, draw-in-boxes shall be provided at distances not exceeding 15mm. No tees, elbows, sleeves, either of inspection or solid type, will be permitted.

Conduit shall be swabbed out prior to drawing in cables, and they shall be laid so as to drain of all condensed moisture without injury to end connections.

Conduits and trunking shall be run at least 150mm clear of hot water and steam pipes, and at least 75mm clear of cold water and other services unless otherwise approved by the services engineer.

All boxes shall conform to KS 04 - 668: 1986, to be of malleable iron, and black enameled or galvanized according to the type of conduit specified. All accessory boxes shall have threaded brass inserts.

Box lids where required shall be heavy gauge metal, secured by means of zinc plated or cadmium plated steel screws.

All adaptable boxes and lids of the same size shall be interchangeable.

Boxes used on surface work are to be tapped or drilled to line up with the conduit fixed in distance type saddles allowing clearance between the conduit and wall without the need for setting the conduit.

Where used in conjunction with mineral insulated copper sheathed cable, galvanized boxes shall be used and painted after erection.

Draw-in boxes in the floors are generally to be avoided but where they are essential, they must be grouped in positions approved by the services engineer and covered and by the suitable floor traps, with non-ferrous trays and covers.

The floor trap covers are to be recessed and filled in with a material to match the floor surface.

The Sub-contractor must take full responsibility for the filling in of all covers, but the filling in material will be supplied and the filling carried out by the main building contractor.

Where buried in the ground outside the building the whole of the buried conduit is to be painted with two coats of approved bitumastic composition before covering up.

Where run on the surface, unpainted fittings and joints shall be painted with two coats of oil bound enamel applied to rust and grease free metalwork.

2.43 TESTING ON SITE

The Sub-contractor shall conduct during and at the completion of the installation and, if required, again at the expiration of the maintenance period, tests in accordance with the relevant section of the current edition of the Regulations for the electrical equipment of buildings issued by the I.E.E of Great Britain, the Government Electrical Specification and the Electric Supply Company's By-Laws.

- (a) Tests shall be carried out to prove that all single pole switches are installed in the 'live' conductor.
- (c) Tests shall be carried out to prove that all socket outlets and switched socket outlets are connected to the 'live' conductor in the terminal marked as such, and that each earth pin is effectively bonded to the earth continuity system. Tests shall be carried out to verify the continuity of all conductors of each 'ring' circuit.
- (d) Phase tests shall be carried out on completion of the installation to ensure that correct phase sequence is maintained throughout the installation. Triplicate copies of the results of the above tests shall be provided within 14 days of the witnessed tests and the Sub-contractor will be required to issue to the service engineer the requisite certificate upon completion as required by the regulations referred to above.
- (e) Any faults, defects or omissions or faulty workmanship, incorrectly positioned or installed parts of the installation made apparently by such inspections or tests shall be rectified by the Sub-contractor at his own expense.
- (f) The Sub-contractor shall provide accurate instruments and apparatus and all labour required to carry out the above tests. The instruments and apparatus shall be made available to the services engineer to enable him to carry out such tests as he may require.
- (g) The Sub-contractor shall generally attend on other contractors employed on the project and carry out such electrical tests as may be necessary.
- (h) The Sub-contractor shall test to the services engineer's approval and as specified elsewhere in this specification or in standards and regulations already referred to, all equipment, plant and apparatus forming part of the works and before connecting to any power or other supply and setting to work.
- (i) Where such equipment, etc., forms part of or is connected to a system whether primarily or of an electrical nature or otherwise (e.g. air conditioning system) the Sub-contractor shall attend on and assist in balancing, regulating testing and commissioning, or if primarily an electrical or other system forming part of works, shall balance, regulate, test and commission the system to the service engineer's approval.

IN ADDITION TO GENERAL SPECIFICATIONS OF MATERIALS AND WORKS

The electrical contractor shall comply with the following: -

- 1. Government Electrical Specifications No. 1 and No. 2.
- 2. All requirements of Kenya Power and Lighting Company Limited, and Communications Authority of Kenya (CAK).

B. PARTICULAR SPECIFICATIONS FOR ELECTRICAL INSTALLATION WORKS

1.00 SITE LOCATION

The site of the proposed works is at KWFT Centre, Kiambere-Masaba Road Junction, Upper hill Nairobi

2.00 SCOPE OF WORKS

The works to be carried out under this sub-contract comprise supply, installation, testing and commissioning of the following: -

a) Electrical Works

This shall include Conduiting, cabling, fittings& accessories, Power distribution, switch gear& ducting works.

b) Fire Detection, Alarm system and evacuation system and related accessories

3.00 MATERIALS FOR THE WORKS

Materials shall be as specified in Section VI and in the Bills of Quantities of this document which shall be read in conjunction with contract drawings. Alternative materials shall be accepted only after approval by the Project Manager.

4.00 BROCHURES FOR FIRE SYSTEM COMPONENTS, LIGHT FITTINGS, ACTIVE DEVICES & ANY OTHER ELECTRICAL EQUIPMENT AND FITTINGS

For consideration and qualification tenderers shall, at their own cost, provide *coloured* manufacturer's brochures detailing technical literature and specifications and highlighting the Catalogue/part/page Numbers of the proposed items where applicable.

5.00 MINIMUM SPECIFICATIONS FOR LED LIGHTING FITTINGS

- a) General for all LED fittings
 - 1) Power Factor: ≥0.9 for all fittings except down lighters which is at least 0.65
 - 2) Operating freq. range: 45-55Hz
 - 3) Operating Voltage Range: 130-300Vac
 - 4) Operating hours: $\geq 25,000$ Hrs
 - 5) Correlated Colour Temperature (CCT): 6000K
 - 6) Total Harmonic Distortion (THD): < 15%
 - 7) All light fittings should be dimmable with ability to be connected to smart light control system.

b) LED EMERGENCY EXIT LIGHTS-

TYPE C -LED EMERGENCY EXIT LIGHT FITTING						
	MINIMUM TECHNICAL SPECIFICATIONS					
IEC Compliant	IEC Compliant					
Item	Minimum Specifications	Proposed solution				
Brand	State the brand, model and attach Technical Brochure (Mandatory)					
Operating	 voltage: 240 V ac frequency: 50 Hz Power factor ≥ 0.9 lagging Wattage: 3 W Emergency operation ≥ 3 hours Ambient temperature range -10 to +35 °Operating 					
Performance	 Material: State Installation: Suspended and Surface mounted Dimensions: State Operation: Switchable between Maintained and non-Maintained IP Rating: IP 20 Dimensions: State 					
Standards Compliance	CB/EMC/CE/IEC					
General	 Driver/power unit/transformer - PSU-E Protection class IEC - Safety class I Warranty ≥ 1 yr, Guarantee ≥ 5 years 					

N/B: Bidders MUST provide Technical Brochures, highlighting the Catalogue/part/page Numbers to assess their technical compliance with these specifications.

6.00 AUTOMATIC VOTAGE REGULATOR SPECIFICATIONS

Specifications:

Input Voltage	Three phase 415V±10
Output Voltage	Single phase 240V±10, three phase: 415V±10
Supply Frequency	50/60Hz
Insulation Resistance	≥2MΩ
Voltage Regulation Mode	Independent phase regulation for three phase
Waveform Distortion	Nil
Insulation Class	H class
Method of Voltage Regulation	Regulation transformer with servomotor
Insulated Strength	Single phase: 2000V/1min without puncture
Efficiency	>97% on full load
Overload Rating	Withstand 200% overload in short time
Protection class	IP20(indoor), outdoor type on request
Electrical safety	CE equivalent
Operational Temperature	-20 °C to +45 °C
Functions	Power-on style, Malfunction protection, Short-circuit protection, Lack of phase protection, Over voltage shutdown, Under voltage shutdown, Safe start

7.00 LV BOARD SWITCH GEARS SPECIFICATIONS

Standard Type tested switchgear assemblies according to SS EN 60 439-1

Rated insulation voltage, busbars 1000 V AC
Rated operating voltage Up to 690 V AC, depending on components used

Rated thermal current, busbars at 35 °C ambient temperature IP54 Up to 2000 A

Rated short-circuit strength (1 s) 35 or 50 kA

Derating of distribution units at IP54 10 %

Environment according to SS EN 60 439-1

Ambient temperature max. 35 °C in any 24 hour period Relative humidity max. 50 % at <40 °C

Degree of protection according to SS EN 60 529-1 Protection class with closed door IP21, IP31, IP43, IP54

Protection class with open door IP 20 **Dimensions (excl. transformer cubicle)**

Height 2129 mm (39 modules)

Depth 450 mm (for circuit-breaker cubicle ACB with circuit-breaker

Megamax 650 mm)

Width 500, 600, 1000 and 1200 m m

Module height 1 M = 50 mm

Dimensions transformer cubicle

Height 2440 mm Depth 1300 mm Width 1800, 2100 mm

Cubicle material Aluzink®, zinc plated sheet steel, 1.5 mm

Busbar material pure Copper

Surface finish

Door and external panels Polyester based enamel: light grey RAL 7035 or as an option: light beige ASEA H Munsell 5Y 8/1

Frame, roof, inner panels Aluzink®

Installation

Indoors in dry conditions or in moderate humidity levels and factors of air pollution ("Normal operating conditions" according to SS EN 60 439-1).

Phase order on busbars

Horizontal N(PEN), L1, L2, L3, N from the top downwards

PE busbar is placed at the bottom of the cubicle Vertical L1, L2, L3, N(PEN), PE from left to right

8.00. Particular Specifications for Fire alarm system Components

N/B: Bidders MUST provide Technical Brochures, highlighting the Catalogue/part/page Numbers to assess their technical compliance with these specifications.

a) **Fire Alarm Panel**

Loops: 2 with over 150 addresses per loop Events Buffer with Date and time stamp: 9000 Network capability with multiple panels Integral battery and power supply

Languages: English

To be supplied complete with software and programming kits

Mains supply 240 VAC

Terminals for connection of external contacts

Battery running time ≥ 3 hrs.

IP 20 or better

Panel to be supplied by Integral printer

Standards: EN 54 Parts 2-3 Operating Temperatures: -5°-40°

Wall sounder with LED Flashing Beacon

Standards: EN 54 Part 3 Standby Current: ≤350 µA Operating Temperatures: -5°-40°

Tones: Continuous, Pulsed, Two tone, slow whoop etc Sound Output: Low, medium and High volumes

IP 20 or better

LED Flashing Color: Red

To be complete with Base and all accessories.

Manual Call points

Standards: EN 54 Part 3

Operating Voltage: 24 VDC

To have integrals short circuit isolator

Standby Current: ≤250 µA Operating Temperatures: -5°-40°

IP 20 or better

To be complete with Base and all accessories.

d) Beam Detectors

Standards: EN 54 Part 12 & 17 Operating Voltage: 24 VDC

Currents: Quiescent <5mA, Alarm<9mA Detection Range At least 70 meters

Tolerance to Misalignment of beam: Detector $\pm 0.8^{\circ}$, Prism $\pm 5.0^{\circ}$

Optical Wavelength: 880 nm Operating Temperatures: -5°-40°

IP 20 or better

To be complete with Base and all accessories.

e) Smoke Detectors

Standards: EN 54 Part 7 Operating Voltage: 24 VDC

To have integrals short circuit isolator

Auto address modes Standby Current: \leq 250 μ A Area of coverage at least 75 m²

Indication: 360°

Operating Temperatures: -5°-40°

IP 20 or better

To be complete with Base and all accessories.

FORM D: TECHNICAL SCHEDULE OF ITEMS TO BE SUPPLIED

(Mandatory- To be completed by the Tenderer. Any tenderer who fails to complete the will be rendered non-compliant with technical specifications and will be disqualified from further evaluation)

- 1. The technical schedule shall be submitted by tenderers to facilitate and enable the Project Manager to evaluate the tenders, especially where the tenderer intends to supply or has based his tender sum on equipment which differs in manufacture, type or performance from the specifications indicated by the Project Manager.
- 2. The filling of this schedule forms part of Technical Evaluation of the tenders, and bidders shall therefore be required to indicate the type/make and country of origin of all the materials and equipment they intend to offer to the employer in this schedule.
- 3. This schedule shall form part of the technical evaluation criterion, and tenderers are therefore advised to complete the schedule as they shall be considered responsive.

ITEM	DESCRIPTION	TYPE/MAKE	MODEL	COUNTRY OF ORIGIN
1	LIGHTING FITTINGS			
2	Socket outlet plates			
3	Manual fire break glass unit			
4	SMOKE DETECTOR			
5	SOUNDER			
6	FIRE ALARM PANEL			
7	Consumer unit/Distribution board			
8	MCB			
9	Cables			
10	Occupancy sensors			





TENDER DOCUMENT **VOLUME 3 OF 4**

PROPOSED OFFICE PARTITIONING AND REFURBISHMENT WORKS TO CREATEOFFICE SPACE ON 3RD AND 4TH FLOORS AT KWFT CENTRE - NAIROBI

TENDER NO.: NMC/OT/002/2023-2024

SUPPLY, INSTALLATION, TESTING AND COMMISSIONING OF MECHANICAL INSTALLATION WORKS

CLIENT

CHIEF EXECUTIVE OFFICER NATIONAL MINING CORPORATION P.O. BOX 30582-00100 **NAIROBI**

PROJECT MANAGER REGIONAL WORKS OFFICER

STATE DEPARTMENT FOR PUBLIC WORKS, MINISTRY OF LANDS, PUBLIC WORKS, HOUSING & URBAN DEVELOPMENT P.O BOX 42267 - 00100,

NAIROBI

ARCHITECT REGIONAL ARCHITECT

STATE DEPARTMENT FOR PUBLIC WORKS, MINISTRY OF LANDS, PUBLIC WORKS, HOUSING & URBAN DEVELOPMENT P.O BOX 42267 – 00100,

NAIROBI

QUANTITY SURVEYOR

REGIONAL QUANTITY SURVEYOR STATE DEPARTMENT FOR PUBLIC WORKS, MINISTRY OF LANDS, PUBLIC WORKS, HOUSING & URBAN DEVELOPMENT P.O BOX 42267 - 00100,

NAIROBI

ELECTRICAL ENGINEER

REGIONAL ENGINEER (ELECTRICAL) STATE DEPARTMENT FOR PUBLIC WORKS, MINISTRY OF LANDS, PUBLIC WORKS HOUSING & URBAN DEVELOPMENT P.O BOX 42267 – 00100. **NAIROBI**

MECHANICAL ENGINEER

REGIONAL ENGINEER (MECHANICAL (BS)) STATE DEPARTMENT FOR PUBLIC WORKS, MINISTRY OF LANDS. PUBLIC WORKS HOUSING & URBAN DEVELOPMENT P.O BOX 42267 - 00100, **NAIROBI**

NOVEMBER 2023

TABLE OF CONTENTS

TITLE	<u>PAGE</u>
Contents	i)
Definitions	ii)
SECTION A: Tender Evaluation Criteria	
SECTION B: General Mechanical Specifications	
SECTION C: Schedule of Unit Rates	(i)
SECTION D: Bills of Quantities	M 1 - M/14
SECTION E: Technical Schedule	TS-1
SECTION F: Standard Forms	

DEFINITIONS

The following terms and expressions used in the contract document shall have the following meanings:

The Employer Chief Executive Officer,

National Mining Corporation, P.O Box 30009-00100,

Nairobi

Project Manager Regional Works Officer

Nairobi Region

State Department of Public Works P.O. Box P.O. Box 42667 – 00100

Nairobi

Architect Regional Architect

State Department of Public Works

P. O. Box 42267 – 00100

Nairobi

Electrical Engineer Regional Engineer (Electrical)

State Department of Public Works

P. O. Box 42267 – 00100

Nairobi

Mechanical Engineer Regional Engineer (Mechanical [BS])

State Department of Public Works

P. O. Box 42267 - 00100

Nairobi

Quantity Surveyor Regional Quantity Surveyor

State Department of Public Works

P. O. Box 42267 – 00100

Nairobi

Structural Engineer Regional Engineer (Structural)

State Department of Public Works

P. O. Box 42267 - 00100

Nairobi

Contractor The firm appointed to carry out Builders Works.

Sub-contractor The firm appointed to carry out Mechanical Installation Works

The Site is Located at KWFT Centre off Kiambere Road - Nairobi

SECTION A

INSTRUCTIONS TO TENDERERS

PRELIMINARY & TECHNICAL EVALUATION CRITERIA

INSTRUCTIONS TO TENDERERS

CONTENTS

DESCRIPTION

Contents	
	TEC 2 TEC
Tender Evaluation Criteria	TEC-2 – TEC-4

a) PRELIMINARY EVALUATION

Bidders must provide the following;

TABLE 1: MANDATORY CRITERIA

S/No.	Completeness and Responsiveness Criteria	Reference	Requirement
1.	Certificate of Incorporation / Business Name Reg. Certificate	MR1	Copy of certificate Certified by Commissioner of Oaths
2.	Tax Compliance Certificate	MR2	Copy of valid Tax Comp Certificate Certified by Commissioner of Oaths
3.	Registration with National Construction Authority	MR4	Category NCA 4 and above in Mechanical Works (Plumbing and Drainage works (Include practicing license)
4.	Annual Practicing Licence	MR5	Valid annual contractors practicing license from NCA for works listed in item MR4
5.	Manufacturer's Authorization	MR7	Valid Manufacturers Authorization Certificate for Sanitary fixtures and Fire equipment
8	Compliance with Technical specification's	MR8	Attach relevant technical brochures / catalogues
9	Technical Forms	MR9	Duly filled, signed and stamped forms for technical items to be Supplied
10	Schedule of Unit Rates	MR10	Duly filled, signed and stamped forms for Schedule of Unit Rates
11.	Statement of Compliance	MR11	Duly filled, signed and stamped Statement of compliance In the Bills of Quantities Section V

Bids must meet all the above requirements so as to proceed to the next stage of evaluation. Failure to meet any of the above criteria will render the bidder non-responsive.

N/B

- 1. Full compliance by the tenderers shall be required to proceed to the next stage of evaluation. Failure to provide any of the listed requirements shall lead to disqualification.
- 2. All Copies of original certificates submitted must be certified by Commissioner for Oaths as atrue copy of the original

The employer may seek further clarification/ confirmation if necessary; to confirm authenticity/ compliance to any condition of the tender.

Note: The bidder MUST fill sign and stamp all qualification forms

b) EVALUATION OF TECHNICAL ASPECT OF THE TENDER

Technical Evaluation which will be conducted in two parts as follows:

- B1) Technical Evaluation of the compliance of the proposed Equipment/items to be supplied by the bidders with the technical specifications this will be checked against the technical specifications in Section VI and Bills of Quantities in Section V
- B2) Technical Evaluation of the Tenderer's capacity to do the job.

B1 TECHNICAL EVALUATION ON COMPLIANCE WITH TECHNICAL SPECIFICATIONS

tocktoomplyittetrickeriictostreterobestateeraied

- a) To fill the Standard Forms provided in the bid document for the purposes of providing the required information. The tenderers may also attach the required information if they are deemed mandatory;
- b) To supply equipment/items which comply with the technical specifications set out in the bid document. In this regard, the bidders shall be required to submit relevant technical brochures/catalogues with the tender document,drawings,highlighting the Catalogue/part/page Numbers of the proposed items. Such brochures/catalogues should indicate comprehensive relevant data of the proposed equipment/items whichshould include but not limited to the following:
 - (i) Standards of manufacture;
 - (ii) Performance ratings/characteristics;
 - (iii) Material of manufacture;
 - (iv) Electrical power ratings; and
 - (v) Any other necessary requirements (Specify).

The bid will then be analyzed, using the information in the technical brochures, to determine compliance with <u>key technical specifications</u> for the works/items as indicated in the tender document. Bidders not complying with any of the <u>key technical specifications</u> shall be rendered non-compliant hence disqualified from further evaluation while those meeting all the key technical specifications shall be evaluated further. (Evaluation committee may add more key requirements from the bid technical specifications).

The tenderer shall also fill in the Technical Schedule as specified in the tender document for Equipment and Items indicating the Country of Origin, Model/Make/Manufacturer and catalogue numbers of the Items/Equipments they propose to supply.

Only tenderers whose equipment meet or exceed the minimum technical specifications provided in the tender document for each shall proceed to the next stage of evaluation

2. FORM EQU: EQUIPMENT

The Tenderer shall provide adequate information to demonstrate clearly that it has the capability to meet the requirements for the key equipment listed in Section III, Evaluation and Qualification Criteria. A separate Form shall be prepared for each item of equipment listed, or for alternative equipment proposed by the Tenderer.

Item of equipr	ment							
Equipment information	Name of manufacturer	Model and power rating						
	Capacity	Year of manufacture						
Current	Current location							
	Indicate source of the equipment ☐ Owned ☐ Rented ☐ Leased ☐ Specially manufactured							
Omit the follow	ving information for equipment owned by	the Tenderer						
Owner	Owner Name of owner							
	Address of owner							
	Telephone	Contact name and title						
	Fax	Telex						
Agreements	Details of rental / lease / manufacture ag	reements specific to the project						

3. **FORM PER -1**

Contractor's Representative and Key Personnel Schedule

Tenderers should provide the names and details of the suitably qualified Contractor's Re presentative and Key Personnel to perform the Contract. The data on their experience should be supplied using the Form PER-2 below for each candidate.

Contractor' Representative and Key Personnel

1.	Title of position: Contractor's Representative						
1.	Name of candidate:						
	THE AT BUILDING WELL AND THE STREET OF THE S						
	Duration of	[insert the whole period (start and end dates) for which this position					
	appointment:	will be engaged]					
	Time	[insert the number of days/week/months/ that has been scheduled for					
	commitment: for	this position]					
	this position:						
	Expected time	[insert the expected time schedule for this position (e.g. attach high					
	schedule for this	level Gantt chart]					
	position:						
2.	Title of position: /_						
	Name of candidate						
	Duration of	[insert the whole period (start and end dates) for which this position					
	appointment:	will be engaged]					
	Time	[insert the number of days/week/months/ that has been scheduled for					
	commitment: for	this position]					
	this position:						
	Expected time	[insert the expected time schedule for this position (e.g. attach high					
	schedule for this	level Gantt chart]					
	position:	,					
3.	Title of position: /	1					
	Name of candidate						
	Duration of	[insert the whole period (start and end dates) for which this position					
	appointment:	will be engaged					
	Time	[insert the number of days/week/months/ that has been scheduled for					
	commitment: for	this position]					
	this position:	and position]					
	Expected time	[insert the expected time schedule for this position (e.g. attach high					
	schedule for this	[level Gantt chart]					
	position:	lever outil chart]					
4.	Title of position: /_	7					
	Name of candidate						
	Duration of	[insert the whole period (start and end dates) for which this position					
	appointment:	will be engaged					
	Time	[insert the number of days/week/months/ that has been scheduled for					
	commitment: for	this position]					
	this position:	this position)					
	Expected time	[insert the expected time schedule for this position (e.g. attach high					
	schedule for this	[level Gantt chart]					
	position:	level Ganti Chart]					
5.	Title of position: [in	sert title]					
٥.	Name of candidate	sen unej					
	Duration of	[insert the whole period (start and end dates) for which this position					
	appointment:	will be engaged					
	Time	[insert the number of days/week/months/ that has been scheduled for					
	commitment: for						
	this position:	this position]					
		Finguit the appeared time askedule for this resition (a.s. attack high					
	Expected time	[insert the expected time schedule for this position (e.g. attach high					
	schedule for this position:	level Gantt chart]					
	position.						

4. **FORM PER - 2:**

Resume and Declaration - Contractor's Representative and Key Personnel.

Name of Ten	derer						
rame of ren	derei						
Position[#1]·	title of position from Form PER-1]						
1 05111011[//1]-[inte of position from 1 orm 1 Etc 1						
Personnel	Name:	Date of birth:					
information		Dute of office.					
momation	Address:	E-mail:					
	. Addieso.	E-man.					
	D C i I I'C i						
	Professional qualifications:						
	Academic qualifications:						
	Language proficiency: [language and levels	of speaking, reading and writing skills]					
Details							
	Address of Procuring Entity:						
	Telephone:	Contact (manager / personnel officer):					
	Fax:						
	Jobtitle:	Years with present Procuring Entity:					
		1					
	•						

Summarize professional experience in reverse chronological order. Indicate particular technical and managerial experience relevant to the project.

Project	Role	Duration of involvement	Relevant experience
[main project details]	[role and responsibilities on the project]	[time in role]	[describe the experience relevant to this position]

Declaration

I, the undersigned [insert either "Contractor's Representative" or "Key Personnel" as applicable], certify that to the best of my knowledge and belief, the information contained in this Form PER-2 correctly describes myself, my qualifications and my experience.

I confirm that I am available as certified in the following table and throughout the expected time schedule for this position as provided in the Tender:

Commitment	Details
Commitment to duration of contract:	[insert period (start and end dates) for which this Contractor's Representative or Key Personnel is available to work on this contract]
Time commitment:	

I	understand	that	any	misrepr	esentation	or	omission	in	this	Form	may

- a) be taken into consideration during Tender evaluation;
- b) result in my disqualification from participating in the Tender;
- c) result in my dismissal from the contract.

Name of Contractor's Representative or Key Personnel: [insert name]
Signature
Date: (day month year):
Counter signature of authorized representative of the Tenderer:
Signature:
Date: (day month year):

5. TENDERERS QUALIFICATION WITHOUT PREQUALIFICATION

To establish its qualifications to perform the contract in accordance with Section III, Evaluation and Qualification Criteria the Tenderer shall provide the information requested in the corresponding Information Sheets included hereunder.

51 FORM ELI -1.1

Form
Date:ITT No. and title:
Tenderer's name
In case of Joint Venture (JV), name of each member:
Tenderer's actual or intended country of registration: [indicate country of Constitution]
Tenderer's actual or intended year of incorporation:
Tenderer's legal address [in country of registration]:
Tenderer's authorized representative information Name: Address: Telephone/Fax numbers: E-mail address:
 Attached are copies of original documents of Articles of Incorporation (or equivalent documents of constitution or association), and/or documents of registration of the legal entity named above, in accordance with ITT 3.6 In case of JV, letter of intent to form JV or JV agreement, in accordance with ITT 3.5 In case of state-owned enterprise or institution, in accordance with ITT 3.8, documents establishing: Legal and financial autonomy Operation under commercial law Establishing that the Tenderer is not under the supervision of the Procuring Entity Included are the organizational chart, a list of Board of Directors, and the beneficial ownership.

52 FORM ELI -1.2

Tenderer's JV Information Form (to be completed for each member of Tenderer's JV)

Date:	ITT No. and title:
Tenderer's JV name:	
JV member's name:	
JV member's country of registration:	
JV member's year of constitution:	
JV member's legal address in country of con	nstitution:
JV member's authorized representative info Name: Address: Telephone/Fax numbers: E-mailaddress:	
documents of the legal entity named about In case of a state-owned enterprise or in operation in accordance with commerce Procuring Entity, in accordance with I	t documents of constitution or association), and/or registration ove, in accordance with ITT 3.6. Institution, documents establishing legal and financial autonomy, ial law, and that they are not under the supervision of the

53 **FORM CON –2**

Historical Contract Non-Performance, Pending Litigation and Litigation History

Name:			_Date:
JV Membe	r's Name	ITT No. and	
Non-Per	formed Contracts in	n accordance with Section III, Evaluation and Qualification C	Criteria
		e did not occur since 1 st January <i>[insert year]</i> specified in Sect tion Criteria, Sub-Factor 2.1.	ion III,
Qualit	fication Criteria, red	nce 1 st January [insert year] specified in Section III, Evaluation	
Year	Non- performed portion of contract	Contract Identification	Total Contract Amount (current value, currency, exchange rate and Kenya Shilling equivalent)
[insert year]	[insert amount and percentage]	Contract Identification: [indicate complete contract name/ number, and any other identification] Name of Procuring Entity: [insert full name] Address of Procuring Entity: [insert street/city/country] Reason(s) for nonperformance: [indicate main reason(s)]	[insert amount]
Pending	Litigation, in accord	ance with Section III, Evaluation and Qualification Criteria	
Factor Pendin	2.3.	ccordance with Section III, Evaluation and Qualification Cr	erodo tibelicionello de de constitución de la const

Year of dispute	Amount in disput (currency)	e Contract Identification	Total Contract Amount (currency), Kenya Shilling Equivalent (exchange rate)
		Contract Identification: Name of Procuring Entity: Address of Procuring Entity: Matter in dispute: Party who initiated the dispute: Status of dispute:	
		Contract Identification: Name of Procuring Entity: Address of Procuring Entity: Matter in dispute: Party who initiated the dispute: Status of dispute:	
Litigation H	istory in accordance with	n Section III, Evaluation and Qualification Criter	a
Factor 2.4	4.	nce with Section III, Evaluation and Qualification with Section III, Evaluation and Qualification Crit	
Year of award	Outcome as percentage of Net Worth	Contract Identification	Total Contract Amount (currency), Kenya Shilling Equivalent (exchange rate)
[insert year]	[insert percentage]	Contract Identification: [indicate complete contract name, number, and any other identification]	[insert amount]
		Name of Procuring Entity: [insert full name] Address of Procuring Entity: [insert street/city/country]	
		Matter in dispute: [indicate main issues in dispute]	
		Party who initiated the dispute: [indicate "Procuring Entity" or "Contractor"] Reason(s) for Litigation and award decision [indicate main reason(s)]	

Include details relating to potential bid-rigging practices such as previous occasions where tenders were withdrawn, joint bids with competitors, subcontracting work to unsuccessful tenderers, etc.

54 FORM FIN -3.1.:

Financial Situation and Performance

Tenderer's Name:					
Date:					
JV Member's Name					
ITT No. and title:					
5.4.1. Financial Data					
Type of Financial information	Historic ir	nformation for	previous	years,	
in (currency)	(amount in	currency, cur	rency, exchan	nge rate*, USI) equivalent)
	Year1	Year2	Year 3	Year4	Year 5
Statement of Financial Position (Information f	rom Balance S	heet)		
Total Assets (TA)					
Total Liabilities (TL)					
Total Equity/Net Worth (NW)					
Current Assets (CA)					
Current Liabilities (CL)					

Total Revenue (TR)

Information from Income Statement

Cash Flow Information

Profits Before Taxes (PBT)

Working Capital (WC)

Cash Flow from Operating Activities

^{*}Refer to ITT 15 for the exchange rate

542 Sources of Finance

Specify sources of finance to meet the cash flow requirements on works currently in progress and for future contract commitments.

No.	Source of finance	Amount (Kenya Shilling equivalent)
1		
2		
3		

543 Financial documents

- a) reflect the financial situation of the Tenderer or in case of JV member, and not an affiliated entity (such as parent company or group member).
- b) Be independently audited or certified in accordance with local legislation.
- c) Be complete, including all notes to the financial statements.
- d) Correspond to accounting periods already completed and audited.

Attached are copies of financial statements for the_	years required above; and
complying with the requirements.	

If the most recent set of financial statements is for a period earlier than 12 months from the date of Tender, the reason for this should be justified.

55 **FORM FIN – 3.2:**

Average Annual Construction Turnover

Tenderer's Name:
Date:
JV Member's Name
ITT No and title:

Annual Turnover Data (Construction Only)					
Year	Amount Currency	Exchange Rate	Kenya Shilling Equivalent		
2022	[Insert amount and indicate currency]				
2021					
2020					
Average Annual Construction					
Turnover *					

^{*} See Section III, Evaluation and Qualification Criteria, Sub-Factor 3.2.

5.6 FORMFIN-3.3:

Financial Resources

Specify proposed sources of financing, such as liquid assets, unencumbered real assets, lines of credit, and other financial means, net of current commitments, available to meet the total construction cash flow demands of the subject contractor contracts as specified in Section III, Evaluation and Qualification Criteria.

Fin	Financial Resources				
No.	Source of financing	Amount (Kenya Shilling equivalent)			
1					
2					
3					
4					

5.7 FORMFIN-3.4:

Current Contract Commitments / Works in Progress

Tenderers and each member to a JV should provide information on their current commitments on all contracts that have been awarded, or for which a letter of intent or acceptance has been received, or for contracts approaching completion, but for which an unqualified, full completion certificate has yet to be issued.

Cu	Current Contract Commitments					
No.	Name of Contract	Procuring Entity's Contact Address, Tel,	Valueof Outstanding Work [Current Kenya Shilling /month Equivalent]	Estimated Completion Date	Average Monthly Invoicing Over Last Six Months [Kenya Shilling /month)]	
1						
2						
3						
4						
5						

58 FORM EXP -4.1

General	Constr	uction .	Εx	kperien (ce
---------	--------	----------	----	-----------	----

Tenderer's Na	ame:		Date:		
JV Member's	54tName		ITT No. and title:pages		
Page	of	pages			
Starting	Ending	Contract Identification		Role of	7

Starting Year	Ending Year	Contract Identification	Role of Tenderer
		Contract name: Brief Description of the Works performed by the Tenderer: Amount of contract: Name of Procuring Entity: Address:	
		Contract name: Brief Description of the Works performed by the Tenderer: Amount of contract: Name of Procuring Entity: Address:	
		Contract name: Brief Description of the Works performed by the Tenderer: Amount of contract: Name of Procuring Entity: Address:	

59 FORM EXP - 4.2(a)

Specific Construction and Contract Management Experience

Tenderer's Name:and title:	Date:	JV Member's Name	ITT	No.
Similar Contract No.	Information			
Contract Identification				
Award date				1
Completion date				
Role in Contract	Prime Contractor			_
Total Contract Amount		Kenya Shilling		-
If member in a JV or sub-contractor, specify participation in total Contract amount		,		
Procuring Entity's Name:				
Address: Telephone/fax number E-mail:				
Description of the similarity in accordance with Sub-Factor 4.2(a) of Section III:				
1 Amount				
Physical size of required works items				
³ Complexity				
⁴ Methods/Technology				
⁵ Construction rate for key activities				

6 Other Characteristics

5.10 FORM EXP - 4.2 (b)

Construction Experience in Key Activities

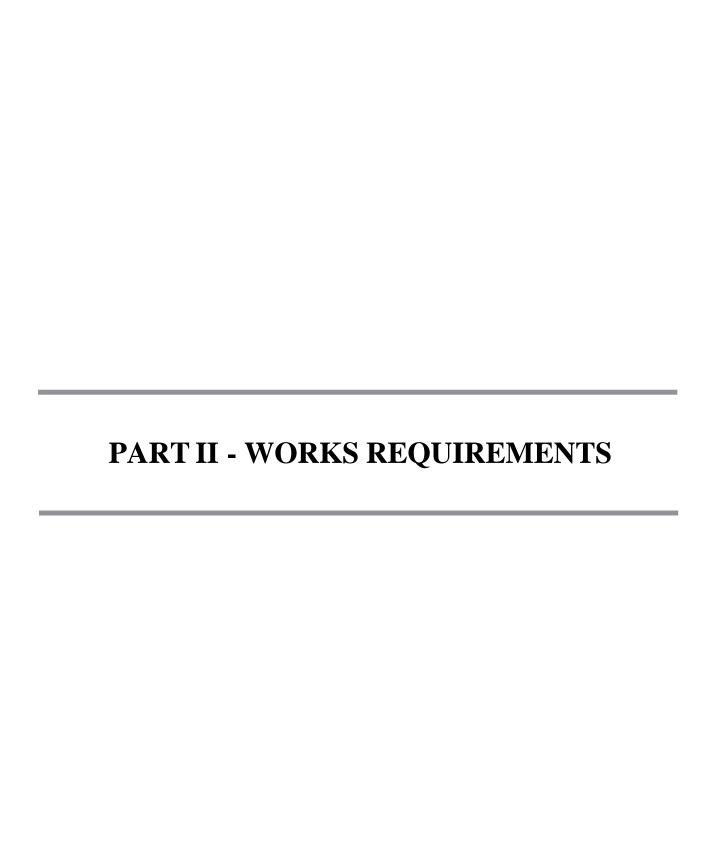
Name:		Sub-co	ntract	tor's Name² (as	per ITT 34):I
and title:					
All Sub-contractors for key activities must confidence in Evaluation and Qualification Criteria, Sub-F		ormation i	n this	s form as per IT	T 34 and Section 1
1. Key Activity No Onc.					
Contract Identification	Informati	on			
_ value-belood (CC-) (CC					
Award date					
Completion date					
Role in Contract	Prime Contractor	Member JV	in	Management Contractor	Sub-contractor
Total Contract Amount				Kenya Shillir	ıg
Quantity (Volume, number or rate of production, as applicable) performed under the contract per year or part of the year	Total quantit the contract (i)	ty in	p	ercentage articipation i)	Actual Quantity Performed (i) x (ii)
Year1					
Year 2					
Year 3					
Year 4					
Procuring Entity's Name:					
Address: Telephone/fax number E-mail:					
Description of the key activities in accordance with Sub-Factor 4.2(b) of Section III:					

Tenderer's Name: ______Date: _____Tenderer's

JV

Member

 $[\]overline{^2 \textit{If applicable}}$



SECTION V - BILLS OF QUANTITIES

A. Notes and Sample Items for Preparing a Bill of Quantities

- These Notes for Preparing a Bill of Quantities are intended only as information for the Procuring Entity or the
 person drafting the Tender Documents. Priced Bills of Quantities shall be part and parcel of the Contract
 Documents.
- 2. The objectives and purpose of the Bills of Quantities are to provide sufficient information on the specifications, descriptions and quantities of Works to be performed to enable tenders to be prepared efficiently and accurately and when a contract has been entered into, to provide a priced Bill of Quantities for use in the periodic valuation of Works executed. In order to attain these objectives, Works should be itemized in the Bill of Quantities insufficient detail to distinguish between the different classes of Works, or between Works of the same nature carried out in different locations or in other circumstances which may give rise to different considerations of cost. Consistent with these requirements, the layout and content of the Bill of Quantities should be as simple and clear as possible.
- 3. The Bills of Quantities should be divided generally into the following sections:
 - a) Preambles
 - b) Preliminary items
 - c) Work Items
 - c) Day work Schedule; and
 - d) Provisional items
 - e) Summary.

4. NOTES TO PREPARING PREAMBLES

- 4.1 The Preambles should include only those items that constitute the cost of the works but would not be priced separately as they are expected to be included in the unit prices. Care should be taken to ensure that these items are not are petition of the conditions of contract. The Preambles should indicate the inclusiveness of the unit prices and should state the methods of measurement that have been adopted in the preparation of the Bill of Quantities, that are to be used for the measurement of any part of the Works. The units of measurement and abbreviations should be defined and any mandatory national units defined and described. The methods of and procedure for re- measurement should be described in the Preambles.
- 42 Units of Measurement The following units of measurement and abbreviations shall be used, unless other national units are mandatory in Kenya.

nit	Abbreviation	Unit	Abbreviation
cubic meter	m³or cu mt	millimetre	mm

- The Bills of Quantities shall be read in conjunction with the Instructions to Tenders, General and Special Conditions of Contract, Technical Specifications, and Drawings.
- 44. The quantities given in the Bills of Quantities are estimated and partly provisional and are given to provide a common basis for tendering. The basis of payment will be the actual quantities of work ordered and carried out, as measured by the Contractor and verified by the Architect and valued at the rates and prices tender in the priced

- Bills of Quantities, where applicable, and otherwise at such rates and prices as the Architect may fix within the terms of the Contract.
- 45. The rates and prices tender in the priced Bills of Quantities shall, except in so far as it is otherwise provided under the Contract, include all Constructional Plant, labour, supervision, materials, erection, maintenance, insurance, profit, taxes, and duties, together with all general risks, liabilities, and obligations set out or implied in the Contract.
- A rate or price shall be entered against each item in the priced Bill of Quantities, whether quantities are stated or not. The cost of Items against which the Contractor has failed to enter a rate or price shall be deemed to be covered by other rates and prices entered in the Bill of Quantities.
- 47. The whole cost of complying with the provisions of the Contract shall be included in the Items provided in the priced Bills of Quantities, and where no Items are provided, the cost shall be deemed to be distributed among the rates and prices entered for the related Items of Work.
- 48 General directions and descriptions of work and materials are not necessarily repeated nor summarized in the Bills of Quantities. References to the relevant sections of the Contract documents shall be made before entering prices against each item in the priced Bills of Quantities.
- 49 Provisional Sums and contingency sums included and so designated in the Bills of Quantities shall be expended in whole or in part at the direction and discretion of the Architect in accordance with Sub-Clause 13.5 and Clause 13.6 of the General Conditions of contract.
- 4.10 In preparing the Bills of Quantities, notes should be removed as they are intended to guide the person preparing the Tender Documents. The Contractor must allow in his rates for any costs associated with and complying with the requirements in the Preambles.
- Should a tenderer/contractor not price any item in any section of the Bills of Quantities including Preliminary items, it will be assumed that he/she has spread its cost in other areas that he/she will have priced. Therefore, the item or items will be executed without any additional costs or without being treated like variations.

5. NOTES ON PREPARING BILLS OF QUANTITIES

- 5.1 The <u>Preliminary Items</u> should be limited to tangible items that should be priced by the tenderer, are identifiable and can be priced separately and included in the interim valuations precisely. Such items may include such items as site office, notice boards, and other temporary works, otherwise items such as security for the Works which are primarily part of the Contractor's obligations should be included in the Contractor's rates.
- 52 The work items in the Bills of Quantities should be grouped into sections to distinguish between those parts of the Works which by nature, location, access, timing, or any other special characteristics may give rise to different methods of construction, or phasing of the Works, or considerations of cost. Such groups could be ground excavations, structures, external works, services, etc. General items common to all parts of the Works may be grouped as a separate section in the Bill of Quantities.
- Quantities should be computed net from the Drawings, unless directed otherwise in the Contract, and no allowance should be made for bulking, shrinkage or waste. Quantities should be rounded up where appropriate.
- Where the measured items a redeemed not to be exact because of the likelihood that the scope can change during the execution of the works, such items could be subject to re-measurement, the word "provisional" should be used to identify such cases. Where whole sections of the work items fall in this class, for example foundations, they should be labelled "Provisional Quantities" or "Provisional Items" so that the Tenderer/Contractor is advised up front that such items are subject to re-measurement to done before such work is cover-up.
- All items that have not been measured and therefore not subject to tenders pricing should be listed in the Bills of Quantities as **Provisional Sums** for particular item or class of Work, which may be subject to a nominated subcontract or separate measurements at a later date during the execution of the works. For example, if it is deemed not possible to measure electrical works before going to tender because detail designs are not ready, a provisional sum can be allowed in the Bills of Quantities for "Installation of Electrical Works" to be executed later when actual design details are completed. To the extent not covered

- above, there should be in the Bills of Quantities a general provision for physical and financial contingencies made as a "Provisional Sum for Contingencies" and "Provisional Sum for Fluctuations". The inclusion of such provisional sums often facilitates budgetary approval by avoiding the need to request periodic supplementary approvals as the future need arises.
- Provisional sums to cover specialized works normally carried out by Nominated Sub Contractors should be avoided and instead Bills of Quantities of the specialized Works should be included as a section of the main Bills of Quantities to be priced by the Main Contractor. The Main Contractor should be required to indicate the name(s) of the specialized firms he proposes to engage to carry out the specialized Works as his approved domestic sub-contractors. Only provisional sums to cover specialized Works by statutory authorities should be included in the Bills of Quantities.
- 5.7 A Day work Schedule should be included if the probability of unforeseen work, outside the items included in the Bill of Quantities, is relatively high. To facilitate checking by the Procuring Entity of the realism of rates quoted by the tenderers, the Day work Schedule should normally comprise:
 - i) A list of the various classes of labor, and materials for which basic.
 - ii) Day work rates and prices for various categories of labor are to be inserted by the tenderer, together with a statement of the conditions under which the Contractor will be paid for Work executed on a Day work basis.
 - iii) A percentage to be entered by the tenderer against each basic Day work item.
 - iv) Subtotal amount for labor, materials and plant representing the Contractor's profit, overheads, supervision and other charges.
- The Summary should contain a tabulation of the separate parts of the Bills of Quantities carried forward, with provisional sums for Day work, Provisional sums and Contingencies, and provision for Total Costing. The last line should allow for tenderer to indicate any discounts before arriving at a total cost carried forward to the Form of Tender.

BILLS OF OUANTITIES

(a) Preambles

1. The method of measurement of completed work for payment shall be in accordance with *The Standard Method of Measurements for Building Works and Associated Civil Works for Eastern Africa* (2nd edition) of 2008 prepared by The Architectural Association of Kenya (Quantity Surveyors Chapter)

2. The Site is situated in **NATIONAL MINING CORPORATION**.

Access to the site shall be KIAMBERE ROAD.

- 3. Which is an existing public road. Any damage caused to the surfaces of this road shall be made good at the Contractor's expense. The Contractor shall visit the site and acquaint itself with its nature and position, the nature of the ground, substrata and other local conditions, positions of existing power, water and other services, access roads or any other limitations that might affect his cost or progress. No claim for extras shall be considered on account of lack of knowledge in this respect.
- 4. The Contractor shall obtain the Architect's approval on the siting of all temporary buildings, spoil heaps, temporary access path, and storage of materials. The Contractor shall also obtain the Architect approval and direction regarding the use of any materials found on the Site.
- 5. The drawings used in the preparation of these Bills of Quantities can be inspected at the offices of the Procuring Entity or Procuring Entity's Representative during normal working hours. Two sets of the Working Drawings shall be provided to the contractor but additional copies shall be provided at a cost to be determined by the Engineer.
- 6. The Contractor shall allow for the payment of all bank charges in connection with the procurement of Bank Guarantees and stamp charges in connection with this contract Agreement.
- 7. The Contractor shall carry out the various sections of the Works in such an order as the Architect May direct. The Procuring Entity reserves the right to occupy the Works by sections on completion provided that such occupation is considered to be both practical and reasonable and will not interfere with the Works. The Contractor shall allow any costs associated with such occupation.
- 8. The main Contractor will be fully responsible for paying his Sub-Contractor but the Procuring Entity reserves the right in very exceptional circumstances to make such payments direct in the interests of the project where the completion thereof might be jeopardized by any dispute or vicariousness between the Contractor and the Sub-Contractor involve.
- 9. The Contractor shall complete and deliver the Works in the period inserted in the Form of Tender as his time for completion of the Works from the date for Possession, to be agreed with the Engineer. The Contract Period is presumed to have been calculated making due allowance for seasonal inclement weather conditions. No claim for extension of time due to the normal inclement weather for this area shall be entertained.
- 10. The Contractor shall, upon receiving instructions to proceed with the Works, draw up a Programme and Progress Chart setting out the order in which the Works are to be carried out, with the appropriate dates thereof. This Chart shall be agreed with the Architect and no deviation from the order set out in it will be permitted without the written consent of the Engineer. The Contractor will be responsible for arranging the above programme with all his sub-Contractors and Specialties. The Contractor shall allow in his rates for carrying out this exercise, and for updating it as required.
- 11. The Contractor shall submit to the Architect on the first day of each week or such longer period as the Architect from time to time direct, a Progress Report and any information for the proceeding period, showing the progress during the period and the up-to-date cumulative progress on all important items of each section or portion of the Works.
- 12. The Contractor shall arrange for photographs of the Site to be taken by a professional photographer approved by the Engineer. The Photographs shall provide a record of the Site and adjacent are as prior to the commencement of the Works and shall cover such portion of the works in progress and completion as the Architect shall direct. All prints shall be full plate size, unmounted, and marked on the reverse side with the date of exposure, identification reference and brief description. The copyright of all photographs shall be vested in the Procuring Entity. The negatives and four prints from each negative shall be delivered to the

Architect within two weeks of exposure.

- 13. Figured dimensions are to be followed in preference to dimensions scaled from the Drawings, but whenever possible dimensions are to be taken on the Site or from the buildings. Before any work is commenced by Sub-Contractors or Specialist Firms, dimensions must be checked on the site comparable dimensions shown on the drawings. The Contractor shall be responsible for the accuracy of such dimensions.
- 14. Prior to commencement of any work the Contractor is to ascertain from the relevant Authorities the exact position, depth and level of all existing electric cables, water pipes or other services in the area and he shall make whatever provisions may be required by the Authorities concerned for the support and protection of such services. Any damage or disturbance caused to any services shall be reported immediately to the Architect and the relevant Authority and shall be made good to their satisfaction at the Contractor's expense. Where appropriate the Contractor shall open up the ground in advance of the main work by hand digging if necessary, to locate precisely the position and details of the services which are likely to affect his operations.
- 15. The Contractor shall include in his prices for the transport of materials, workmen, etc./, to and from the site of the proposed works, at such hours and by such route as are permitted by the Authorities.
- 16. The Contractor will be required to make good, at his own expense and damage he may cause to the present road surface and pavements within or beyond the boundary of the Site, during the period of the works. All existing paths, storm water channels, etc., that may be destroyed or damaged during the progress of the Works shall be reinstated by the Contractor to the satisfaction of the Engineer.
- 17. The Contractor is to allow for complying with all instructions and regulations of the Police Authorities.
- 18. All water shall be fresh, clean and pure, free from earthly, vegetable or organic matter, acid or alkaline substance in solution. The Contractor shall provide at his own risk and cost all water for use in connection with the Works, (including works of sub–contractors). If need be, he shall make arrangements with the Local Water Authority for the installation of a separate meter for all water used by him throughout the Contract and pay all cost and fees in connection therewith. He shall also provide temporary storage tanks and tubing, etc., as may be necessary, and clear away at completion.
- 19. The Contractor shall provide all artificial lighting and power for his own use on the Works, (including Sub Contractor's) including all temporary connections, wiring, fittings, etc., and clearing away on completion. The Contractor shall pay all fees and obtain all permits in connection there with.
- 20. The Contractor shall constantly keep on the Works a Literate English-speaking Agent or Representative, competent and experienced in the kind of work involved, who shall give his whole time to the superintendence of the works. (Including works of sub contractors). Such Agent or Representative shall receive on behalf of the Contractor directions and instruction from the Engineer, and such directions and instructions shall be deemed to be given to the contractor in accordance with the Conditions of Contract. The Agent shall not be replaced without the specific approval of the Engineer.
- 21. The Contractor shall ensure that the safety of his work people and all authorized visitors to the site are protected at all times. In particular, there shall be the proper provision of guard—rails to scaffolding, protection against falling materials, tools on site, dust, nail and other sharp objects. The site shall be kept tidy and clear of dangerous rubbish. The Architect shall be empowered to suspend work on site should it be considered this condition is not being observed and no claim arising from such suspension will be allowed.
- 22. They are as available to the Contractor for work yards, offices and other facilities shall be directed by the Architect and any existing features to remain shall be protected from damage throughout the Contract Period and handed back in good condition when they are vacated at the end of the Contract. If additional areas are required, the contractor shall source then at own cost.
- 23. The Contractor shall give the Architect reasonable notice of the intention to set out or take levels for any part of the Works so that arrangements may be made for checking the work. The accuracy of setting out and leveling shall be within the tolerances specified in the Specifications or on the Drawings. The checking of setting out or leveling by the Architect shall not relieve the Contractor of his duties or responsibilities under the Contract.
- 24. The Contractor must take steps necessary to safe guard and shall beheld fully responsible for any damage caused to existing and adjacent property, including buildings that are not a subject of demolition. He shall make good at his own cost damage to persons and property caused there on, and he shall indemnify the

Procuring Entity against any loss or claim that may arise.

- 25. The Contractor shall take such steps and exercise such care and diligence as to minimize nuisance arising from dust, noise or any other cause to the occupiers of the existing and adjacent property. He must provide such temporary and special screens and tarpaulins or gummy bags, hoarding, barriers, warning signs etc. as he considers necessary and sufficient for the protection of the existing and adjacent property and or prevention of nuisance etc. as directed by Engineer.
- 26. The Contractors attention is drawn to the standards levy order which was amended on 15thOctober 1998.Legal notice No.154 of 1998. The Contractor is required to pay a monthly level of 0.2% of his factory price of construction works with effect from January 1999. Tenderer shall allow for this in the build-upo f his rates.
- 27. The Contractor shall provide temporary sheds, offices mess rooms, sanitary, accommodation and other temporary buildings for the use of the contractor and sub-contractors, including lighting furniture equipment and attendance.
- 28. Contractor shall provide/build labor camp sat areas to be agreed with the Engineer. Labor camps shall be complete with sanitary accommodation and fencing gates.
- 29. The Contractor must provide the necessary toilet facilities to the requirement and satisfaction of the Health Authorities and maintain the same in a thoroughly clean and sanitary condition and pay all conservancy fees during the period of the Works and remove when no longer required.
- 30. The Contractor shall provide at his own risk and cost all watching and lighting as necessary to safeguard the Works, Plant and materials against damage and theft.
- 31. The Contractor shall provide all necessary hoists, tackle, plant, equipment, vehicles, tools and appliances of every description for the due and satisfactory completion of the Works and shall remove the same on completion. All such plant, tools and equipment shall comply with all regulations in force throughout the period of the Contract and shall be altered or adopted during the Contract period as may be necessary to comply with any amendments in or additions to such regulations.
- 32. Provide, erect and maintain all necessary scaffolding, sufficiently strong and efficient for the due performance of the works, including Sub-Contract Works, provide special scaffolding as required by Sub-Contractors, alter and adopt all scaffolding as and when required during the Works, and remove on completion. No scaffolding is measured here in after and the Contractor must allow in his rates for this.
- 33. The Contractor shall take all necessary precautions such as temporary fencing, hoarding fans, planked footways, guard–rails gantries screen, etc., for the safe custody of the Works, materials and public protection and adjacent properties.
- 34. Cover up all and protect from damage, including damage from inclement weather, all finished work and unfixed materials, including that of Sub-Contractors, etc., to the satisfaction of the Architect until the completion of the Contract.
- 35. The Contractor shall, after completion of the works, at his own expense, remove and clear away all surplus excavated demolition materials, plant, rubbish and unused materials and shall leave the whole of the Site and Works in a clean and tidy state to the satisfaction of the Engineer, sheds, camps, etc. Particular care shall be taken to leave clean all floors and windows and tore move all paint and cement all rubbish and dirt as it accumulates. The Contractor is to find his own dump and shall pay all charges in connection there with.
- 36. Concrete test cubes shall be prepared in a set of three, as described including testing fees, labor and materials, making molds, transport, handling, etc. Allow in your rates for making at least four cubes on each occasion, from different batches; the concrete being taken from the point of deposit.
- 37. The Contractors hall furnish at the earliest possible opportunity before work commences, and at his own cost, any samples of materials and workmanship that may be called for by the Architect for the approval or rejection, and any further samples in the case of rejection, until such samples are approved by the Engineer. Such samples, when approved, shall be the minimum standard for the work to which they apply. The procedure for submitting samples of materials for testing or approval and the method of marking for identification shall be as laid down by the Engineer. The Contractor shall allow in his Tender for such samples and tests, including those in connection with his Sub-Contractors work.

- 38. The Contractors attention is drawn to the Finance Bill of the year 2000/2001 on withholding tax on contractual payment section 35(7)(i)(ii) which became effective on 1st July 2000. A 3% withholding tax will be applicable to all interim payments exceeding Kshs.................................for work done in respect of building or civil works. The contractor shall allow for any costs arising resulting there from in the build-up of rates.
- 39. Blasting will only be allowed with the express permission of the Architect in writing. All blasting operations shall be carried out at the Contractor's sole risk and cost, in accordance with any Government regulations in force for the time being, and any special regulations laid down by the Architect governing the use and storage of explosives.
- 40. The National Construction Authority is a state corporation established under the national construction authority Act No.14 of 2011. The broad Mandate of the Authority is to oversee the construction industry and coordinate its development. The National Construction Authority Regulations 2014 with an effective date of 6thJune 2014, regulation 25, Allow 0.5% of the tender sum/contract sum for construction levy.
- 41. The Contractor attention is drawn to Finance Bill of 1993 where VAT was introduced in all contracts for construction services. The tenderer is also drawn to VAT Act Cap 476 clause 19(9). The tenderer must allow for VAT1.19 as instructed elsewhere.
- 42. The contractor shall allow and pay for all insurance to cover risks and indemnities required Items 17 and 18 of the Conditions of contract and also specified in the Special Conditions of Contract.

Statement of Compliance

a)	I confirm compliance of all clauses of the General Conditions, General Specifications and Particular Specifications in this tender.
b)	I confirm I have not made and will not make any payment to any person, who can be perceived as an inducement to win this tender.
Signed	Ifor and on behalf of the Tenderer
Date:	
Officia	al Rubber Stamp:

PROPOSED OFFICE PARTITIONING AND REFURBISHMENT WORKS AT 3RD AND 4TH FLOOR AT KWFT CENTRE FOR NATIONAL MINING CORPORATION - SUPPLY, DELIVERY, INSTALLATION, TESTING AND COMMISSIONING OF SANITARY FITTINGS, PLUMBING & DRAINAGE WORKS

MECHANICAL INSTALLATIONS WORKS

Item	Description	Qty	Unit	Rate (Kshs)	Cost (Kshs)
	SANITARY APPLIANCES				
	Supply, deliver, install, test and commission the following sanitary appliances complete with all the accessories including all connections to the services, waste, jointing to water supply overflows, supports and all plugging and screwing to walls and floors. (i) All sanitary fittings shall be in approved colour. (ii) The Model and Ref No. indicated is only a guide to the type and duality of fittings (iii) Equivalent and Approved models may be acceptable				
	Woton placet quite				
A	Water closet suite Close-coupled WC suite with 'P'-trap in approved colour complete with horizontal outlet to BS 3402 with 7.5 litre valveless low level ceramic cistern and fittings including siphon, 15mm diameter side inlet ball valve, 20mm diameter side overflow, plastic flush bend, dual flush system, inletconnection, chrome-plated flush button and heavy plastic seat and cover with metal top fixed (chrome plated) hinges. All to be as Duravit D-Code (Horizontal outlet) CAT No. 2111090000 water closet or equal and approved.	2	No		
В	Instant shower heater Instant electric shower head heater with embedded rod type sheathed element. Electrically insulated with electronic temperature control complete with wide rose and overflow to withstand a working pressure of upto 400kpa. It shall have a heating capacity of about 5.5kw and complete with extension shower arm and 4mm2 electric supply cable to neon lit DP switch, all to be as "Lorenzetti" or equal and approved	2	No		
c	Wash hand basin (WHB) - Countertop Countertop wash hand basin size 545 x 425mm with one tap hole, 32mm diameter chrome plated chain waste, chain stay hole, and heavy duty chrome plated bottle trap (32mm 'P' trap) with 75mm seal. To be of Duravit D-Code CAT No. 0337540000 countertops washhand basin or equal and approved Delay Push Tap as Vado or approved equivalent	3	No		
c	Kitchen Sink Double bowl, double drainer stainless steel kitchen sink of size 1800 x 600mm as manufactured by ASL. The bowl size to be 430 x 420 x 200mm deep complete with chrome plated 40mm waste fittings, plugs, chain stays, overflow, 1No. 15mm diameter chrome plated sink mixer with over-arm swivel spout as Cobra model 166/04 with carina handles, chrome plated bottle trap with 75mm deep seal and chain waste fitting.	2	No.		
D	Robe Hook Robe hook in Satin Aluminium to be mounted by concealed screws to wall wedges. To be as Twyfords Spectrum 2000 accessories or equal and approved.	2	No.		
E	Toilet Roll Holder Chrome plated toilet roll holder, the roll holder hook to be 165mm in length as Grohe Atro accessories Cat. No. 40 313 or equal and approved.	2	No.		
	Total Carried Forward to Next	: Page			

Mechanical Works-Sanitary Fittings

Description	Qty	Unit	Rate (Kshs)	Cost (Kshs)
Total Carried Forward from Previous Page				244,700.00
Toilet Brush and Holder Wall mounted toilet brush holder and brush of approved colour as Twyfords or approved equivalent. Mirror	2	No.		
6mm thick polished plate glass silver backed mirror with bevelled edges, size 610 x 610mm, Plugged and screwed to wall with 4No. chrome plated dome capped screws.	2	No.		
Flexible Tubing 15mm dia. x 300mm long flexible connectors complete with chrome plated angle valve as Pex	6	No		
Hand Driers Automatic stainless steel hand drier, operating on an infra red automatic sensing system with heating element safety cut out complete with a 30 seconds safety timer, pkastic rawl plugs and fixing screws. The hand drier to have a heating capacity of 2.1kW and performance flow rate of 135cfm (3.82m3/min) and to be of size 270x64x143mm deep. It shall have a noise level below72.5dBA at 1.5m. It shall be as Mediclinic or approved equal	2	No		
Soap Dispenser Wall mounted soap dispenser with a capacity of about one litre having a press action soap release mechanism complete with fixing screws. Allow for initial soap supply. To be as Mediclinic or equal and approved SHOWER ^{pro} TURE	2	No		
Total For Sanitary Fittings Carried Forward to	Sumn	nary pag	ge	
	Foilet Brush and Holder Wall mounted toilet brush holder and brush of approved colour as Twyfords or approved equivalent. Mirror 6mm thick polished plate glass silver backed mirror with bevelled edges, size 610 x 610mm, Plugged and screwed to wall with 4No. chrome plated dome capped screws. Flexible Tubing 15mm dia. x 300mm long flexible connectors complete with chrome plated angle valve as Pex Hand Driers Automatic stainless steel hand drier, operating on an infra red automatic sensing system with heating element safety cut out complete with a 30 seconds safety timer, pkastic rawl plugs and fixing screws. The hand drier to have a heating capacity of 2.1kW and performance flow rate of 135cfm (3.82m3/min) and to be of size 270x64x143mm deep. It shall have a noise level below72.5dBA at 1.5m. It shall be as Mediclinic or approved equal Soap Dispenser Wall mounted soap dispenser with a capacity of about one litre having a press action soap release mechanism complete with fixing screws. Allow for initial soap supply. To be as Mediclinic or equal and approved SHOWERProTURE	Toilet Brush and Holder Wall mounted toilet brush holder and brush of approved colour as Twyfords or approved equivalent. Mirror Simm thick polished plate glass silver backed mirror with bevelled edges, size 610 x 610mm, Plugged and screwed to wall with 4No. chrome plated dome capped screws. Flexible Tubing 15mm dia. x 300mm long flexible connectors complete with chrome plated angle valve as Pex Hand Driers Automatic stainless steel hand drier, operating on an infra red automatic sensing system with heating element safety cut out complete with a 30 seconds safety timer, pkastic rawl plugs and fixing screws. The hand drier to have a heating capacity of 2.1kW and performance flow rate of 135cfm (3.82m3/min) and to be of size 270x64x143mm deep. It shall have a noise level below72.5dBA at 1.5m. It shall be as Mediclinic or approved equal Soap Dispenser Wall mounted soap dispenser with a capacity of about one litre having a press action soap release mechanism complete with fixing screws. Allow for initial soap supply.To be as Mediclinic or equal and approved SHOWERProTURE	Toilet Brush and Holder Wall mounted toilet brush holder and brush of approved colour as Twyfords or approved equivalent. Mirror Somm thick polished plate glass silver backed mirror with bevelled edges, size 610 x 610mm, Plugged and screwed to wall with 4No. Chrome plated dome capped screws. Flexible Tubing 15mm dia. x 300mm long flexible connectors complete with chrome plated angle valve as Pex Hand Driers Automatic stainless steel hand drier, operating on an infra red automatic sensing system with heating element safety cut out complete with a 30 seconds safety timer, pkastic rawl plugs and fixing screws. The hand drier to have a heating capacity of 2.1kW and performance flow rate of 135cfm (3.82m3/min) and to be of size 270x64x143mm deep. It shall have a noise level below72.5dBA at 1.5m. It shall be as Mediclinic or approved equal Soap Dispenser Wall mounted soap dispenser with a capacity of about one litre having a press action soap release mechanism complete with fixing screws. Allow for initial soap supply. To be as Mediclinic or equal and approved SHOWERP**TURE	Toilet Brush and Holder Wall mounted toilet brush holder and brush of approved colour as Twyfords or approved equivalent. Mirror Gmm thick polished plate glass silver backed mirror with bevelled edges, size 610 x 610mm, Plugged and screwed to wall with 4No. chrome plated dome capped screws. Flexible Tubing 15mm dia. x 300mm long flexible connectors complete with chrome plated angle valve as Pex Hand Driers Automatic stainless steel hand drier, operating on an infra red automatic sensing system with heating element safety cut out complete with a 30 seconds safety timer, pkastic rawl plugs and fixing screws. The hand drier to have a heating capacity of 2.1kW and performance flow rate of 135cfm (3.82m3/min) and to be of size 270x64x143mm deep. It shall have a noise level below72.5dBA at 1.5m. It shall be as Mediclinic or approved equal Soap Dispenser Wall mounted soap dispenser with a capacity of about one litre having a press action soap release mechanism complete with fixing screws. Allow for initial soap supply.To be as Mediclinic or equal and approved

PLUMBING AND DRAINAGE PIPEWORK

Item	Description	Qty	Unit	Rate (Kshs)	Amount (Kshs)
	INTERNAL PLUMBING				
	PPR Pipes				
	Supply, deliver and install Polypropylene Random (PP-R) 20 pipework				
	to DIN 8077 with joints, couplings, reducers, tees, adaptors, pipe fixing clips etc all to DIN 16962 and DIN 16928. Pipe jointing shall be				
	by polyfusion or use of electric coupling. Where pipework is not				
	chased proper anchoring using approved fixtures shall be done. No				
	pipework shall be left exposed to the sun. Rates must allow for all				
	Metal/plastic threaded adaptors where required for the connection of				
	sanitary fixtures, valves, sockets, sliding and fixed joints, support raceways, isolating sheaths, elastic materials, expansion arms and				
	bends, crossovers, couplings, clippings, connectors, joints etc. as				
	required in the running lengths of pipework and also where necessary,				
	for pipe fixing clips, holder bats plugged and screwed for the proper				
	and satisfactory functioning of the system.				
	PPR PN 20 PIPEWORK				
A	25mm diameter pipework	32	Lm		
В	32mm diameter pipework	25	Lm		
C	40mm diameter pipework	22	Lm		
D	50mm diameter pipework Bends	9	Lm		
E	25mm diameter bend	18	No.		
F	32mm diameter bend	21	No.		
G	40mm diameter bend	20	No.		
	Tees				
Н	25mm equal tee	21	No.		
J	32mm equal tee	30	No.		
K	40mm equal tee	22	No.		
L	50mm equal tee	8	No.		
M	63mm equal tee	1	No.		
N	75mm equal tee	1	No.		
	Reducers				
P	25 x 20mm diameter reducer	25	No.		
Q	32 x 20mm diameter reducer	26	No.		
R	32 x 25mm diameter reducer	19	No.		
S	40 x 25mm diameter reducer	20	No.		
T	40 x 32mm diameter reducer	20	No.		
V	50 x 32mm diameter reducer	16	No.		
W	50 x 40mm diameter reducer	16	No.		
					_
	Total Carried Forward To Next Pa	ge			

PLUMBING AND DRAINAGE PIPEWORK

Item	Description	Qty	Unit	Rate (Kshs)	Amount (Kshs)
	Total Carried Forward from Previous Page				168,290.00
	Male/Female Adapters (Brass threaded)				
Α	20mm brass threaded adapter	10	No.		
В	25mm brass threaded adapter	15	No.		
С	32mm brass threaded adapter	18	No.		
D	40mm brass threaded adapter	12	No.		
	Male/Female Bend (Brass threaded)				
E	25mm brass threaded bend	16	No.		
	Threaded Brass Coupling				
F	25mm threaded brass coupling	20	No.		
G	32mm threaded brass coupling	21	No.		
Н	40mm threaded brass coupling	16	No.		
J	50mm threaded brass coupling	18	No.		
	Valves				
К	25mm gate valve	16	No.		
L	32mm gate valve	25	No.		
M	40mm gate valve	15	No.		
N	50mm gate valve	5	No.		
	Unions				
P	25mm diameter pipe union	21	No.		
Q	32mm diameter pipe union	10	No.		
R	40mm diameter pipe union	11	No.		
S		8	No.		
3	50mm diameter pipe union	O	NO.		
	Pipe Sleeves				
Т	100mm diameter heavy duty PVC pipe sleeves for crossing over	28	Lm		
	columns and beams	20	ып		
	Testing and Commissioning				
	Allow for testing and commissioning of the plumbing and drainage	4	T.		
v	installations to the satisfaction of the Engineer.	1	Item		
	Supervision Expenses				
	Allow sum of Kshs 100,000 for Engineer's supervision expenses to be				
W	expended as directed	1	Sum		
Y	Project Stationery				
(i)	1 TB portable harddisk (SSD)	4	No.		
(1)	Letter head quality paper, Blue, 500 Sheets as Classic or Conqueror or				
(ii)	approved equivalent.	э	No.		
(iii)	Color Hp Laser Jet Pro MFP M477fnw printer	2	No.		
(iv)	Toner Cartridge as Hp Laser Jet 410A	8	No.		
(v)	Letter head quality paper, size A4, 80g/cm3, Green, 500 sheets	5	No.		
(vi)	Letter head quality paper, size A4, 80g/cm3, White, 500 sheets	20	No.		
(vii)	Letter head quality paper, size A3, 80g/cm3, White, 500 sheets	20	No.		
	Total for Plumbing and Drainage carried forward	to Su	mmary l	Page	
L					

Item	Description	Qty	Unit	Rate (Kshs)	Amount (Kshs)
	FOUL WATER INTERNAL DRAINAGE				
	FOOL WATER INTERNAL DRAINAGE				
	FOUL WATER INTERNAL DRAINAGE Supply ,deliver and install the				
	following UPVC, MUPVC, soil and waste systems respectively to B.S				
	5255 with fittings fixed to Manufactures Printed instructions and				
	manufactured by reputable manufacturers. Tenderers must allow in				
	their pipework prices for all the couplings, clippings, connectors, joints etc. as required in the running lengths of pipework and also				
	where necessary, for pipe fixing clips, holder bats plugged and				
	screwed for the proper and satisfactory functioning of the system				
	MuPVC and uPVC Waste and Soil pipework				
Λ	100mm diameter heavy gauge grey mUPVC pipe	19	Lm		
A B	50mm diameter waste pipe	18	Lm		
C	40mm diameter waste pipe	18	Lm		
D	32mm diameter waste pipe	18	Lm		
	Bends				
E	100mm diameter sweep bend	13	No.		
F	50mm diameter sweep bend	15	No.		
G	40mm diameter sweep bend	8	No.		
Н	32mm diameter sweep bend	5	No.		
	Tees				
J	100mm diameter sweep tee	16	No.		
K	50mm diameter sweep tee	17	No.		
L	40mm diameter sweep tee	18	No.		
M	32mm diameter sweep tee	15	No.		
	Access Caps 100mm diameter access cap	8	NI -		
N P	50mm diameter access cap	6	No. No.		
Q	40mm diameter access cap	10	No.		
Q R	32mm diameter access cap	10	No.		
11	Boss Connectors				
S	100 x 50mm diameter boss connector	5	No.		
T	100 x 40mm diameter boss connector	2	No.		
	Single Branches				
W	100mm diameter Single branch	2	No.		
	WC Connectors				
Y	100mm diameter WC connector	2	No.		
	Traps				
Z	100 x 50mm diameter floor trap and grating	2	No.		
	Total for Foul Water Drainage carried forward t	o Sum	mary Pa	ige	

PROPOSED OFFICE PARTITIONING AND REFURBISHMENT WORKS AT 3RD AND 4TH FLOOR AT KWFT CENTRE FOR NATIONAL MINING CORPORATION - SUPPLY, DELIVERY, INSTALLATION, TESTING AND COMMISSIONING OF SANITARY FITTINGS, PLUMBING & DRAINAGE WORKS

Item	Description	Amount
A	TOTAL FOR SANITARY FITTINGS	
В	TOTAL FOR PLUMBING & DRAINAGE WORKS	
С	TOTAL FOR FOUL WATER DRAINAGE WORKS	
	Total Amount for Mechanical Works Carried to Grand Summary Page	

GENERAL SPECIFICATIONS FOR SANITARY FITTINGS; PLUMBING & DRAINAGE WORKS

CONTENT PAGE

CLAUSE	DESCRIPTION			PAGI
1.00	Part 1: General mechanical specification	n		
1.01 Intro	oduction	1		
1.02 Qua	lity of materials		1	
1.03 Reg	ulations and standards		1	
1.04 Elec	etrical requirements		2	
1.05 Trai	nsport and storage	2		
1.06 Site	supervision		2	
1.07 Inst	allation		3	
1.08 Test	ting		3	
1.09 Col	our coding	4		
1.10 Wel	ding		4	
1.11 Wel	ding PP-R pipes	5		
1.12 Wel	ding Qualifications		5	
2.00	Part2: General specifications for plu	mbing ar	ıd draiı	nage
2.01	Introduction			6
2.02	Materials and standards			6
2.2.1	Pipework and Fittings			6
2.2.2	Valves		8	
2.2.3	Waste Fitment Traps		9	
2.2.4	Pipe Supports			9
2.2.5	Sanitary Appliances		11	
2.2.6	Pipe Sleeves		11	
2.03	Installation		11	
2.3.1	General		11	
2.3.2	Above Ground Installation		12	
2.04 Tes	ting Inspection	12		
2.4.1	Site Tests – Pipework Systems		12	
2.4.2	Site Test – Performance		13	
2.05 Ste	rilization of Hot and Cold Water System	14		

1.00 PART 1: GENERAL MECHANICAL SPECIFICATION

1.01 Introduction

This section covers the general requirement for plant, equipment and materials forming part of the mechanical works and shall apply except where specifically stated elsewhere in the Specification. These works shall be as by regulations and standards.

1.02 Regulations and Standards

The Works shall comply with the current editions of the following:

- a) The Kenya Government Regulations.
- b) The Kenya Bureau of Standards
- c) The National Environmental Management Authority Regulations.
 - d) The Kenya Building Code Regulations
 - e) Local Authority By-laws.
 - f) The Electricity Supply Authority By-Laws
 - g) British Standard and Codes of Practice as published by the British Standards Institution (BSI)
 - h) The United Kingdom Chartered Institute of Building Services Engineers (CIBSE) Guides.
 - i) The United Kingdom Institution of Electrical Engineers (IEE) Regulations for the Electrical Equipment of Buildings.
- j) The United Kingdom Chartered Institute of Building Services Engineers (CIBSE) Guides.

1.04 **Ouality of Materials**

All plant, equipment and materials supplied as part of these works shall be new and of first class commercial quality, shall be free from defects and imperfections and where indicated shall be of grades and classifications designated herein.

All products or materials shall be products of quality standards.

Materials and apparatus supplied by others for installation and connection shall be carefully examined on receipt. Any defects noted, should be brought to the attention of the Engineer.

Defective equipment or that damaged in the course of installation or tests shall be replaced as required to the approval of the Engineer.

1.04 Electrical Requirements

Plant and equipment supplied shall be complete with all necessary motor starters, control boards, and other control apparatus. Where control panels incorporating several starters are supplied they shall be complete with a main isolator.

The supply power up to and including local isolators shall be provided and installed by the Electrical specialist. All other wiring and connections to equipment shall form part of mechanical works.

Three copies of all schematic, cabling and wiring Diagrams shall be supplied for the Engineer's approval.

The starting current of all electric motors and equipment shall not exceed the maximum permissible starting currents of the protective switch gear.

All electrical plant and equipment supplied shall be rated for the supply voltage and frequency applicable in Kenya, that is 415 Volts, 50Hz, 3-Phase or 240Volts, 50Hz, 1-phase.

Any equipment that is not rated for the above voltages and frequencies shall be rejected by the Engineer.

1.05 Transport and Storage

All plant and equipment shall, during transportation be suitably packed, crated and protected to minimize the possibility of damage and to prevent corrosion or other deterioration.

On arrival at site all plant and equipment shall be examined and any damage to parts and protective priming coats made good before storage or installation.

Adequate measures shall be taken to ensure that plant and equipment do not suffer any deterioration during storage.

Prior to installation all piping and equipment shall be thoroughly cleaned.

If, in the opinion of the Engineer any equipment has deteriorated or been damaged to such an extent that it is not suitable for installation, the equipment shall be replace at supplier own cost.

1.06 Site Supervision

There shall be an English-speaking supervisor on the site at all times during normal working hours.

1.07 <u>Installation</u>

Installation of all special plant and equipment shall be carried out by under adequate supervision from skilled staff provided by the plant and equipment manufacturer or his appointed agent in accordance with the best standards of modern practice and to the relevant regulations and standards.

1.08 Testing

1.08.1 Introduction

The Engineer reserves the right to inspect and test or witness of all manufactured plant equipment and materials.

The right of the Engineer relating to the inspection, examination and testing of plant during manufacture shall be applicable to Insurance companies and inspection authorities so nominated by the Engineer.

The Contractor shall give two weeks' notice to the Engineer of his intention to carry out any inspection or tests and the Engineer or his representative shall be entitled to witness such tests and inspections.

Six copies of all test certificates and performance curves shall be submitted as soon as possible after the completion of such tests, to the Engineer for his approval.

Plant or equipment which is shipped before the relevant test certificate has been approved by the Engineer shall be shipped at the Contractor's own risk and should the test certificate not be approved new tests may be ordered by the Engineer at the Contractor's expense.

The foregoing provisions relate to tests at manufacturer's works and as appropriate to those carried out at site.

1.08.2 <u>Material Tests</u>

All material for plant and equipment to be installed under this works shall be tested, unless otherwise directed, in accordance with the relevant KS or B.S Specification concerned.

For materials where no KS or B.S. Specification exists, tests are to be made in accordance with the best modern commercial methods to the approval of the Engineer, having regard to the particular type of the materials concerned.

Specimens and performance tests and analyses to demonstrate conformance of the various materials with the applicable standards.

If stock material, which has not been specially manufactured for the plant and equipment specified is used, then satisfactory evidence to the Engineer that such materials conform to the requirements stated herein in which case tests of material may be partially or completely waived.

Certified mill test reports of plates, piping and other materials shall be deemed acceptable.

1.08.3 Manufactured Plant and Equipment – Work Tests

The rights of the Engineer relating to the inspection, examination and testing of plant and equipment during manufacture shall be applicable to the Insurance Companies or Inspection Authorities so nominated by the Engineer.

A two weeks' notice shall be given to the Engineer of the manufacturer's intention to carry out such tests and inspections.

The Engineer or his representative shall be entitled to witness such tests and inspections. The cost of such tests and inspections shall be borne by the Manufacturer.

Six copies of all test and inspection certificates and performance graphs shall be submitted to the Engineer for his approval as soon as possible after the completion of such tests and inspections. Plant and equipment which is shipped before the relevant test certificate has been approved by the Engineer shall be shipped at the Manufacturer's own risk and should the test and inspection certificates not be approved, new tests may be ordered by the Engineer at the manufacturer's expense.

1.08.4 Pressure Testing

All pipework installations shall be pressure tested in accordance with the requirements of the various sections of this Specification. The installations may be tested in sections to suit the progress of the works but all tests must be carried out before the work is buried or concealed behind building finishes. All tests must be witnessed by the Engineer or his representative and a 48 hours notice to carry out such tests shall be given to Engineer.

Any pipework that is buried or concealed before witnessed pressure tests have been carried out shall be exposed and the specified tests shall then be applied.

A certificate shall be prepared for signature by the Engineer and shall keep a progressive and up-to-date record of the section of the work that has been tested.

1.09 Colour Coding

Unless stated otherwise, all pipework shall be colour coded in accordance with the latest edition of KSISO10526:1999 or B.S 1710 and to the approval of the Engineer.

1.10 Welding galvanized pipes

1.10.1 Preparation

Joints to be made by welding shall be accurately cut to size with edges sheared, flame cut or machined to suit the required type of joint. The prepared surface shall be free from all visible defects such as lamination, surface imperfection due to shearing or flame cutting operation, etc., and shall be free from rust scale, grease and other foreign matter.

1.10.2 **Method**

All welding shall be carried out by the electric arc processing using covered electrodes in accordance with KS06-206 :1981 (Confirmed 1999) or B.S. 639 .

Gas welding may be employed in certain circumstances provided that prior approval is obtained from the Engineer.

1.10.3 Welding Code and Construction

All welded joints shall be carried out in accordance with the following Specifications:

Pipe Welding

All pipe welds shall be carried out in accordance with the requirements of B.S.806.

General Welding

All welding of mild steel components other than pipework shall comply with the general requirements of KS06-1017-2: 1995 or B.S. 1856.

1.11 Welding PP-R pipes by means of electric coupling.

1.11.1 Preparation

The surfaces of the pipes and fittings must be clean and without blemish. Ends must be clean cut at right angles.

1.11.2 Method

Pipes and fittings are inserted to the edge of the matrix and held steady without rotating. Once the heating has been completed the parts are extracted from the heating element and rapidly joined axially

1.11.3 Welding by means of coupling

As the electric coupling can slide along the pipes, it is possible to carry out repairs and welds in any part of an existing plant. The parts to be joined must be clean free of grease and perfectly aligned. A after inserting the parts to be welded in the coupling, the coupling has to be electrically connected to the welding machine

1.12.0 Welders' Qualifications

Any welder employed shall have passed the trade tests as laid down by the Government of Kenya.

The Engineer may require to see the appropriate certificate obtained by any welder and should it be proved that the welder does not have the necessary qualifications the Engineer may instruct to replace him with a qualified welder.

2.00 PART2: GENERAL SPECIFICATIONS FOR PLUMBING AND DRAINAGE

2.01 Introduction

This section covers the general requirements for plant, equipment and materials forming for the plumbing and drainage installations.

2.20 MATERIALS AND STANDARDS

2.2.1 Pipework and Fittings

Pipework materials are to be used shall be as follows:

a) Galvanized Steel Pipework

Galvanized steel pipe work up to 65mm nominal bore shall be manufactured in accordance with KS06.366:1982 or B.S. 1387 Medium Grade, with tapered pipe threads in accordance with B.S. 21. All fittings shall be malleable iron and manufactured in accordance with KS06-885:1995 or B.S. 143.

Pipe joints shall be screwed and socketed and sufficient coupling unions shall be allowed so that fittings can be disconnected without cutting the pipe. Running nipples and long screws shall not be permitted unless exceptionally approved by the Engineer.

Galvanized steel pipe work, 80mm nominal bore up to 150mm nominal bore shall be manufactured to comply in all respects with the specification for 65mm pipe, except that screwed and bolted flanges shall replace unions and couplings for the jointing of pipes to valves and other items of plant. All flanges shall comply with the requirements of B.S. 10 to the relevant classifications contained hereinafter under Section 'C' of the Specification.

Galvanizing shall be carried out in accordance with the requirements of B.S. 1387 and B.S. 143 respectively.

Polypropylene Pipes -Random (PP-R) Type 3

PP-R type3 pipe work shall be manufactured in accordance with B.S. 7291part 2001. Dimesnsions and quality of PP-R Pipes shall be in accordance with DIN 8077 and pipelines in plastics materials joints, Components parts, Installation to be in accordance DIN 16928. joints And fittings to be in accordance DIN16962.

Copper Tubing

All copper tubing shall be as manufactured in accordance with B.S. 2871 from C.160 'Phosphorous De-oxidized Non-Arsenical Copper' in accordance with B.S. 1172.

Pipe joints shall be made with soldered capillary fittings and connections to equipment shall be with compression fittings as manufactured in accordance with B.S. 864.

Short copper connection tubes between galvanized pipe work and sanitary fitments shall not be used because of the risk of galvanic action.

If, as may occur in certain circumstances, it is not possible to make the connection in any way than the use of copper tubing, then a brass straight connector shall be positioned between the galvanized pipe and the copper tube in order to prevent direct contact.

d) Poly-vinyl Chloride (P.V.C). Pressure Pipes and Fittings

All P.V.C. pressure pipes and fittings shall be as manufactured in accordance with KS06-478-2:1993 (B.S. 3505: 1968).

Jointing

The method of jointing to be employed shall be that of solvent welding, using the pipe and manufacturer's approved cement. Seal ring joint shall be introduced where it is necessary to accommodate thermal expansion.

Testing

Pipelines shall be tested in sections under an internal water pressure normally one and a half times the maximum allowable working pressure of the class of pipe used. Testing shall be carried out as soon as practical after laying and when the pipeline is adequately anchored. Precautions shall be taken to eliminate all air from the test section and to fill the pipe slowly to avoid risk of damage due to surge.

e) A.B.S. Waste System

Where indicated on the Designs and Schedules, the contractor shall supply and fix A.B.S. waste pipes and fittings.

The pipes, traps and fittings shall be in accordance with the relevant British Standards, including B.S. 3943 or KS06-7831-1:1990, and fixed generally in accordance with manufacturer's instructions and B.S. 5572: 1978.

Jointing of pipes shall be carried out by means of solvent welding, the manufacturer's instructions according to B.S. 5572: 1978.

Standard brackets, as supplied for use with this system, shall be used wherever possible.

Where the building structure renders this impracticable the contractor shall provide purpose made supports, centers of which shall not exceed one meter.

Expansion joints shall be provided as indicated. Supporting brackets and pipe clips shall be fixed on each side of these joints.

f) Poly-vinvl Chloride (P.V.C) Pipes and fittings

The contractor shall supply and fix PVC soil pipes and fittings as indicated on the Designs and Schedules.

Pipes and fittings shall be in accordance with relevant British Standards, including B.S. 4514 and fixed to the manufacturer's instructions and B.S. 5572.

The soil system shall incorporate synthetic rubber gaskets as provided by the manufacturer whose fixing instructions shall be strictly adhere to.

Connections to WC pans shall be effected by the use of a WC connector, gasket and cover, fixed to suit pan outlet.

Suitable supporting brackets and pipe clips shall be provided at maximum of one meter centers.

The contractor shall be responsible for the joint into the Gully Trap on Drain as indicated on the Drawings.

2.2.2 <u>Valves</u>

a) Draw-off Taps and Stop Valves (Up to 50mm Nominal Bore)

Draw-off taps and valves up to 50mm nominal bore, unless otherwise stated or specified for attachment or connection to sanitary fitment shall be manufactured in accordance with the requirements of B.S.1010.

b) Gate Valves

All gate valves 80mm nominal bore and above, other than those required for fitting to buried water mains shall be of cast iron construction, in accordance with the requirements of B.S. 3464. All gate valves required for fitting to buried water mains shall be of cast iron construction in accordance with the requirements of B.S.1218.

All gate valves up to and including 65mm nominal bore shall be of bronze construction in accordance with the requirements of B.S. 1952.

The pressure classification of all valves shall depend upon the pressure conditions pertaining to the site of works.

c) Globe Valves

All globe valves up to and including 65mm nominal bore shall be of bronze construction in accordance with the requirements of B.S.3061 or KS06-885:1995.

The pressure classification of all globe valves shall depend upon the pressure conditions pertaining to the site of works.

2.2.3 Waste Fitment Traps

a) Standard and Deep Seal P & S Traps

Where standard or deep seal traps are specified they shall be manufactured in suitable non-ferrous materials in accordance with the full requirements of B.S. 1184.

In certain circumstances, cast iron traps may be required for cast iron baths and in these instances bath traps shall be provided which are manufactured in accordance with the full requirements of B.S.1291.

b) <u>Anti-Syphon Traps</u>

Where anti-syphon traps are specified, these shall be similar or equal to the range of traps manufactured by Greenwood and Hughes Limited, Deacon Works Littles Hampton, Sussex, England.or equal and approved.

The tradename for traps manufactured by this company is 'Grevak'.

2.2.4 Pipe Supports

a) <u>Introduction</u>

This deals with pipe supports securing pipes to the structure of buildings for above ground application.

The variety and type of support shall be kept to a minimum and their design shall be such as to facilitate quick and secure fixings to metal, concrete, masonry or wood.

Consideration shall be given, when designing supports, to the maintenance of desired pipe falls and the restraining of pipe movements to a longitudinal axial direction only.

The contractor shall supply and install all steelwork forming part of the pipe support assemblies and shall be responsible for making good damage to builders work associated with the pipe support installation.

The contractor shall submit all his proposals for pipe supports to the Engineer for approval before any erection works commence.

b) <u>Steel and Copper Pipes and Tubes</u>

Pipe runs shall be secured by clips connected to pipe angers, wall brackets, or trapeze type supports. 'U' bolts shall not be used as a substitute for pipe clips without the prior approval of the Engineer.

10

An approximate guide to the maximum permissible supports spacing in meters for steel and copper pipe and tube is given in the following table for horizontal runs.

Size Nominal Bores	to B.S. 659	Copper Tube Steel Tube to B.S. 1387
15mm	1.25m	2.0m
20mm	2.0m	2.5m
25mm	2.0m	2.5m
32mm	2.5m	3.0m
40mm	2.5m	3.0m
50mm	2.5m	3.0m
65mm	3.0m	3.5m
80mm	3.0m	3.5m
100mm	3.0m	4.0m
125mm	3.0m	4.5m
150mm	3.5m	4.5m

The support spacing for vertical runs shall not exceed one and a half times the distances given for horizontal runs.

c) Expansion Joints and Anchors

Where practicable, cold pipework systems shall be arranged with sufficient bends and changes of direction to absorb pipe expansion providing that the pipe stresses are contained within the working limits prescribed in the relevant B.S. specification.

Where piping anchors are supplied, they shall be fixed to the main structure only. Details of all anchor design proposals shall be submitted to the Engineer for approval before erection commences.

The contractor when arranging his piping shall ensure that no expansion movements are transmitted directly to connections and flanges on pumps or other items of plant.

The contractor shall supply flexible joints to prevent vibrations and other Movements being transmitted from pumps to piping systems or vice versa.

2.2.5 Sanitary Appliances

All sanitary appliances supplied and installed as part of the works shall comply with the general requirements of B.S of Practice 305 and the particular requirements of the latest B.S. Specifications.

2.2.6 Pipe Sleeves

Main runs of pipework are to be fitted with sleeves where they pass through walls and floors. Generally the sleeves shall be of P.V.C. except where they pass through the structure, where they shall be mild steel. The sleeves shall have 6mm – 12mm clearance all around the pipe or for insulated pipework all around the installation.

The sleeve will then be packed with slag wool or similar.

2.3 <u>INSTALLATION</u>

2.3.1 <u>Introduction</u>

Installation of all pipework, valves, fittings and equipment shall be carried out under adequate supervision from skil staff to the relevant codes and standards as specified herein. The contractor shall be responsible to for ensuring that builders work associated with his piping installation is carried out in a satisfactory manner to the approval of the Eng

2.3.2 **Above Ground Installation**

a) Water Services

Before any joint is made, the pipes shall be hung in their supports and adjusted to ensure that the joiningfaces are parallel and any falls which shall be required are achieved without springing the pipe.

Where falls are not shown or stated elsewhere in the Specification, pipework shall be installed parallel to thelines of the buildings and as close to the walls, ceilings, columns, etc., as is practicable.

All water systems shall be provided with sufficient drain points and automatic air vents to enable them to function correctly.

Valves and other user equipment shall be installed with adequate access for operation and maintenance. Where valves and other operational equipment are unavoidably installed beyond normal reach or in such position as to be difficult to reach from a small step ladder, extension spindles with floor or wall pedestals shall be provided.

Screwed piping shall be installed with sufficient number of unions to facilitate easy removal of valves and fittings, and to enable alterations of pipework to be carried out without the need to cut the pipe.

Full allowances shall be made for the expansion and contraction of pipework, precautions being taken toensure that any force produced by the pipe movements are not transmitted to valves, equipment or plant.

All screwed joints to piping and fittings shall be made with P.T.F.E. tape.

The test pressure shall be maintained by the pump for about one hour and if there is any leakage, it shall be measured by the quantity of water pumped into the main in that time. A general leakage of 4.5 litres per 25mm of diameter, per 1.6 kilometers per 24 hours per 30 meters head, may be considered reasonablebut any visible individual leak shall be repaired.

b) <u>Sanitary Services</u>

Soil, waste and vent pipe system shall be installed in accordance with the best standard of modernpractice as described in B.S. 5572 to the approval of the Engineer.

The contractor shall be responsible for ensuring that all ground waste fittings are discharged to a gullytrap before passing to the sewer via a manhole.

All necessary rodding and inspection facilities within the draining system in positions where easyaccessibility is available.

Where a branch requires rodding facilities in a position to which normal access is unobtainable,

then thatbranch shall be extended so as to provide a suitable purpose made rodding eye in the nearest adjacent wall or floor to which easy access is available.					

The vent stacks shall terminate above roof level and where stack passes through roof, a weather skirt shall be provided. The contractor shall be responsible for sealing the roof after installation of the stacks.

The open end of each stack shall be fitted with a plastic coated or galvanised steel wire guard. Access for rodding and testing shall be provided at the foot of each stack.

c) <u>Sanitary Appliances</u>

All sanitary appliances associated with the works shall be installed in accordance with the best standard of modern practice as described in C.P. 305 to the approval of the Engineer.

2.4 0 TESTING AND INSPECTION

2.4.1 Site Tests – Pipework Systems

a) Above Ground Internal Water Services Installation

All water service pipe system installed above ground shall be tested hydraulically for a period of one hour to not less than one and half times to design working pressure.

If preferred, testing the pipelines in sections may be done. Any such section found to be satisfactory need not be the subject of a further test when system has been completed, unless specifically requested by the Engineer.

13

During the test, each branch and joint shall be examined carefully for leaks and any defects revealed shall be made good by the Sub-contractor and the section re-tested.

All necessary precautions to be taken to prevent damage occurring to special valves and fittings during the tests. Any item damaged shall be repaired or replaced at the Sub-contractor's expenses.

b) Above Ground Soil Waste and Ventilation System

All soil, waste and ventilating pipe system forming part of the above ground installation, shall be given appropriate test procedures as described in B.S. 5572, 1972.or KS02-254:1986

Smoke tests on above ground soil, waste and ventilating pipe system shall not be permitted.

Pressure tests shall be carried out before any work which is to be concealed is finally enclosed.

In all respects, tests shall comply with the requirements of B.S. 5572.

2.4.2 <u>Site Test – Performance</u>

Following satisfactory pressure test on the pipework system operational tests shall be carried out in accordance with the relevant B. S. Code of practice on the systems as a whole to establish that special valves, gauges, control, fittings, equipment and plant are functioning correctly to the satisfaction of the Engineer.

All hot water pipework shall be installed with pre-formed fibre glass lagging to a thickness of 25mm where the pipe runs above a false ceiling or in areas where the ambient temperature is higher than normal with the result that pipe "sweating", due to condensation will cause nuisance.

All lagged pipes which run in a visible position after erection shall be given a canvas cover and prepared for painting as follows:

- i) Apply a coating of suitable filler until the canvas weave disappears and allow to dry.
- ii) Apply two coats of an approved paint and finish in suitable gloss enamel to colors
- iii) Approved by the Engineer.

All lagging for cold and hot water pipes erected in crawlways, ducts and above false ceiling which after erection are not visible from the corridors of rooms, shall be covered with a reinforced aluminium foil finish banded in colours to be approved by the Engineer.

In all respects, unless otherwise stated, the hot and cold water installation shall be carried out in accordance with the best standard of modern practice and described in C.P.342 and C.P.310 respectively to the approval of the Engineer.

The test pressure shall be applied by means of a manually operated test pump or, in the case of long main or mains of large diameter, by a power driven test pump which shall not be left unattended. In either case precautions shall be taken to ensure that the required pressure is not exceeded.

Pressure gauges should be recalibrated before the tests.

The contractor shall be deemed to have included in his price for all test pumps, and other equipment required under this specification.

The test pressure shall be one and a half times the maximum working pressure except where a pipe is manufactured from a material for which the relevant B.S. specification designates a maximum test pressure.

2.5 <u>STERILISATION OF COLD WATER SYSTEM</u>

All water distribution system shall be thoroughly sterilized and flushed out after the completion of all tests and before being fully commissioned for handover.

The sterilisation procedures shall be carried out in accordance with the requirements of B.S. Code of Practice 301, Clause 409 and to the approval of the Engineer.